













www.rba.com.au

index

Product Description	Page
Accessories	26-33
Anti-vandal	18
Aqua Butzke	19
Baby Change	12
Basins	22-23
Bins	2-4
Bobrick	1-13, 26
Broom Holders	10
Bubblers	24-25
Chillers	24-25
Classic Series	26
Clothes Hooks	10
Contura™	1
Correctional Equipment	18
Disabled Accessories	13-15, 17
Dispensers, Soap	8-9
Dispensers, Paper	2-4
Drinking Fountains	25
Dryers	5
Flush Valves	19









Product Description	Page
Garbage Bins	2-4
Grab Bars	13-15
Hand Dryers	5
Handbasins	22-23
Handicapped Accessories	13-15, 17
Hooks	10
Mains Pressure Flushing	19
Mirrors	11
Mirrors [Stainless Steel]	11
Mop Holders	10
Nappy Change	12
Pans	16-17
Paper Towel Dispensers	2-4
Prison Equipment	18
Rubbish Bins	2-4
Security Equipment	18
Sensors [Dryers]	5
Sensors [Taps]	21
Sensors [Urinals]	18-19
Shelves	11









Product Description	Page
Showers	20
Signs - Tactile	13, 17
Sinks	22-23
Soap Dispensers/Dish	nes 8-9
Stainless Steel Shelves	11
Taps	20-21
Tilt Mirror	11, 13
Toilet Brush Holder	28-29, 31-33
Toilet Paper Holders	6-7
Toilets	16-17
Troughs	16-17
Urinal Flushing	19
Urinals	16
Vandal Resistance	16, 18
Washbasins	22-23
Washfountains	25
Waste Receptacles	2-4
Water Coolers	24-25
Water Saving Flush	19
WCs	16-17





contura™



B4262 Contura™ Surface-mounted Paper Towel Dispenser

Satin Finish Stainless Steel, Patented 275mm [W] x 335mm [H]



B4369 Contura™ Recessed Paper Towel and Waste

Satin Finish Stainless Steel, Patented 325mm [W] x 710mm [H] Waste Capacity: 11L

B43699 Contura™ Surface Mounted Paper Towel and Waste

As B4369, but surface mounted, Patented Waste Capacity: 11L



B4112 Contura™ Surface-mounted Soap Dispenser

Satin Finish Stainless Steel, Patented 180mm [W] x 155mm [H], 1.2L capacity

B4063 Contura™ Recessed Soap Dispenser

As B4112, but recessed, Patented



B43644 Contura™ Recessed Waste Receptacle

Satin Finish Stainless Steel, Patented 440mm [W] x 655mm [H] Waste Capacity: 48L



B43944 Contura™ Recessed Paper Towel and Waste

Satin Finish Stainless Steel, Patented 445mm [W] x 1430mm [H] Waste Capacity: 60L

B43949 Contura™ Surface Mounted Paper Towel and Waste

As B43944, but surface mounted, Patented Waste Capacity: 60L



B822 Contura™ Basin Mounted Liquid Soap Dispenser

Bright Polished Finish, Patented 100mm Spout, 1L capacity

B8226 Contura™ Basin Mounted Liquid Soap Dispenser

As B822, but 150mm Spout, Patented



DESIGNERS NOTE:

All Contura[™] products carry a 3 Year Warranty.

B277 Contura™ Surface-mounted Waste Receptacle

Satin Finish Stainless Steel, Patented 385mm [W] x 585mm [H] Waste Capacity: 48L



B270 Contura™ Surface-mounted Sanitary Napkin Disposal

Satin Finish Stainless Steel, Patented 190mm [W] x 255mm [H]



B4288 Contura™ Surface-mounted Toilet Paper Holder

Satin Finish Stainless Steel, Patented 155mm [W] x 280mm [H]

B4388 Contura™ Recessed Toilet Paper Holder

As B4288, but recessed, Patented

paper towel & waste



B4369 Contura™ Recessed Paper Towel and Waste

Satin Finish Stainless Steel, Patented 325mm [W] x 710mm [H] Waste Capacity: 11L

B43699 Contura™ Surface Mounted Paper Towel and Waste

As B4369, but surface mounted, Patented Waste Capacity: 11L



B43944 Contura™ Recessed Paper Towel and Waste

Satin Finish Stainless Steel, Patented 445mm [W] x 1430mm [H] Waste Capacity: 60L

B43949 Contura™ Surface Mounted Paper Towel and Waste

As B43944, but surface mounted, Patented Waste Capacity: 60L



B3803 Recessed Paper Towel and Waste

Satin Finish Stainless Steel 330mm [W] x 1400mm [H] x 140mm [D] Waste Capacity: 24L

B38034 Recessed Paper Towel and Waste

Similar to B3803, but 90mm [D]



B38039 Surface-mounted Paper Towel and Waste

330mm [W] x 1400mm [H] x 167mm [D] Waste Capacity: 24L

B380349 Surface-mounted Paper Towel and Waste

330mm [W] x 1400mm [H] x 117mm [D] Waste Capacity: 14L



B815969 Recessed 3-in-1 (Paper Towel, Waste & Dryer)

Satin Finish Stainless Steel 330mm [W] x 1830mm [H] Waste Capacity: 24L

B8159699 Surface-mounted 3-in-1 (Paper Towel, Waste & Dryer)

As B815969, but surface mounted Waste Capacity: 24L



B38033 Recessed 3-in-1 (Paper Towel, Waste & Dryer)

Satin Finish Stainless Steel 385mm [W] x 1415mm [H] Waste Capacity: 12.5L

B380339 Surface-mounted 3-in-1 (Paper Towel, Waste & Dryer)

As B38033, but surface-mounted Waste Capacity: 12.5L

Ph: 1300 788 778

Fax: 1300 788 878

RBA GROUP

www.rba.com.au

paper towel & waste



B39003 Recessed Paper Towel and Waste

Satin Finish Stainless Steel 445mm [W] x 1430mm [H] Waste Capacity: 45L

B390039 Surface-mounted Paper Towel and Waste

Satin Finish Stainless Steel, Patented 325mm [W] x 710mm [H] Waste Capacity: 45L



B36903 Recessed Paper Towel and Waste

Satin Finish Stainless Steel 330mm [W] x 790mm [H] Waste Capacity: 6L

B369039 Surface-mounted Paper Towel and Waste

As B36903, but surface-mounted Waste Capacity: 6L



B3699 Surface-mounted Paper Towel and Waste

Satin Finish Stainless Steel 360mm [W] x 720mm [H] Waste Capacity: 8L

B369 Recessed Paper Towel and Waste

As B3699, but recessed



B3944 Recessed Paper Towel and Waste

Satin Finish Stainless Steel 435mm [W] x 1420mm [H] Waste Capacity: 45L

B3949 Surface-mounted Paper Towel and Waste

As B3944, but surface-mounted



B526 Countertop Paper Towel Dispenser

Satin Finish Stainless Steel. Towels load into top of dispenser. Faceplate 325mm [W] x 150mm [H]. Allow 430mm [D] clearance behind/below mounting surface



B2621 Surface-mounted Paper Towel Dispenser

Satin Finish Stainless Steel 180mm [H] x 275mm [W]



B527 Countertop Waste-disposal Door

Satin Finish Stainless Steel. Door is self-closing. 325mm [W] x 150mm front to back depth; 115mm min. clearance below mounting surface is required.



B529 Waste Chute

Satin Finish Stainless Steel 140mm [Dia]

paper towel & waste



Contura™ Recessed Paper **Towel Dispenser**

Satin Finish Stainless Steel, Patented 325mm [W] x 710mm [H]



Contura™ Recessed Waste Receptacle

Satin Finish Stainless Steel, Patented 440mm [W] x 705mm [H] Waste Capacity: 48L



OE3 Series Stainless Steel Pedal Bins

OE303 - Waste Capacity: 3L OE307 - Waste Capacity: 7L OE312 - Waste Capacity: 12L OE328 - Waste Capacity: 28L OE340 - Waste Capacity: 40L



B279 Surface-mounted Waste Receptacle

Satin Finish Stainless Steel 355mm [W] x 455mm [H], Waste Capacity: 24L



B4262 Contura™ Surface-mounted **Paper Towel Dispenser**

Satin Finish Stainless Steel, Patented 275mm [W] x 335mm [H]



Concealed In-wall Paper Towel Dispenser

Satin Finish Stainless Steel



B2400 Large Capcity Stainless Steel Bin

815mm H x 465mm Dia. Waste Capacity: 125L



Contura™ Surface-mounted **Waste Receptacle**

Satin Finish Stainless Steel, Patented 385mm [W] x 585mm [H], Waste Capacity: 48L



B262 Surface-mounted Paper **Towel Dispenser**

Satin Finish Stainless Steel, with Tumbler Lock 355mm [H] x 275mm [W]



B2250 Free Standing Bin with Lid Satin Stainless Steel, Waste Capacity: 49L

B2260 Free Standing Bin without Lid Waste Capacity: 49L

B2270 Free Standing Bin with Lid Waste Capacity: 79L

B2280 Free Standing Bin without Lid Waste Capacity: 79L



B275 Surface-mounted Waste Receptacle

> Satin Finish Stainless Steel 420mm [W] x 585mm [H], Waste Capacity: 75L

Ph: 1300 788 778

Fax: 1300 788 878

RBA GROUP

www.rba.com.au



B705E Hand Dryer

One-piece white-molded plastic cover. 12 month warranty



Elan™ Hand Dryer

Contemporary styling; Satin Finish type-304 Stainless Steel, 5 year warranty



B700 AirCraft® Hand Dryer

Cast-iron with vitreous enamel finish 10 year warranty



B709 AirPro™ Hand Dryer

Contemporary styling; durable cast aluminium white painted cover 5 year warranty



Recessed AirCraft® Hand Dryer



Cast-iron with vitreous enamel finish, 10 year warranty



B740 Eclipse™ Hand Dryer

Contemporary styling; durable, drawn steel white vitreous enamel cover, 10 year warranty



B748 Eclipse™ Hand Dryer



Contemporary styling, durable, drawn steel bright polished chrome plated cover, 10 year warranty



B815969 Recessed 3-in-1 (Paper Towel, Waste & Dryer)

Satin Finish Stainless Steel 330mm [W] x 1830mm [H] Waste Capacity: 24L



B8159699 Surface-mounted 3-in-1 (Paper Towel, Waste & Dryer)

As B815969, but surface mounted Waste Capacity: 24L



B319327 Recessed 2-in-1 (Dryer & Waste Receptacle)

Satin Finish Stainless Steel 335mm [W] x 1415mm [H] Waste Capacity: 24L

B3193279 Surface-mounted 2-in-1 (Dryer & Waste Receptacle)

As B319327, but surface mounted



DESIGNERS NOTE:

All RBA Dryers are hands-free for improved hygiene.



B38033 Recessed 3-in-1 (Paper Towel, Waste & Dryer)

Satin Finish Stainless Steel 385mm [W] x 1415mm [H] Waste Capacity: 12L

B380339

Surface-mounted 3-in-1 (Paper Towel, Waste & Dryer)

As B38033, but surface-mounted

Ph: 1300 788 778

Fax: 1300 788 878

RBA GROUP

www.rba.com.au

toilet paper holders




B4288

Contura™ Surface-mounted **Toilet Roll Holder**

Satin Finish Stainless Steel, Patented 155mm [W] x 280mm [H]

Contura™ Recessed Toilet Roll Holder

As B4288, but recessed, Patented



B669 Recessed Toilet Roll Holder, with Hood

> Single Roll, Bright Polished Finish 155mm [W] x 155mm [H]

B6697 Recessed Toilet Roll Holder, with Hood

As B669, but Satin Finish



B6999 Surface-mounted Toilet **Roll Holder with Hoods**

> Double Roll, Bright Polished Stainless Steel 315mm [W] x 155mm [H]

B69997

Surface-mounted Toilet Roll Holder with Hoods

As B6999, but Satin Finish



B2890 Single Jumbo-Roll Toilet **Tissue Dispenser**

> Satin Finish Stainless Steel, lockable 270mm [Dia]



B2888 **Surface-mounted Toilet** Roll Holder

> Satin Finish Stainless Steel 155mm [W] x 280mm [H]

B3888

Recessed Toilet Roll Holder

As B2888, but recessed



B6699 Surface-mounted Toilet Roll Holder, with Hood

> Single Roll, Bright Polished Finish 155mm [W] x 155mm [H]

B66997 **Surface-mounted Toilet Roll** Holder, with Hood

As B6699, but Satin Finish



B685 Toilet Roll Holder, Single

Bright Polished Stainless Steel 185mm [W] x 50mm [H]

B6857 Toilet Roll Holder, Single

As B685, but Satin Finish



Recessed Toilet Roll Holder,

Recessed Toilet Roll Holder,

Recessed Toilet Roll Holder

Double Roll, Bright Polished Finish

Recessed Toilet Roll Holder

315mm [W] x 155mm [H]

As B699, but Satin Finish

Single Roll

Single Roll

B6677

B699

Bright Polished Finish

155mm [W] x 155mm [H]

As B667, but Satin Finish

with Hoods

with Hoods

DESIGNERS NOTE: To specify theft-resistant spindles, use suffix .60, eg. B667.60

B686 Toilet Roll Holder, Double

Bright Polished Stainless Steel 320mm [W] x 50mm [H]

B6867 Toilet Roll Holder, Double

As B686, but Satin Finish



B2730 Toilet Paper Holder, Single

Heavy-duty cast Aluminium with Satin Finish 165mm [W]

Toilet Paper Holder, Single

As B2730, but with controlled delivery



Toilet Paper Holder, Double

Heavy-duty cast Aluminium with Satin Finish 320mm [W]

B274 Toilet Paper Holder, Double

As B2740, but with controlled delivery

Ph: 1300 788 778

Fax: 1300 788 878

RBA GROUP

www.rba.com.au

toilet paper holders



B818935 Triple Toilet Roll Holder

Satin Finish Stainless Steel with Tumbler Lock 120mm [W] x 375mm [H]



B27460 Toilet Paper Holder, Double, with Tumbler Lock

> Heavy-duty cast Aluminium with Satin Finish 360mm [W], Patented

B2746 Toilet Paper Holder, Double, with Tumbler Lock

> As B27460, but with controlled delivery



OLT33-013 'Lingotto' Toilet Roll Holder

Bright Polished

OLT33-009 'Lingotto' Toilet Roll Holder

Satin Finish



OTG33-013 'Single' Toilet Roll Holder **Bright Polished**

OTG33-009 'Single' Toilet Roll Holder Satin Finish



OMS33-013 'Musa' Toilet Roll Holder **Bright Polished**

OMS33-009 'Musa' Toilet Roll Holder Satin Finish



B2721 Surface-mounted Interleaved **Toilet Tissue Dispenser**

> Satin Finish Stainless Steel 130mm [W] x 230mm [H] x 110mm [D]



A1113-KL **Heavy Duty Vandal Resistant Double Toilet** Roll Holder

> Satin Finished Stainless Steel 255mm [W]

Heavy Duty Vandal A1113-PL **Resistant Double Toilet Roll Holder**

As above, but with padlock



OKB33-013 'Kubo' Toilet Roll Holder **Bright Polished**

OKB33-009 'Kubo' Toilet Roll Holder

Satin Finish



OCR33-009 'Corner' Toilet Roll Holder Satin Finish



OGT33-033 Toilet Roll Holder

Bright Polished Stainless Steel 100mm [D] x 170mm [W]

OGT33-039 **Toilet Roll Holder**

As OGT33-033, but Satin Finish



A1840 Recessed Security Toilet Roll Holder, Rear Fixed

> Vandal and Suicide Resistant 178mm [Sq]

A1840-FA **Recessed Security Toilet Roll** Holder, Front Fixed

As A1840, but Front Fixed



OTD33-013 'Tendo' Toilet Roll Holder

Bright Polished

OTD33-009 'Tendo' Toilet Roll Holder

Satin Finish



OCR33-013 'Corner' Toilet Roll Holder

Bright Polished



OK33-033 Toilet Roll Holder

Bright Polished Stainless Steel 160mm [W] x 90mm [D]

OK33-039 **Toilet Roll Holder**

As OK33-033, but Satin Finish

Ph: 1300 788 778

Fax: 1300 788 878

RBA GROUP

www.rba.com.au

soap dispensers





B4112 Contura™ Surface-mounted Soap Dispenser

Satin Finish Stainless Steel, Patented 180mm [W] x 155mm [H], 1.2L capacity



Contura™ Surface-mounted Soap Dispenser

As B4112, but bright polished



Contura™ Surface-mounted Soap Dispenser

As B4112, but in #316 Stainless Steel



B8601 Panel-mounted Liquid Soap Dispenser

Bright Polished Finish 85mm Spout, 1L capacity



B4063 Contura™ Recessed Soap Dispenser

As B4112, but recessed, Patented



Contura™ Basin Mounted Liquid Soap Dispenser

Bright Polished Finish, Patented 100mm Spout, 1L capacity

B8226 Contura™ Basin Mounted

Liquid Soap Dispenser As B822, but 150mm Spout, Patented

B822-111 25mm Spacer Kit

To suit models B822, B8226, B922 & B9226. Increases height for higher-rimmed basins.





Contura™ Basin Mounted Liquid Soap Dispenser with Under **Counter Reservoir System**

Bright Polished Finish, Patented 100mm Spout, 3.3L average capacity







B2111 Surface-mounted Soap Dispenser

Satin Finish Stainless Steel, Patented 120mm [W] x 205mm [H], 1.2L capacity



Recessed Soap Dispenser

Satin Finish Stainless Steel, with

Tumbler Lock, 1.3L capacity

240mm [W] x 140mm [H]

B2112 Surface-mounted Soap Dispenser

Satin Finish Stainless Steel, Patented 205mm [W] x 120mm [H], 1.2L capacity



Panel Mounted Gravity Soap System

Ph: 1300 788 778

Fax: 1300 788 878

RBA GROUP

www.rba.com.au

soap dispensers



A1832 Recessed Security Soap Dish, Rear Fixed

Satin Finish Stainless Steel 178mm [W] x 127mm [H]

A1832-FA Recessed Security Soap Dish, Front Fixed

As above, but front fixed



B40 Surface Mounted Soap Dispenser

Black and Grey ABS Plastic 145mm [W] x 160mm [H]



B2014 Soapershelf[®]

Soap Dispenser and Shelf Satin Finish Stainless Steel 440mm [W] Protrudes 125mm from wall



B680 Soap Dish

Bright Polished Stainless Steel 110mm [W] x 50mm [H]

B6807 Soap Dish

As B680, but Satin Finish



A1836 Surface-mounted Security Soap Dish, Front Fixed

127mm [W] x 45mm [H]



OK111-033 Soap Dish, Stainless Steel

Bright Polished 80mm [W] x 120mm [D]

OK111-039 Soap Dish, Stainless Steel

Satin Finish 80mm [W] x 120mm [D]



OK455 Soap Dispenser

Wall Mounted, Stainless Steel 190mm [H] x 120mm [D] -033 for Bright Polish -039 for Satin Finish

Not recommended for commercial use



OTD456 'Tendo' Soap Dispenser

90mm [W] x 85mm [D] x 175mm [H] -009 for Satin Finish -013 for Bright Polish

Not recommended for commercial use



OH455 Soap Dispenser

Wall Mounted 170mm [D] x 100mm [H] -009 for Satin Finish -013 for Bright Polish

Not recommended for commercial use

Ph: 1300 788 778

Fax: 1300 788 878

RBA GROUP

www.rba.com.au

hooks



B232 Series

Hook Panel, **Stainless Steel**

Satin Finish. Available in panels of 3, 4, 5 or 6 hooks.



B682 Double Hook, **Stainless Steel**

Bright Polished

B6827 Double Hook, **Stainless Steel**

Satin Finish



Hook, **Stainless Steel**

Bright Polished

B6707 Hook, **Stainless Steel**

Satin Finish



OTD Series

'Tendo' Hook

OTD51-013 - Bright Polished OTD51-009 - Satin Finish



B223 Mop Holder, Stainless Steel

Satin Finish. Available in panels of 3, 4 or 5 mop holders



B233 Hook, Stainless Steel

Satin Finish



B671 Hook, **Stainless Steel**

Bright Polished

B6717 Hook, **Stainless Steel** Satin Finish



OCR Series

'Corner' Hook

OCR51-013 - Bright Polished OCR51-009 - Satin Finish



Series]

B224 Utility Shelf, Stainless Steel

Satin Finish. Available in panels of 3, 4 or 6 mop holders



Hook and Bumper

Matte Cast Aluminium



OK51 Series

Hook, Stainless Steel

OK51-033 - Bright Polished OK51-039 - Satin Finish



OMS Series

'Musa' Hook

OMS52-013 - Bright Polished OMS52-009 - Satin Finish



A1830 Auto Release Hook, Front Fixed, **Stainless Steel**

Satin Finish, Vandal and Suicide Resistant 108mm [Sq]



B672 Double Hook,

Stainless Steel

Bright Polished

B6727 Double Hook, Stainless Steel

Satin Finish



OK53 Series

Hook, Stainless Steel

OK53-033 - Bright Polished OK53-039 - Satin Finish



OMS Series

'Musa' Hook

OMS51-013 - Bright Polished OMS51-009 - Satin Finish



B211 Heavy Duty Hook

Brass with Satin Nickel Finish. Withstands 136kg downward pull if installed correctly

B2116 Heavy Duty Hook

As B211, but concealed fixings



OGT51 Series

Hook, Stainless Steel

OK51-033 - Bright Polished OK51-039 - Satin Finish



OGT53 Series

Hook, Stainless Steel

OK51-033 - Bright Polished OK51-039 - Satin Finish



OSG Series

'Single' Hook

OSG51-013 - Bright Polished OSG51-009 - Satin Finish

mirrors & shelves



B290 **Series**

Mirror

Glass Mirror, Satin Finish Stainless Steel Frame (Type 304). Standard sizes available.

B290 2436

- 610mm [W] x 910mm [H]



Series

B165 Mirror (Budget Series)

Glass Mirror, Bright Polished Stainless Steel Frame (Type 400). Standard sizes available. B165 2436

- 610mm [W] x 910mm [H]



Series

Mirror with Shelf

Glass Mirror, Stainless Steel Frame and Shelf (Type 304). Standard sizes available.

B292 2436



Series

B166 Mirror with Shelf (Budget Series)

Glass Mirror, Stainless Steel Frame and Shelf. Standard sizes available.

B166 2436

- 610mm [W] x 910mm [H]



B812472 Tilt Mirror

Satin Finish Stainless Steel Frame, for Disabled use 406mm [W] x 960mm [H]

Series

Tilt Mirror

Standard sizes available



A1817 Stainless Steel Integral Framed Mirror, Front Fixed

286mm [W] x 438mm [H]



Series

B1556 Frameless Stainless **Steel Mirror**

Bright Polished Stainless Steel **B1556 1620** - 440mm [W] x 500mm [H] **B1556 1824** - 445mm [W] x 600mm [H]

B1556 1830 - 445mm [W] x 750mm [H] B1556 2436 - 600mm [W] x 900mm [H]

Custom sizes available



125mm [D] x Standard Lengths: 405mm, 455mm, 610mm, 915mm, 1220mm



B683x24 Shelf

Bright Polished Stainless Steel



A1821 Stainless Steel Shelf, Rear Fixed

Vandal and Suicide Resistant 406mm [W] x 63mm [H]

A1821-FA Stainless Steel Shelf, Front Fixed

As A1821, but Front Fixed



OK Series Shelf, Stainless Steel Frame

Bright Polished Stainless Steel **OK60-033** - 330mm [W] x 100mm [D] **OK61-033** - 630mm [W] x 100mm [D]

Satin Finish Stainless Steel

OK60-039 - 330mm [W] x 100mm [D] **OK61-039** - 630mm [W] x 100mm [D]



OGT Series Shelf, Stainless Steel Frame

Bright Polished Stainless Steel

OGT60-033 - 345mm [W] x 130mm [D] **OGT61-033** - 645mm [W] x 130mm [D]

Satin Finish Stainless Steel

OGT60-039 - 345mm [W] x 130mm [D] **OGT61-039** - 645mm [W] x 130mm [D]



OTD Series 'Tendo' Shelf

120mm [D] x 25mm [H] Bright Polished

OTD60-013 - 305mm [W] OTD61-013 - 600mm [W]

Satin Finish OTD60-009 - 305mm [W]

OTD61-009 - 600mm [W]



130mm [D] x 20mm [H] Bright Polished

OKB50-013 - 310mm [W] **OKB51-013** - 610mm [W]

Satin Finish

OKB50-009 - 310mm [W] **OKB51-009** - 610mm [W]

baby change







BKB110-SSRE

Recessed Baby Change Table



Stainless Steel Finish 940mm [W] x 585mm [H]



Wall-Mounted Baby Change Table



Stainless Steel Finish 890mm [W] x 510mm [H]



BKB102-00 Child Protection Seat **Wall-Mounted**

Polyethylene, Cream colour 305mm [W] x 485mm [H]



BKB101-00

Vertical Wall-Mounted Baby Change Table

Polyethylene, Cream colour 560mm [W] x 900mm [H]



Horizontal Wall-Mounted Baby Change Table

Polyethylene, Cream colour 890mm [W] x 510mm [H]

miscellaneous



B355 Tissue Dispenser

Recessed Satin Finish Stainless Steel 300mm [W] x 155mm [H]



B8397 Tissue Dispenser

Surface-mounted Satin Finish Stainless Steel 260mm [W] x 130mm [H]





B636 Retractable Clothesline

Surface-mounted Bright Polished Stainless Steel 2440mm Nylon Cord



SD001 Sharps Disposal Box

1.6mm Mild Steel, Powder coated yellow Includes plastic disposable sharps container

SD001-S Sharps Disposal Box

As SD001, but Type 304 Stainless Steel, Satin Finished

Ph: 1300 788 778

Fax: 1300 788 878

RBA GROUP

www.rba.com.au

Grab Bars Full our full range, please see pages 14 and 15



Tactile Signs

Full our full range, please see page 17



When installed correctly, items on this page meet the requirements of Australian Disabled Code AS1428.1, at time of printing, with the

exception of specifically marked products [denoted by*].

Solid Phenolic, Meets Disabled Code 960mm [W] x 390mm [D]

*B5191 Folding Shower Seat

As B817190, but 455mm [W] x 400mm [D]



Elan™ Hand Dryer



Contemporary styling; Satin Finish type-304 Stainless Steel, 5 year warranty



Wall Faced Stainless Steel 人 A8847-DIS WC Pan with Cistern

As A8847, but for Disabled use



A8851-DIS Wall Faced Stainless Steel WC Pan for Disabled Use

with P- or S-Trap Front or Rear Fixed Watermark Approval W291

To order seat, use: A82 (Black - no lid); or A85 (White - no lid)



B812472 Tilt Mirror

Satin Finish Stainless Steel Frame, for Disabled use 406mm [W] x 960mm [H]

*B293 Series Tilt Mirror

As B812472, but sizes as shown: 293 1630 - 410mm [W] x 760mm [H] 293 1830 - 460mm [W] x 760mm [H]



293 1836 - 460mm [W] x 910mm [H] 293 2436 - 610mm [W] x 910mm [H]



A8889-1

Meridian™ **Single-Station Basin**

Satin Finish Stainless Steel



Meridian™ **Single-Station Basin**

A8889-1 including trap cover

For Tapware options - see Taps page 21 For Multi-Station options - see Basins page 23



Contura™ Surface-mounted **齿**【B4112】 Soap Dispenser

Satin Finish Stainless Steel, Patented 180mm [W] x 155mm [H], 1.2L capacity



B4063 Contura™ Recessed Soap Dispenser

As B4112, but recessed, Patented

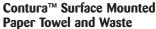


Ы B4369 Contura™ Recessed Paper

Towel and Waste

Satin Finish Stainless Steel, Patented 325mm [W] x 710mm [H]





As B4369, but surface mounted,

Ph: 1300 788 778

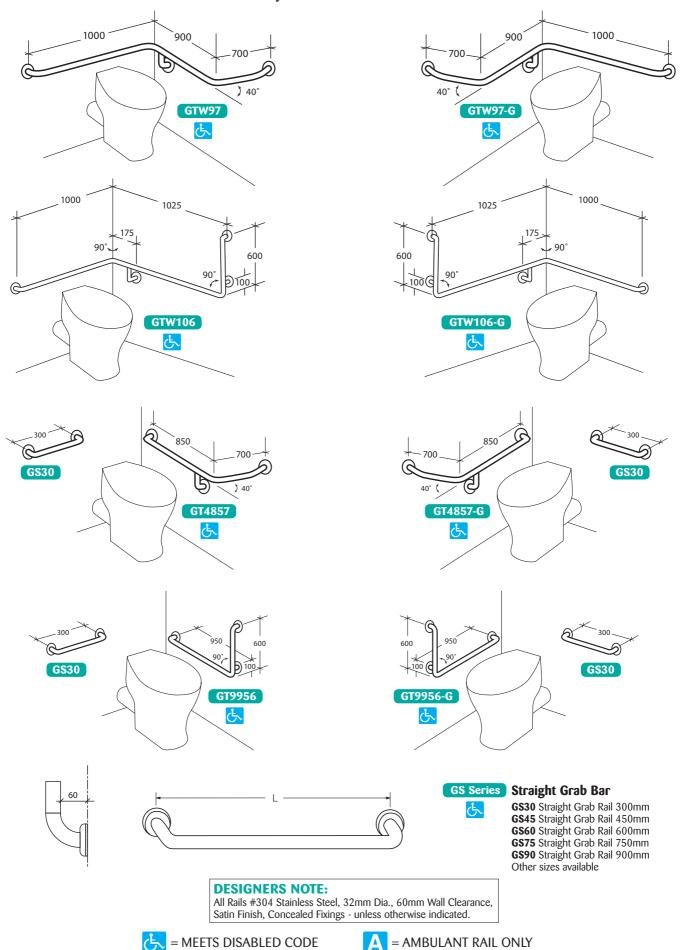
Fax: 1300 788 878

RBA GROUP

www.rba.com.au

toilet grab rails

Rails suit Disabled Code AS1428.1-2001 when installed correctly.



Ph: 1300 788 778

Fax: 1300 788 878

RBA GROUP

www.rba.com.au

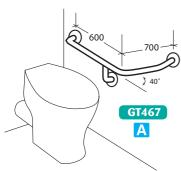
ambulant toilet grab rails

Ambulant use only.











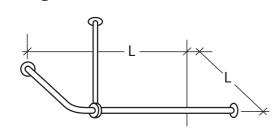


shower grab rails



Straight Grab Bar with adjustable Tapered style handset support ONLY

GSH90 Straight Grab Rail 900mm (Includes Bracket but not Handset)



GSC Series 90° Angled Shower Curtain Rail

25mm Dia., 1000mm Ceiling Support.

GSC10 1000mm Square GSC12 1200mm Square GSC15 1500mm Square

Note: For Shower Curtains & Hooks, use -B204.1 Shower Curtain Hook, Stainless Steel

B204.2 Heavy Duty Shower Curtain [1065mm W x 1830mm H]

B204.3 Heavy Duty Shower Curtain [1780mm W x 1830mm H]



Straight Shower Curtain Rail Standard sizes available

DESIGNERS NOTE:

All Rails #304 Stainless Steel, 32mm Dia., 60mm Wall Clearance, Satin Finish, Concealed Fixings - unless otherwise indicated.



大 = MEETS DISABLED CODE



= AMBULANT RAIL ONLY

Ph: 1300 788 778

Fax: 1300 788 878

RBA GROUP

www.rba.com.au

toilets & urinals



A1418 Standard Comby™

Combined WC & Washbasin. Watermark Approval W291 Includes integrated seat



A1418RND

Contoured Comby™

Combined WC & Washbasin. Watermark Approval W291 Includes integrated seat



DESIGNERS NOTE:

Wall Faced Stainless Steel WC Pan

Mounted off the floor, P-Trap, Rear Fixed. Watermark Approval W291 Includes integrated seat



Wall Faced Stainless Steel WC Pan

with P-Trap, Rear Fixed. Watermark Approval W291 Includes integrated seat



Wall Faced Stainless Steel WC Pan

As A8841, but Front Fixed Includes integrated seat



Wall Faced Stainless Steel WC Pan

with P- or S-Trap, Front or Rear Fixed. Watermark Approval W291 Includes integrated seat



Wall Faced Stainless Steel WC Pan for Disabled Use

with P- or S-Trap Front or Rear Fixed. Watermark Approval W291. Hinged seat must be ordered seperately



A8921

Stainless Steel Wall-mounted P-Trap Urinal, Front or Rear Fixed

Rear Entry with Concealed Flush Pipe 349mm [W] x 562 [H]

Ph: 1300 788 778

A8920 Stainless Steel Wall-mounted P-Trap Urinal, Front or Rear Fixed

Top Entry for Exposed Flush Pipe 349mm [W] x 562 [H]



A8847 Wall Faced Stainless Steel WC Pan with Cistern

with P- or S-Trap Front Fixed. Watermark Approval W291. Seat must be ordered seperately



To specify matching seat, use model A86



Wall Faced Stainless Steel WC Pan with Cistern

As A8847, but for Disabled use

Fax: 1300 788 878

RBA GROUP www.rba.com.au

toilets



A8834-FA Classic Wall Hung Stainless Steel WC Pan

P-Trap, Front Fixed

A8834-RM As A8834-FA, but Rear Fixed



A8843-FA **Classic Wall Faced Stainless Steel WC Pan**

P-Trap, Front Fixed

As A8843-FA, A8843-RM but rear Fixed



For Flushing Devices - see page 19



A8853 Classic Wall Faced **Stainless Steel WC Pan**

P- or S-Trap, Front or Rear Fixed



tactile signs



Toilet

TS001-S Braille & Tactile Sign

Stainless Steel

TS004-S Braille & Tactile Sign

Stainless Steel

- Female Toilet



TS002-S Braille & Tactile Sign - Female

Stainless Steel



TS003-S Braille & Tactile Sign - Male Toilet

Stainless Steel



TS005-S Braille & Tactile Sign - Accessible Toilet

Stainless Steel



TS006-S **Braille & Tactile Sign**

- Unisex Toilet

Stainless Steel



TS007-S Braille & Tactile Sign - Unisex Accessible Toilet

Stainless Steel



TS008-S Braille & Tactile Sign - Unisex Accessible Toilet and Shower

Stainless Steel

Ph: 1300 788 778

Fax: 1300 788 878

RBA GROUP

www.rba.com.au

security accessories



B1556 Frameless Stainless Series Steel Mirror

Bright Polished Stainless Steel B1556 1620 - 440mm [W] x 500mm [H] **B1556 1824** - 445mm [W] x 600mm [H] B1556 1830 - 445mm [W] x 750mm [H] **B1556 2436** - 600mm [W] x 900mm [H] Custom sizes available



B1817 Stainless Steel Integral Framed Mirror, Front Fixed

286mm [W] x 438mm [H]



A1833 Recessed Shower Shelf, Rear Fixed

Satin Finish Stainless Steel 200mm [W] x 300mm [H]

A1833-FA **Recessed Shower Shelf,** Front Fixed

As A1833, but front fixed



A1836 Surface-mounted Security Soap Dish, Front Fixed

125mm [W] x 45mm [H]



A1810 Stainless Steel Security Framed Mirror, Rear Fixed

305mm [W] x 405mm [H]

Stainless Steel Security Framed Mirror, Front Fixed

305mm [W] x 405mm [H]



A1840 Recessed Security Toilet Roll Holder, Rear Fixed

Vandal and Suicide Resistant 178mm [Sq]

A1840-FA **Recessed Security Toilet Roll** Holder, Front Fixed

> Vandal and Suicide Resistant 178mm [Sa]



A1821 Stainless Steel Shelf, Rear Fixed

Vandal and Suicide Resistant 406mm [W] x 63mm [H]

A1821-FA Stainless Steel Shelf, Front Fixed

As A1821, but Front Fixed



A1832 Recessed Security Soap Dish, Rear Fixed

> Satin Finish Stainless Steel 178mm [W] x 127mm [H]

A1832-FA Recessed Security Soap Dish, Front Fixed

As A1832, but Front Fixed.



Sensor Operated Electronic Urinal Flush System

1 to 3 Stalls

AF501.2 **Sensor Operated Electronic Urinal Flush System**

4 to 6 Stalls

= WATER SAVER





A1830 Auto Release Hook, Front Fixed, Stainless Steel

> Satin Finish, Vandal and Suicide Resistant. 108mm [Sq]

A1829 Auto Release Hook, Rear Fixed, Stainless Steel

As A1830, but rear fixed



A1113-KL **Heavy Duty Vandal Resistant Double Toilet Roll Holder**

> Satin Finished Stainless Steel 255mm [W]

A1113-PL **Heavy Duty Vandal Resistant Double Toilet Roll Holder**

As above, but with padlock

Ph: 1300 788 778

Fax: 1300 788 878

RBA GROUP

www.rba.com.au

flush valves



AB2637-ST Concealed Inwall
Toilet Flush Valve
without Ball Valve





AB2637-RA Remote Activated Toilet Flush Valve



AB2637-SO Sensor Operated Toilet Flush Valve



AB2637-TB Dual Flush Touch
Button Flush Valve



AB2525 Concealed Inwall
Urinal Flush Valve



AB2628 Exposed Toilet Flush Valve

AB2622 Aquarex Exposed Toilet Flush Valve



AB2521 Exposed Urinal Flush Valve





AF501 Sensor Operated Electronic Urinal Flush System
1 to 3 Stalls

AF501.2 Sensor Operated Electronic
Urinal Flush System
4 to 6 Stalls

showers



A519-2 Vandal Resistant Shower Rose

A519-1 Set [Rose + Hot&C Handles]



A519-3 **Vandal Resistant Handle**

- Cold

A519-4 Vandal Resistant Handle

- Hot



B817190 Folding Shower Seat

Solid Phenolic, Meets Disabled Code 960mm [W] x 355mm [D]

B5191 Folding Shower Seat

DESIGNERS NOTE:

All free standing showers available with Foot-spray option.

A700 Series

Column Showers

Stainless Steel, Vandal Resistant 4-6 Station, Single Drainage Point

A900 Series

Stainless Steel Pylon Showers

2-4 Users, Vandal Resistant, Self Closing Tapware 1902mm [H] x 203mm [Sq]

AB6200

Cobra Stainless Steel Shower

Vandal Resistant 3250mm [H]



A1741-FA Stainless Steel Eco Shower

Vandal and Suicide Resistant. Tapware: Self-closing or standard 203mm [W] x 508mm [H]

B204.1 Shower Curtain Hook

Stainless Steel

B204.2 Shower Curtain Vinyl, 1065mm [W] x 1830mm [H]

B204.3 Shower Curtain Vinyl, 1780mm [W] x 1830mm [H]

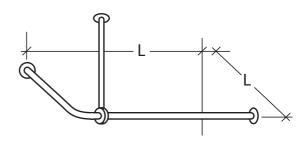
B6047 Series **Straight Shower Curtain Rail**

Standard sizes available



Crescent Rod creates more room in the shower

Standard lengths 1525mm & 1800mm Bright or Satin Stainless Steel



90° Shower Curtain Rails

GSC10 - 1000mm Sq **GSC12 -** 1200mm Sq **GSC15** - 1500mm Sq

Available options include site adjustable and aluminium track





A519-2 Vandal Resistant Shower Head



A519-3 Vandal Resistant Handle - Cold



A519-4 Vandal Resistant Handle - Hot

A519-1 Set [Shower Head + Hot & Cold Handles]



AB2338 Self Closing Shower Tap - Single Temp



Closing Tap



AB2150 Self Closing Basin **Mounted Mixed**



AB2180 Self Closing Tap - Single Temp



AB5180 Sensor Operated Mixer Tap Battery Powered AB5183 Sensor Operated Mixer Tap

Mains Powered



AB5181 Sensor Tap - Single Temp **Battery Powered** AB5184 Sensor Tap - Single Temp Mains Powered



basins



A8860-1 Wall-mounted Stainless Steel Wash Basin

Waste Outlet and Fixing Brackets Supplied. 500mm [W] x 400mm [D]



A8861 Round Inset Stainless Steel Wash Basin

Waste Outlet & Fixing Toggles Supplied. 460mm [Dia] Satin Finish

A8863 Round Inset Stainless Steel Wash Basin

As A8861, but 300mm [Dia]



A8862 Ledgeback 'D' Round Inset Stainless Steel Wash Basin

Waste Outlet & Fixing Toggles Supplied. 460mm [Dia] Satin Finish



A8880 Security Stainless Steel
Wash Basin

Rear Fixed, Vandal and Suicide Resistant. 425mm [W] x 405mm [H]

A8880-FA Security Stainless Steel Wash Basin

As A8880, but Front Fixed

A8880-DIS Security Stainless Steel
Wash Basin

Disabled version of A8880



A3506 6 User Basin

Hand, Foot or Sensor Operated Space Saving, Single Supply and Drainage. 972mm [Dia.]

A3508 8 User Basin

Hand, Foot or Sensor Operated Space Saving, Single Supply and Drainage. 1372mm [Dia.]



A8933 'Tazon' Stainless Steel Above Counter Basin

470mm Sq x 120mm D



A8934 'Vizza' Stainless Steel Above Counter Basin

470mm Sq x 120mm D



A3673 'Ebb' Stainless Steel Underslung Basin, Concealed Waste

Available in single, double, shallow or deep options

Ph: 1300 788 778

Fax: 1300 788 878

RBA GROUP

www.rba.com.au

Curvalinear™tapware options

DESIGNERS NOTE: To specify trap cover, use suffix -EB, eg. A8889-1-EB



A8889-1 Curvalinear™ Single-Station Basin Satin Finish Stainless Steel

A8889-1-EB **Curvalinear™ Single-Station Basin** A8889-1 including trap cover



A8889-3 Curvalinear™ Triple-Station Basin Satin Finish Stainless Steel

A8889-3 including trap covers

A8889-3-EB Curvalinear™ Triple-Station Basin

A8889-2 Curvalinear™ Double-Station Basin Satin Finish Stainless Steel

A8889-2-EB Curvalinear™ Double-Station Basin A8889-2 including trap covers



A8889-4 Curvalinear™ Quad-Station Basin Satin Finish Stainless Steel

A8889-4-EB Curvalinear™ Quad-Station Basin

A8889-4 including trap covers

DESIGNERS NOTE:

Curvalinear basins are suitable for disabled use, providing appropriate tapware is used.



Curvalinear[™] options







For Economy Self -closing Tap, use suffix -TEC.



For Tapware to suit Disabled Code, use suffix -TDIS. Includes 2 year warranty.

Ph: 1300 788 778

Fax: 1300 788 878

RBA GROUP

www.rba.com.au

water coolers



C600 Series Recessed

Standard Capacities. Glass Filler and WaterSentry [™] Filter Optional



C700 Series Spacette (Budget)

Standard Capacities. Glass Filler and WaterSentry Filter Optional



C700-S Spacette with Stainless Steel **Shroud**



C4002 Double Station





Glass Filler



Water Filter

OPTIONS

water coolers





C30130 Ezy Single, Sensor Operation



C30230 Ezy Split Level, Touch Control



C20028 SwirlFlo Single, 28 Litre Recovery



C20228 SwirlFlo Split Level, 28 Litre Recovery

drinking fountains



Ph: 1300 788 778

A8902

Stainless Steel Wall-fixed Drinking Fountain 305mm [W] x 915mm [H]

A8902-JH

As A8902 but Junior Height 305mm [W] x 762mm [H]



A8903

Stainless Steel Drinking Fountain 279 [Dia.] x 915mm [H]

A8903-JH

As A8903 but Junior Height 279 [Dia.] x 762mm [H]



A8901 Stainless Steel Wallmounted Drinking Fountain

Undershroud to Conceal Pipework 305mm [W] x 320mm [H]



A8900 Stainless Steel Wallmounted Drinking Fountain 305mm [W] x 227mm [H]

Fax: 1300 788 878 RBA GROUP

www.rba.com.au

classic budget accessories



B7685

Classic Series Toilet Roll Holder
Budget-priced model
Single
Bright Polished Stainless Steel

B76857

Classic Series Toilet Roll Holder As B7685, but Satin Finish



B7686

Classic Series Toilet Roll Holder
Budget-priced model
Double. Bright Polished Stainless Steel

B76867

Classic Series Toilet Roll Holder
As B7686, but Satin Finish



B7680

Classic Series Soap Dish
Budget-priced model
Bright Polished Stainless Steel

B76807

Classic Series Soap Dish As B7680, but Satin Finish



B7671

Classic Series Hook
Budget-priced model
Bright Polished Stainless Steel

B76717

Classic Series Hook As B7671, but Satin Finish



B165

Classic Series Mirror
Bright Polished Stainless Steel Frame
(Type 400). Standard sizes available.

B165 2436
610mm [W] x 910mm [H]



B7682

Classic Series Hook
Budget-priced model
Bright Polished Stainless Steel

B76827

Classic Series Hook As B7682, but Satin Finish



B7636

Classic Series Retractable Clothesline

Budget-priced model Bright Polished Stainless Steel 3050mm Nylon Cord



B40

Soap Dispenser Budget-priced model Black & Grey ABS Plastic Capacity 1.2L

26



B2111

Classic Series Soap Dispenser Budget-priced model Satin Finish Stainless Steel Capacity 1.2L



B262

Classic Series Paper Towel Dispenser Budget-priced model Satin Finish Stainless Steel



B279

Classic Series Waste Bin

Budget-priced model Satin Finish Stainless Steel Waste Capacity: 24L

Contact RBA for additional Budget models.

Ph: 1300 788 778 Fax: 1300 788 878 RBA GROUP www.rba.com.au info@rba.com.au



Designed by Luigi Boni

Made in Italy

Stocked in Australia

14mm stainless steel



OK11 'Key' Soap Dish 190mm

-033 for Bright Polish -039 for Satin Finish



OK1111 'Key' Soap Dish 80mm

-033 for Bright Polish -039 for Satin Finish



OK22 'Key' Towel Rail 330mm

-033 for Bright Polish -039 for Satin Finish

OK23 'Key' Towel Rail 480mm

-033 for Bright Polish -039 for Satin Finish



OK60 'Key' Shelf 330mm

-033 for Bright Polish -039 for Satin Finish

OK61 'Key' Shelf 630mm

-033 for Bright Polish -039 for Satin Finish



OK24 'Key' Towel Rail 630mm

-033 for Bright Polish -039 for Satin Finish

OK27 'Key' Towel Rail 730mm

-033 for Bright Polish -039 for Satin Finish



OK33 'Key' Toilet Roll Holder 160mm

-033 for Bright Polish -039 for Satin Finish



OK51 'Key' Clothes Hook 70mm

-033 for Bright Polish -039 for Satin Finish



OK53 'Key' Clothes Hook 90mm

-033 for Bright Polish -039 for Satin Finish



25mm stainless steel

Designed by Luigi Boni

Made in Italy

Stocked in Australia



OGT11 'Guest' Soap Dish 130mm

-033 for Bright Polish -039 for Satin Finish



OGT22 'Guest' Towel Rail 330mm

-033 for Bright Polish -039 for Satin Finish



-033 for Bright Polish -039 for Satin Finish

OGT24 'Guest' Towel Rail 640mm

-033 for Bright Polish -039 for Satin Finish

OGT27 'Guest' Towel Rail 770mm

> -033 for Bright Polish -039 for Satin Finish



OGT60 'Guest' Shelf 345mm

-033 for Bright Polish -039 for Satin Finish

'Guest' Shelf 645mm OGT61

> -033 for Bright Polish -039 for Satin Finish



OV31 'Guest' Toilet Brush Holder

90mm [W] x 360mm [H] -033 for Bright Polish -039 for Satin Finish

OV31/E610 'Guest' Wall Mounted **Toilet Brush Holder**

150mm [W] x 360mm [H] -033 for Bright Polish -039 for Satin Finish



OGT33 'Guest' Toilet Roll Holder 170mm

-033 for Bright Polish -039 for Satin Finish



OGT51 'Guest' Clothes Hook 85mm

-033 for Bright Polish -039 for Satin Finish



OGT63 'Guest' Towel Holder 520mm

-033 for Bright Polish -039 for Satin Finish



OE421 'Guest' Shower Shelves

200mm [W] x 260mm [H] -033 for Bright Polish -039 for Satin Finish



'Guest' Clothes Hook 80mm

-033 for Bright Polish -039 for Satin Finish

Ph: 1300 788 778

Fax: 1300 788 878

RBA GROUP

www.rba.com.au





'Single' Soap Dish OSG11

160mm [W] x 130mm [D] x 40mm [H] -009 for Satin Finish -013 for Bright Polish



OSG22 'Single' Towel Rail

340mm [W] x 80mm [D] x 40mm [H] -009 for Satin Finish -013 for Bright Polish



OSG60 'Single' Shelf

330mm [W] x 110mm [D] x 40mm [H] -009 for Satin Finish -013 for Bright Polish



OSG23 'Single' Towel Rail

490mm [W] x 80mm [D] x 40mm [H] -009 for Satin Finish -013 for Bright Polish



OSG61 'Single' Shelf

630mm [W] x 110mm [D] x 40mm [H] -009 for Satin Finish -013 for Bright Polish



630mm [W] x 80mm [D] x 40mm [H] -009 for Satin Finish -013 for Bright Polish



OSG33 'Single' Toilet Roll Holder

160mm [W] x 80mm [D] x 40mm [H] -009 for Satin Finish -013 for Bright Polish



OSG42

'Single' Toilet Brush Holder

90mm Dia x 400mm [H] -009 for Satin Finish -013 for Bright Polish



OSG43

'Single' Toilet Brush Holder [Wall Mounted]

90mm [W] x 150mm [D] x 400mm [H] -009 for Satin Finish -013 for Bright Polish



Ph: 1300 788 778

40mm [W] x 60mm [D] x 40mm [H]

-009 for Satin Finish -013 for Bright Polish





OLT11 'Lingotto' Soap Dish

155mm [W] x 110mm [D] x 25mm [H] -009 for Satin Finish -013 for Bright Polish



OLT60 'Lingotto' Shelf

300mm [W] x 110mm [D] x 25mm [H] -009 for Satin Finish -013 for Bright Polish



OLT22 'Lingotto' Towel Rail

300mm [W] x 70mm [D] x 25mm [H] -009 for Satin Finish -013 for Bright Polish



OLT23 'Lingotto' Towel Rail

450mm [W] x 70mm [D] x 25mm [H] -009 for Satin Finish -013 for Bright Polish



OLT61 'Lingotto' Shelf

600mm [W] x 110mm [D] x 25mm [H] -009 for Satin Finish -013 for Bright Polish



OLT24 'Lingotto' Towel Rail

600mm [W] x 70mm [D] x 25mm [H] -009 for Satin Finish -013 for Bright Polish



OLT33 'Lingotto' Toilet Roll Holder

140mm [W] x 90mm [D] x 35mm [H] -009 for Satin Finish -013 for Bright Polish



OLT51 'Lingotto' Hook

50mm [W] x 25mm [D] x 60mm [H] -009 for Satin Finish -013 for Bright Polish



OLT480 'Lingotto' Shower Shelf

300mm [W] x 110mm [D] x 80mm [H] -009 for Satin Finish -013 for Bright Polish





OCR11 'Corner' Soap Dish 160mm

-009 for Satin Finish -013 for Bright Polish



OCR60 'Corner' Shelf 300mm

-009 for Satin Finish -013 for Bright Polish



-013 for Bright Polish



'Corner' Towel Rail 300mm

-009 for Satin Finish -013 for Bright Polish



OCR23 'Corner' Towel Rail 450mm

-009 for Satin Finish -013 for Bright Polish



-009 for Satin Finish -013 for Bright Polish



OCR51 'Corner' Hook

-009 for Satin Finish -013 for Bright Polish



OCR33 'Corner' Toilet Roll Holder

-009 for Satin Finish -013 for Bright Polish

OCR41 'Corner' Toilet Brush Holder

-009 for Satin Finish -013 for Bright Polish





OTD11 'Tendo' Soap Dish

155mm [W] x 115mm [D] x 25mm [H] -009 for Satin Finish -013 for Bright Polish



OTD60 'Tendo' Shelf

305mm [W] x 120mm [D] x 25mm [H] -009 for Satin Finish -013 for Bright Polish



OTD22 'Tendo' Towel Rail

300mm [W] x 90mm [D] x 15mm [H] -009 for Satin Finish -013 for Bright Polish



'Tendo' Towel Rail

450mm [W] x 90mm [D] x 15mm [H] -009 for Satin Finish -013 for Bright Polish



OTD61 'Tendo' Shelf

600mm [W] x 128mm [D] x 25mm [H] -009 for Satin Finish -013 for Bright Polish



OTD24 'Tendo' Towel Rail

600mm [W] x 90mm [D] x 15mm [H] -009 for Satin Finish -013 for Bright Polish



OTD41 'Tendo' Toilet Brush Holder

90mm [W] x 85mm [D] x 410mm [H] -009 for Satin Finish -013 for Bright Polish

OTD42 'Tendo' Toilet Brush Holder [Wall Mounted]

90mm [W] x 95mm [D] x 410mm [H] -009 for Satin Finish -013 for Bright Polish



OTD456 'Tendo' Soap Dispenser

90mm [W] x 85mm [D] x 175mm [H] -009 for Satin Finish -013 for Bright Polish



OTD51 'Tendo' Hook

15mm [W] x 40mm [D] x 60mm [H] -009 for Satin Finish

-013 for Bright Polish



OTD33 'Tendo' Toilet Roll Holder

168mm [W] x 85mm [D] x 30mm [H] -009 for Satin Finish -013 for Bright Polish

info@rba.com.au Ph: 1300 788 778 **RBA GROUP** Fax: 1300 788 878 www.rba.com.au



OKB11 'Kubo' Soap Dish

-009 for Satin Finish -013 for Bright Polish



-009 for Satin Finish -013 for Bright Polish

OKB23 'Kubo' Towel Rail 460mm

-009 for Satin Finish -013 for Bright Polish

'Kubo' Towel Rail 610mm

-009 for Satin Finish -013 for Bright Polish



OKB51 'Kubo' Hook

-009 for Satin Finish -013 for Bright Polish



OKB33 'Kubo' Toilet Roll Holder

-009 for Satin Finish -013 for Bright Polish



OKB60 'Kubo' Shelf 310mm

-009 for Satin Finish -013 for Bright Polish

OKB61 'Kubo' Shelf 610mm

-009 for Satin Finish -013 for Bright Polish



OKB41 'Kubo' Toilet Brush Holder

-009 for Satin Finish -013 for Bright Polish

'Kubo' Toilet Brush Holder [Wall Mounted]

-009 for Satin Finish -013 for Bright Polish



OMS11

'Musa' Soap Dish

165mm [W] x 125mm [D] x 30mm [H] -009 for Satin Finish -013 for Bright Polish





'Musa' Crystal Shelf

350mm [W] x 125mm [D] x 30mm [H] -009 for Satin Finish -013 for Bright Polish

OMS61

'Musa' Crystal Shelf

650mm [W] x 125mm [D] x 30mm [H] -009 for Satin Finish -013 for Bright Polish



OMS33 'Musa' Toilet Roll Holder

185mm [W] x 80mm [D] x 25mm [H] -009 for Satin Finish -013 for Bright Polish



'Musa' Towel Rail

350mm [W] x 75mm [D] x 25mm [H] -009 for Satin Finish -013 for Bright Polish

OMS23

'Musa' Towel Rail

500mm [W] x 75mm [D] x 25mm [H] -009 for Satin Finish -013 for Bright Polish

OMS24

'Musa' Towel Rail

650mm [W] x 75mm [D] x 25mm [H] -009 for Satin Finish -013 for Bright Polish



OMS52

'Musa' Hook

22mm Dia x 45mm [D] -009 for Satin Finish -013 for Bright Polish



OMS51

'Musa' Hook

16mm Dia x 45mm [D] -009 for Satin Finish -013 for Bright Polish



NEW SOUTH WALES

Level 1, 32 Frederick Street Oatley NSW 2223 nsw@rba.com.au

QUEENSLAND 3374 Pacific Highway Springwood QLD 4127 qld@rba.com.au

VICTORIA

103 Camberwell Road East Hawthorn VIC 3123 vic@rba.com.au

Phone: 1300 788 778 • Fax: 1300 788 878

info@rba.com.au

Designs, dimensions, products and features are subject to change without notice. RBA Group reserves the right to furnish product of current design for all orders.

Refer data sheets for detailed product specifications.













www.rba.com.au