





# WELCOME

The Slimline series is a patented, Australian designed and made lineal grated drain system that can be used anywhere a high performance, high quality contemporary style drainage solution is needed.

Stormtech grates are made of stainless steel and are manufactured in Australia to ensure consistent high quality and timely supply.









## ARCHITECTURAL AND RESIDENTIAL

**Balconies** Patios

Bathrooms Pools

Courtyards Suspended Slabs

**Doortracks** Thresholds

**Driveways** Wet Areas

**Paved Areas** 

A narrow profile and high efficiency lineal drainage system that creates an aesthetically pleasing solution to the traditional grated drain.

The quality finish, blends well with designed contours and suits a variety of surfaces including pavers, tiles, concrete and vinyl.





## **COMMERCIAL PROJECTS**

Airports Sporting Grounds

Carparks Gymansiums

Parks and Playgrounds Thresholds

**Public Areas** 

The range of Stormtech Slimline products are suitable for many commercial purposes and large-scale outdoor applications.

Aesthetically pleasing, they provide extreme efficiency and ease of access in high traffic areas.





## **HOSPITALITY**

Bars and Restaurants Kitchens

Bathrooms and Showers Pools

Hotels and Resorts Thresholds

Unique in their efficiency and versatility, Stormtech grates are ideal for new construction as well as retrofitting during renovation.

Providing a beautiful finish and ease of access for architectural requirements.





### **HOSPITALS AND AGED CARE**


Bathrooms Outdoor areas

Doortracks Showers


Dining areas Thresholds

Originally designed for those with special needs,
Stormtech Slimline grates allow hobless entry to the
shower and more room to manoeuvre in the bathroom.
The shower floor falls in one direction, giving greater
stability to a wheelchair or stool, and avoids rocking.

Stormtech Slimline grates allow disabled people a greater self-sufficiency in the bathroom.

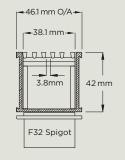


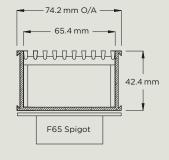
#### PRODUCT RANGE



#### **ARG Series**

Modular site finish system, wedge wire grate, manufactured from 316 grade stainless steel combined with a UPVC channel. Available in kits or individual components.

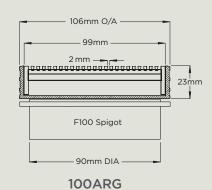




**38ARG** 

65ARG40





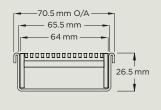
# ARG | ARI | ARIC



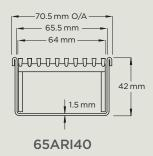
#### **ARI Series**

All stainless steel, modular product. Featuring a stainless steel grate and stainless channel.

Available in kits or individual components.



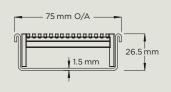
65ARI25





### **ARIC Series**

All stainless steel product, available in fixed lengths, ready to install. No assembly required.



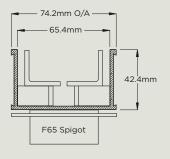
**65ARIC25** 

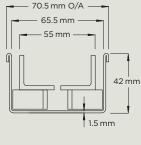


#### **TIF Series**

Featuring a 316 grade stainless steel tile insert frame, the TIF series is designed to blend the drainage system perfectly with your chosen solid surface finish.

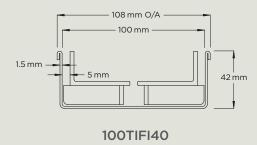
Available in kits or individual components.





65TIFG40





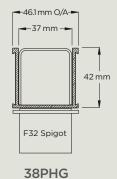
# TIF | PH

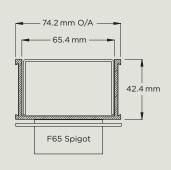


#### **PH Series**

Featuring 316 grade stainless steel circular hole punched grate, combined with a PVC or stainless steel channel.

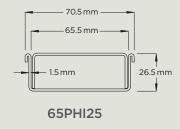
Available in kits or individual components.

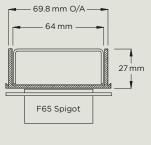


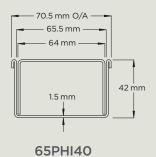













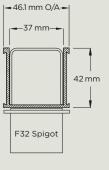
65PHG25

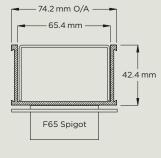


#### **PS Series**

Featuring a stainless steel slot perforated grate combined with a UPVC or stainless channel.

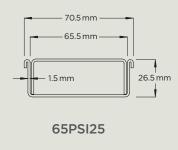
Available in kits or individual components.

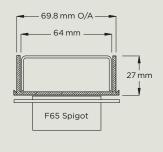


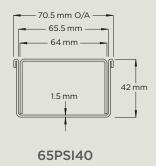


38PSG









65PSG25

# PS | Slot Drain | Vinyl Clamp | Special Assembly



#### **Slot Drain**

Ideal for stormwater run-off and surface water drainage around driveways, paved areas, sporting areas and garden edges.

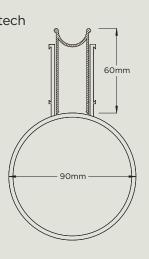


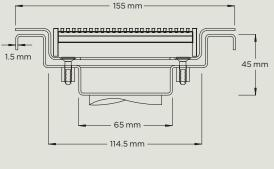
Allows lineal grate use in a vinyl floor environment. Suitable for hospitals, commercial kitchens, schools, etc.

**Vinyl Clamp** 

Stainless steel channel and screwdown flange mechanically clamp the vinyl beneath.

The original Stormtech Slot Drain features a 25mm opening, draining into a concealed 90mm drainpipe.





VC155-45

Slot Drain

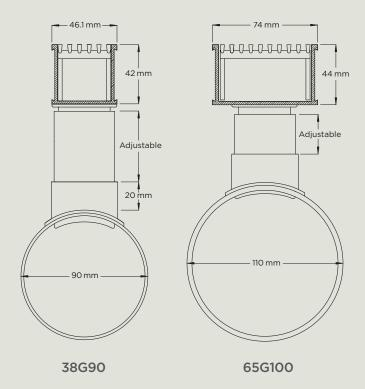


### **Special Assembly**


The Special Assembly series has been developed for high capacity drainage needs, providing greater flexibility in landscape and pool design.

Utilising a UPVC channel connected via downpipes at 200mm intervals to sockets in the drain pipe below.

Available in 38mm and 65mm width top channel, completed with a stainless steel grate from the AR, PH or PS series.

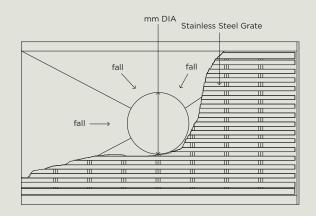


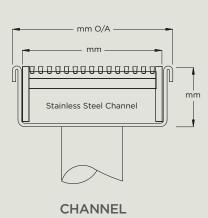
# **Custom**



#### **Custom Design**

For site specific needs or unusual situations, Stormtech can customise any drainage requirements to achieve maximum efficiency.





**OUTLET** 



# www.stormtech.com.au

#### **PRODUCT DETAILS**

For full product details, including assembly and installation information, visit our website.

### **TECHNICAL DRAWINGS**

To assist planning your project We provide complete CAD files for download from our website.

#### **DISTRIBUTORS**

To find a distributor near you, please visit our website or call our office.

# **Stormtech**<sub>™</sub>

Stormtech Pty Ltd Unit 11, 10 Central Avenue, South Nowra, NSW, 2541 Australia
Telephone +61 2 4423 1989 Facsimile +61 2 4423 5552 Email info@stormtech.com.au