










SHADOWclad








Trust SHADOWclad

Trust SHADOWclad® is a sustainable, stylish and versatile plywood cladding. Trust its textured or grooved appearance for both outdoor and indoor applications. Whether your project is residential or commercial, SHADOWclad offers a cost effective alternative to standard wall cladding. Trust SHADOWclad will not only do the job but do it well.



Primed (beige)





Benefits

- Easy to use lightweight and easy to handle on-site; plus no special tools required for installation
- Cost effective saves on labour and paint costs with preprimed finish
- Design flexibility can be used on curved applications; dual cladding and bracing as well as internal lining
- Durable performance H3 treated against fungal and termite attack
- Environmentally sustainable available FSC 'Chain of Custody' certified upon request for Green Star credits











- 1 Project:
 Blues Point Hotel
 Architects:
 Carterwilliamson
 Product:
 SHADOWclad Grooved
- 2 Project:
 National Environment Centre
 Architects:
 Lindsay + Kerry Clare
 Product:
 SHADOWclad Texture
- 3 Project:
 Hamilton Island Yacht Club Villas
 Design:
 Walter Barda Design
 Product:
 SHADOWclad Grooved
- 4 Project:
 Sunshine Coast University Library
 Architects:
 Lawrence Nield +
 John Mainwaring
 Product:
 SHADOWclad Texture

Product and purpose

SHADOWclad is a 12 mm thick wall cladding available in sheets of coverage 1200 mm width and lengths of 2440 or 2745 mm and a shiplap weathergroove joint on the long edge of each sheet. The surface has a rough band sawn texture and is available with or without vertical grooves at 150 mm centres.

SHADOWclad is available in a proprietary preprimed, powder coated finish for painting or in an unprimed natural surface for staining. The aesthetic properties of SHADOWclad make it suitable for both exterior and interior applications.

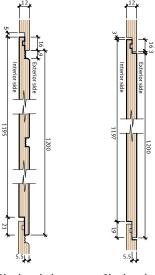
SHADOWclad is treated to H3 with a clear, non corrosive Light Organic Solvent Preservative (LOSP). This treatment protects the surface against rot and insect infestation. It can also be used for structural bracing when fixed directly to framing[†]. SHADOWclad is manufactured from legally harvested plantation grown Radiata pine (FSC).

Waiheke Beach House

SHADOWclad product range

Description	Textured	Grooved
Finish	Natural or Primed	Natural or Primed
Sheet Length	2440, 2745 mm	2440, 2745 mm
Width	1216 mm	1216 mm
Length/Width Tolerance	+/- 1 mm	+/- 1 mm
Weight Kg/m ²	7	7
Grooves	N/A	9 mm wide, 5 mm deep, 150 mm centres
Edge Profile	Shiplap with Weathergrooves	Shiplap with Weathergrooves
Treatment	H3 (AZOLE) LOSP Clear [^]	H3 (AZOLE) LOSP Clear [^]
R-Value	2§	2 [§]

- † Bracing capacity depends on the wind zones and nail patterns.
- Untreated product is also available made to order.
- § Total cavity value assumes 10 mm plasterboard lining, bulk insulation R 1.5 m, cavity width, reflective foil lining.

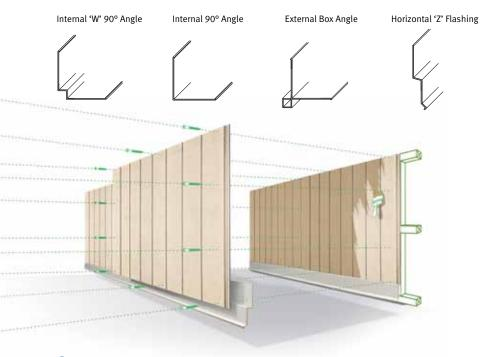


Shadowclad Grooved

Shadowclad Textured

SHADOWclad flashings

Natural anodized aluminium flashings, as illustrated below, are available for corners and horizontal joints. The flashings are profiled to ensure weather seal protection and compliment the look and feel of SHADOWclad. SHADOWclad accessories include 3.6 m Horizontal '2', 2440 mm and 2745 mm Internal 90° angle and Internal 'W' 90° angle and an External 90° box angle (15 x 15 mm, 25 x 25 mm). For professional technical advice contact a qualified Carter Holt Harvey representative or visit www.shadowclad.com.au and download a copy of the Installation Guide.



Installation Tips

- Sheets should be aired 5 days prior to painting to dissipate LOSP treatment
- Seal all cut edges with a preservative such as PROTIM® LOSP. Laps and edges should be sealed with primer
- Allow 2-3 mm between the vertical sheet joints and corner joints
- Allow a gap of 5 mm between the bottom of the sheet and flashings for frame movement and drainage
- Fasten all edges at 150 mm centres and 7 mm from sheet edges
- Fasten to intermediate studs and nogs at 300 mm centres
- Do not nail in the bottom of the groove of the grooved panels
- Do not nail through the shiplap profile
- Extreme climate areas may require additional top coats - see paint manufacturers instructions for more information

4

Taubmans Endure Exterior Paint System For use over primed Grooved or Textured SHADOWclad



A 15 year Taubmans warranty will apply when prepared and painted in accordance with Taubmans paint specifications. For a complete colour palette contact Taubmans 131 686 or visit www.specif-i.com.au

Boscote Cladcoat Semi-transparent Coating System For use over natural Grooved or Textured SHADOWclad



For a complete colour palette contact Bostik 1300 723 522 or visit www.boscote.com.au

Preparation

Prior to painting, ensure that the surface is clean, dry and free from dust, oil and grease. We recommend painting within 3 months of installation or external exposure. Sheets should be aired 5 days prior to painting to dissipate LOSP. Avoid working in direct sun. Dark paint colours can cause the cladding surface to distort in very hot, direct sunlight.

Primed SHADOWclad

SHADOWclad is available in a proprietary preprimed, powder coated finish for painting or in an unprimed natural surface for staining.

Unlike liquid primers, the powder coating process prepares the surface with a continuous film across all edges, over the shiplap and enrobes the surface fibres.

Primed SHADOWclad improves top coat application rates, saving you time and money. Top coat application rates are 14 m² per litre.

For best results when painting on primed SHADOWclad, use high quality paints such as Taubmans Endure Exterior Low Sheen (D181) or Taubmans Endure Exterior Matt (D180) with a brush or roller. Gloss finishes are not recommended. Boscote Cladcoat film forming coating system also provides outstanding UV resistance and protection against cracking and peeling.

Natural SHADOWclad

Natural SHADOWclad can be primed and top coated with all good quality coatings to give a semi transparent finish. On Natural SHADOWclad we recommend 1 coat of Taubmans 3 in 1 Primer Sealer Undercoat or similar system. Top coat with 2 coats of Taubmans Endure Exterior Low Sheen or Matt exterior acrylic for a long lasting finish with a 15 year Taubmans warranty. See pack for details.

In high exposure areas, we recommend 1 coat of Boscote Prime All UV transparent primer containing a fungicide for protection against mould for up to 12 weeks prior to top coating with additional UV protection. Top coat with Boscote Cladcoat semi-transparent acrylic system providing protection against cracking and peeling.

SHADOWclad can also be stained with Cabot's or Intergrain exterior stains and Dulux Acrylic Primer Undercoat and top coat with Dulux Weathershield X10.

Note: For best results follow paint manufacturers' instructions.

ENGINEERED WOOD PRODUCTS



We recommend that respirators, safety gloves and loose comfortable clothing are worn with the sawing and drilling of all cladding materials to protect against wood dust. Material Safety Data Sheets (MSDS) are available on request.

Product quality

Complies with Building Code of Australia 2010. Engineered Wood Products Association of Australasia 'Product Certified' for peace of mind.



Wood, naturally

Our timber products are a better environmental choice for building. They're natural, renewable and sustainable.

Australia's leading timber and engineered wood products supplier, Carter Holt Harvey, is committed to conserving and protecting the Australian natural environment. Carter Holt Harvey adheres to:

- Certified environmental standards
- Reducing water usage
- Using resources efficiently

Carter Holt Harvey ensures that all its wood is legally sourced from sustainably managed, plantation forests, by way of third party audit and 'chain of custody' requirements and does not source wood from genetically modified or 'old growth' sources.

Wood products require less energy to produce than almost any other building product. Much of the energy used in the processing of timber is derived from the combustion of process residues as biofuel. That helps Carter Holt Harvey manufacture products with a carbon emission intensity that is much lower than building products not derived from renewable resources.

Timber is the only building product that is a natural carbon store. Wood products play a role in reducing carbon pollution by storing carbon sequestered by forests while in use and often for many years beyond.

Carter Holt Harvey – using wood, naturally for a responsible and sustainable business. Visit www.chhwoodproducts.com.au for further information on our environmental initiatives.



Rozelle House, Carterwil liamson Architects

Atlantique, Carlisle Homes





Available from:

echnical Support

1800 808 131

chhwoodproducts.com.au/shadowclad

