


Where innovation comes to light.



## LED's & brightness control for workspace solutions

## OfficeLED



Lumiance



For more information about our architectural range, please contact us on 1300 728 988 or visit our website at www.sla.net.au

## OfficeLED 600

## **Recessed Modular**

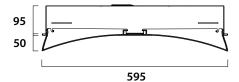
- Samsung LED inside
- High performance LED and optics offers superior performance to T5 equivalents
- Standard electronic and dimmable versions
- RGB and sensor options
- Recessed lay-in
- Ceiling frame accessories for plasterboard installation
- Separate surface mounting box
- Exceptionally low glare, under 1500 cd/m<sup>2</sup> at and above 65<sup>o</sup>
- Unique patented design incorporating satin prismatic wings and a Conical De-glaring Prism (CDP) centre panel
- IP40 for reduced dust ingress
- Slot-in wing design allows for quick and simple installation, maintenance and cleaning

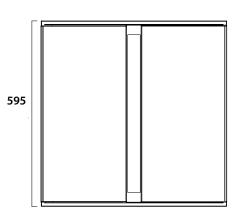


| ELECTRICAL CHARACTERISTICS |          |  |  |  |
|----------------------------|----------|--|--|--|
| Voltage                    | 230/240V |  |  |  |
| Wattage                    | 46W      |  |  |  |
| Power Factor               | 0.95     |  |  |  |
| Life (70%)                 | 50,000   |  |  |  |

| OPTICAL           |         |
|-------------------|---------|
| Lumen Output      | 2800lms |
| Colour Temp (CCT) | 4000K   |
| Colour Rendering  | 83      |







**SYLed** 

| Order Codes                    | Dimensions     | Weight | Std        | DALI         | DSI         |
|--------------------------------|----------------|--------|------------|--------------|-------------|
| OfficeLED 600                  | 595 x 595 x 95 | 5.7kg  | 2643128.00 | 2643128.DALI | 2643128.DSI |
| Accessories                    |                |        |            |              |             |
| Surface Mounting Accessory Box |                | 2.8kg  | 2041201    |              |             |
| Universal Mounting Kit         |                | 0.05kg | 2041206    |              |             |
| Central CDP Blue Gel Filter    |                |        | 2041202    |              |             |
| Central CDP Red Gel Filter     |                |        | 2041203    |              |             |
| Central CDP Green Gel Filter   |                |        | 2041204    |              |             |
| Draw Up Kit                    |                |        | 2039855    |              |             |
| Plaster Frame                  | 500x500        |        | 22398PF    |              |             |