



Hardware system for all-glass sliding doors with concealed suspension

HAWA-Puro 100-150



Bright prospects for transparent room design with unique, fully integrable sliding hardware

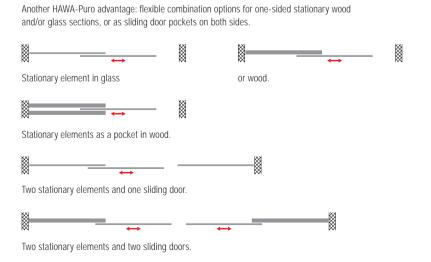
HAWA-Puro 100-150



Do you want to partition and design rooms with glass? Then look forward to a hard-ware system that does true justice to the elegance and transparency of this attractive material: the new HAWA-Puro 100–150. Its chief attraction: you can completely integrate its top tracks in both concrete and suspended ceilings. Thus, in conjunction with concealed suspension, it makes the design ideal of the invisible hardware system a reality. In addition it can become an attractive eye-catcher with surface-mounted top tracks. Either way it is an excellent choice for use in public and private rooms.

About the product

Fascinating aesthetics, excellent sliding properties, exemplary ease of installation: these are a few reasons that make HAWA-Puro sliding solutions an undiluted pleasure. High-quality runner bearing technology allows you to move doors weighing up to 150 kg (330 lbs.) effortlessly and quietly along anodised top tracks. During assembly you can benefit from advantages such as removable additional profiles for conveniently covering and integrating stationary glass units, punctiform rattle-proof floor guides, centric glass suspension, and the new, patent-pending wedge suspension. No wonder, then, that the HAWA-Puro 100–150 is held in high repute not only by design purists.





At a glance

- Purist design solution thanks to the hardware technology completely integrated into the top track.
- Ceiling-flush top tracks in plain anodised or stainless steel effect, fully integrated in concrete or light-weight suspended ceilings, or surface-mounted.
- High degree of operational safety thanks to form-fitting, totally stable connections between hardware and glass.
- New, patent-pending wedge suspension for rapid height adjustment and trouble-free installation.
- The continuous floor guide in combination with the glass retention profile enables a stable two-point guide system for door widths from 1500 mm (4′11 1/16″).

- High-quality ball bearing technology for outstanding running properties and enhanced durability.
- Removable additional profiles allow access to glass suspension units and the integration of stationary elements at any time.
- Usable with laminated sheet glass and toughened safety glass and therefore flexible in design and application.
- Two-part punctiform and rattleproof floor guide facilitates door installation and prevents rattling caused by airflow.
- Practical accessories: lug angle for suspended ceilings, seals against draught and for edge protection.

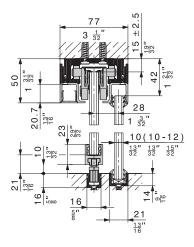


Increased safety and versatile design options thanks to laminated sheet glass.

Integration in concrete ceilings

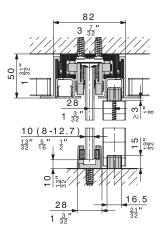
Two-part, rattle-proof floor guide and stationary glass in a continuous, surface-mounted floor profile.

Surface-mounted top track installation



Continuous glass retention profile with rattle-proof floor guide and stationary glass element in an inset floor profile.

Integration in suspended ceilings with ceiling lug angles

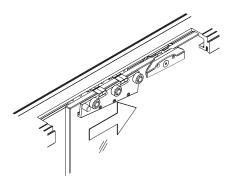


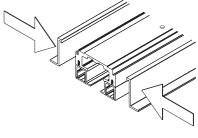
Two-part, rattle-proof floor guide and stationary element made of wood or other materials.

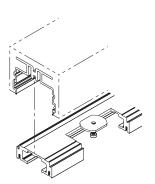
Wedge suspension for sliding glass doors

Joint profile for suspended ceiling

HAWA-Adapto 100–150/P lets top tracks disappear into the ceiling







Patent pending: wedge suspension that sets new standards for fast assembly and easy height adjustment for sliding glass doors.

Facilitates the design of suspended lightweight ceilings: the ceiling joint profile that matches the top track and carries up to 15 kg (33 lbs.) per metre.

Integration of the top track in a concrete ceiling: Integrating the HAWA-Adapto 100–150/P inset system into the building shell is easy and cost-effective and enables top tracks to be fitted flush with the ceiling.



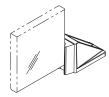
Floor guide variant







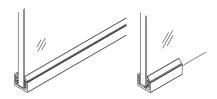
Rattle-proof floor guide, 2-part.

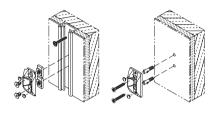


Easy, rattle-proof and stable sliding: with a two-part floor guide or continuous guiding profile recommended for widths from approx. 1500 mm (4'11 $\frac{1}{16}$ "). And top and bottom door stoppers that stop doors quietly and gently.

Floor/wall profile for stationary glass

Elegant stability for stationary glass: the surface mounted or flush-fitting retention profile. Or, for light loads, just with the glass retainer fitting measuring only 50 mm $\left(1\frac{31}{32}\right)$ in length.





Black glass centering assemblies integrated in wall profile.

Or grey to screwing on.

Wall profile with centering assemblies

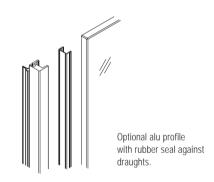
Easily fitted and quickly positioned: the profile with an integrated rubber stop is the perfect wall fixture for all-glass sliding doors with unprotected glass edges.





Vertical seal profile

Silent, draught-free and without a trace of visible wear and tear even after years of use: The slim-line aluminium profile is a perfect match for stationary glass.



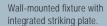
HAWA-Toplock, the lock at the top

Of practical and aesthetical value: the safety lock that harmonises with any design thanks to cleverly designed plastic covers available in chromium plate, matt, brass, stainless steel or plain anodized for painting.











With counter case for two-door systems.

Telephone: (03) 9212 2000
Telefax: (03) 9212 2001
E-mail: info@hafele.com.au

New South Wales

10 Forsyth Close, Wetherill Park NSW 2164

Telephone: (02) 8788 2200
Telefax: (02) 8788 2201
E-mail: nsw@hafele.com.au

Queensland

12 Selhurst Street, Coopers Plains QLD 4108

Telephone: (07) 3344 1533
Telefax: (07) 3344 1770
E-mail: qld@hafele.com.au

Western Australia/N.T

29-33 Juna Drive, Malaga WA 6090

Telephone: (08) 9249 3833 Telefax: (08) 9249 3328 E-mail: wa@hafele.com.au

South Australia

21 Chesser Street, Adelaide SA 5000

Telephone: (08) 8232 9933
Telefax: (08) 8232 9977
E-mail: sa@hafele.com.au

Australian Capital Territory

Unit 12, 71 Leichhardt Street, Kingston ACT 2604

Telephone: (02) 8788 2200
Telefax: (02) 6295 9211
E-mail: act@hafele.com.au

Tasmania

262 York Street, Launceston TAS 7250

Telephone: (03) 6331 7106
Telefax: (03) 6334 6414
E-mail: tas@hafele.com.au

Freecall 1800 806 307 for all our customers

in country regions

Melbourne Design Centre

Level 1, 75-77 Flinders Lane, Melbourne VIC 3000

Telephone: (03) 9212 2000
Telefax: (03) 9652 3701
E-mail: info@hafele.com.au

Sydney Design Centre

17-19 Pyrmont Bridge Road, Pyrmont NSW 2009

Telephone: (02) 8788 2200
Telefax: (02) 8788 2201
E-mail: nsw@hafele.com.au

Brisbane Design Centre

1 Breakfast Creek Road, Newstead QLD 4006

Telephone: (07) 3344 1533
Telefax: (07) 3253 3701
E-mail: qld@hafele.com.au

Newcastle Design Centre

Unit 1, 47 Bolton Street, Newcastle NSW 2300

Telephone:(02) 8788 2200
Telefax: (02) 8788 2201
E-mail: nsw@hafele.com.au

www.hafele.com



Hawa AG CH-8932 Mettmenstetten Switzerland

Tel. +41 44 767 91 91 Fax +41 44 767 91 78 www.hawa.ch

