

Smarter, Easier, Faster,

# 5 GOOD REASONS FOR CHOOSING



## 1. 50 YEARS OF EXPERTISE

The Saniflo Group as inventor, designer and manufacturer of small bore sewage macerator and grey water pumps, has been at the forefront of sanitary appliances for over 50 years.

Originating in France, it wasn't long before Saniflo had established a market place in many locations across the globe. With distribution spanning across more than 25 countries worldwide, we are now the leading brand of small bore sanitary macerators and pumps.

Saniflo's primary area of investment is it's Research & Development department where each year dozens of engineers develop tomorrow's products today. We strive to constantly simplify our products so that installation remains hassle free, and guarantee optimum quality in every product we produce.

# BEFORE

#### 2. QUALITY

Two year warranty and compliance with standards

Saniflo pumps and macerators are manufactured in France, and comply with the new European and International standards now in force. (EN 12050-3, EN 12050-2 and EN 12050-1). Our manufacturing facility is quality certified to ISO 9001:2000 (issued by AFAQ, the French Quality Certification Association).

All Saniflo pumps also comply with Australian and New Zealand standards.

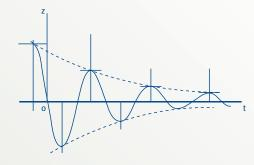
## 3. EASY INSTALLATION

A Saniflo macerator provides the ideal solution for installing sanitary appliances almost anywhere without having to engage in major restructural work. Our macerating and grey waste water pumps allow you to install full kitchen, bathroom and laundry facilities where it is impossible to do so using traditional plumbing methods (eg remote from the drain, in basements etc).

We have designed our pumps to be simple to install and service, however correct installation should be undertaken by a qualified installer to ensure compliance with standards.

## 4. QUIETER BY DESIGN

Due to motors now being fitted on resilient mounts that absorb the resonant vibrations when the equipment is operating. This means that the noise levels transmitted are very low



A Saniflo installation is almost maintenance free (apart from descaling which may be needed depending on water hardness levels). Our macerators should only be used for evacuation of normal WC waste, toilet papers and household WC cleaners.

Items such as cotton wool, sanitary products, wet wipes, hard objects, paints, oils, solvents and other chemicals should not be evacuated through the Saniflo units as they may damage the unit.

#### 5. PEACE OF MIND

Via our network of subsidiaries and exclusive distributors, Saniflo provides After-Sales Service in all countries where our macerators and pumps are sold.









# WHAT IS A MACERATOR?

A macerator finely shreds waste materials through the high-speed rotation of cutting blades in a confined container. This process takes around 25 seconds. The waste is discharged through small bore 20-25mm pipes.

The pump is powerful enough to move the waste up to 8 metres vertically, or 100 metres horizontally, or a lesser combination of both, depending upon the model being used.

As the discharge pipes are significantly smaller than traditional drainage pipes they can be easily concealed within wall cavities and ceiling voids.

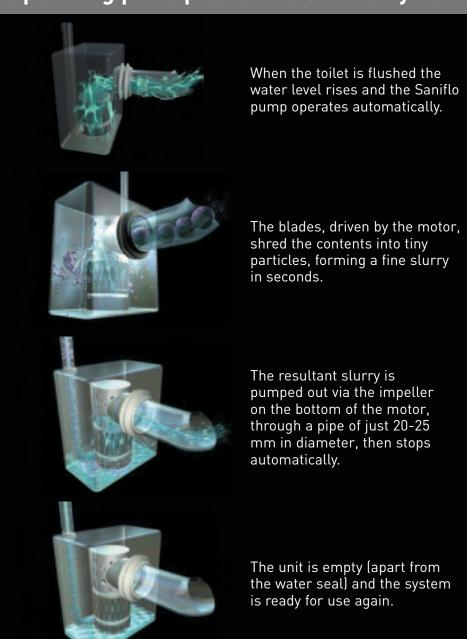
Significant work has been undertaken to improve hydraulic efficiency and reduce noise so that macerator pumps in operation are almost imperceptible.

Their conception is a major technological improvement, based on their efficient macerating system and quietness of operation.

Grey water pumps operate similarly, however they do not include macerator blades.



## Operating principles of the Saniflo system



## **INDEX**

## MACERATING PUMPS

SANITUP	4
SANI <b>PRO</b>	5
SANI <b>PACK</b>	6
SANI <b>SLIM</b>	7
SANI <b>PLUS</b>	8
SANI <b>BEST</b>	9
SANI <b>COMPACT NEW</b>	10
SANICUBIC	11

## **GREY WASTE**WATER PUMPS

SANI <b>SHOWER</b>	13
SANI <b>VITE</b>	14
SANI <b>SPEED</b>	15
SANICOM	16
SANI <b>CONDENS</b>	17
SANIALARM	18
INSTALLATION TIPS	19

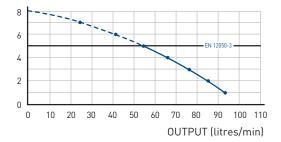
## **possible connections**WC, vanity basin

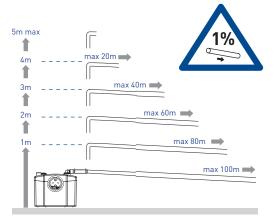
- pumping height
  Up to 5m
- horizontal pumping distance Up to 100m
- recommended waste pipe diameter

20mm PVC or 20-25mm CU

- normal operating temp 35°C and max 45°C
- electrical power supply 220-240V/50Hz
- motor power rating 550W
- measurements (w x h x d) 330 x 305 x 219mm
- accessories factory pre mounted non return valve (supplied) can be equipped with SaniAlarm

#### HEIGHT (m)





Increase size of horizontal run by one pipe size after 10m

#### www.saniflo.com.au









SANIPRO has a more powerful motor that can lift waste up to 5m or horizontally up to 100m.

Perfect for installing a toilet, vanity basin and shower.

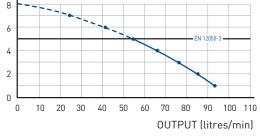


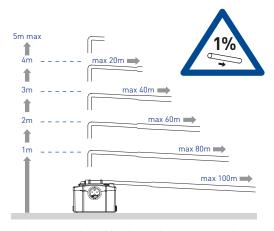
- **possible connections**WC, vanity basin, shower, bidet
- pumping height
  Up to 5m
- horizontal pumping distance
  Up to 100m
- recommended waste pipe diameter

20mm PVC or 20-25mm CU

- normal operating temp 35°C and max 45°C
- electrical power supply 220-240V/50Hz
- motor power rating 400W
- measurements (w x h x d) 413 x 305 x 233mm
- accessories
  factory pre mounted non return
  valve (supplied)
  can be equipped with SaniAlarm







Increase size of horizontal run by one pipe size after 10m

Wall hung WC, vanity basin, shower, bidet

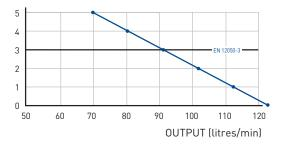
- pumping height Up to 4m
- horizontal pumping distance Up to 40m
- recommended waste pipe diameter

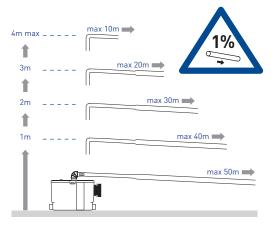
20mm PVC or 20-25mm CU

- normal operating temp 35°C and max 45°C
- electrical power supply 220-240V/50Hz
- motor power rating 400W
- measurements (w x h x d) 437 x 282 x 120mm
- accessories factory pre mounted non return valve (supplied)

can be equipped with SaniAlarm

#### HEIGHT (m)

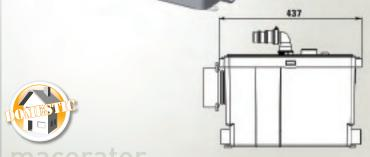




Increase size of horizontal run by one pipe size after 10m

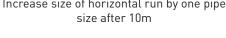


Coming in at a remarkable 120mm depth, SANIPACK has been designed to be integrated directly into the wall in order to install full bathroom facilities in a very discreet way.









SA 90
SANISLIM®

SANISLIM has been designed to accommodate today's slimline sanitary ware, and will take the waste from a WC, vanity basin, shower and bidet up to a height of 4 metres.



- **possible connections**WC, vanity basin, shower, bidet
- pumping height
  Up to 4m
- horizontal pumping distance
  Up to 40m
- recommended waste pipe diameter

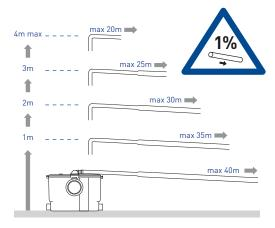
20mm PVC or 20-25mm CU

- normal operating temp 35°C and max 45°C
  - electrical power supply 220-240V/50Hz
- motor power rating 420W
- measurements (w x h x d) 447 x 270 x 131mm
- accessories factory pre mounted non return valve (supplied) can be equipped with SaniAlarm

HEIGHT (m)

6
5
4
3
2
1
0
0 10 20 30 40 50 60 70 80

OUTPUT (litres/min)



Increase size of horizontal run by one pipe size after 10m

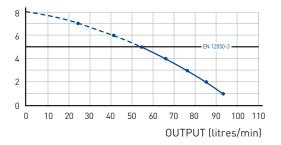
WC, vanity basin, shower, bath, bidet

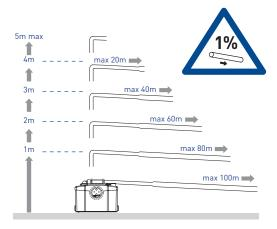
- pumping height
  Up to 5m
- horizontal pumping distance Up to 100m
- recommended waste pipe diameter

20mm PVC or 20-25mm CU

- normal operating temp 35°C and max 45°C
- electrical power supply 220-240V/50Hz
- motor power rating
  400W
- measurements (w x h x d) 512 x 305 x 234mm
- factory pre mounted non return valve (supplied)
  can be equipped with SaniAlarm

#### HEIGHT (m)

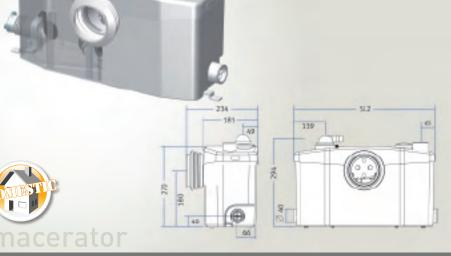




Increase size of horizontal run by one pipe size after 10m

SANIPLUS is a high capacity unit that will enable you to install a full bathroom and pump the waste away up to 5 metres vertically or up to 100 metres horizontally.

It's durable motor will enable long term and reliable running.

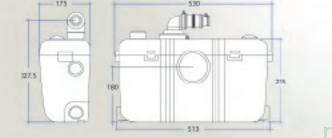




SANDBEST®

SANIBEST has been engineered to handle more intensive use in either commercial or domestic situations.

SANIBEST is able to accept up to four inlets, making it ideal for use in restaurants, bars, public laundries or full scale domestic renovations.



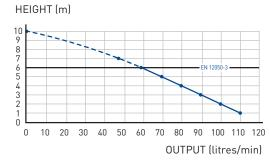
- **possible connections**WC, vanity basin, shower, bidet
- pumping height
  Up to 6m
- horizontal pumping distance Up to 100m
- recommended waste pipe diameter

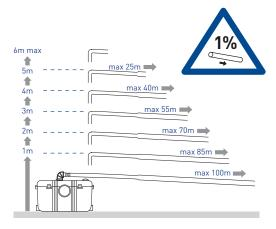
20mm PVC or 20-25mm CU

- **normal operating temp** 50°C and max 65°C for 2 mins
- electrical power supply 220-240V/50Hz
- motor power rating 750W
- measurements (w x h x d) 529 x 298 x 172mm
- accessories

   factory pre mounted non return valve (supplied)
   can be equipped with SaniAlarm







Increase size of horizontal run by one pipe size after 10m

WC, vanity basin

pumping height Up to 3m

- horizontal pumping distance Up to 30m
- recommended waste pipe diameter

25mm PVC or 32mm CU

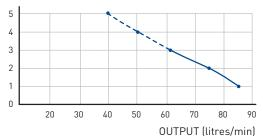
- normal operating temp 25°C and max 35°C
- electrical power supply 220-240V/50Hz
- motor power rating 800W
- measurements (w x h x d) 390 x 445 x 430mm
- accessories
  removable non return valve
  (supplied)
  toilet seat supplied

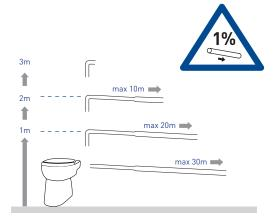
fixing kit supplied

#### plumbing

Sanicompact is connected directly to the water supply and is operated by a push button

#### HEIGHT (m)







## SARICOMPACT®

SANICOMPACT is a cisternless 2 in 1 solution that allows you to lift waste from a WC as well as a vanity basin. It has been designed to focus on space and comfort, in situations where there may previously be none.





## SANICUBIC®

Equipped with 2 powerful motors, SANICUBIC can remove waste from several appliances - WC, shower, bath, washing machine, dishwasher, multiple urinals and more.

This clever unit has multiple inlets with various diameters, and also comes with two alarms (one mounted on the unit, one remote).





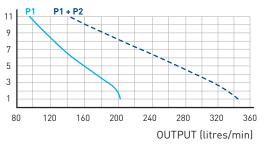


- possible connections multiple WC's, waste waters from kitchen, bathroom and laundry
- pumping height Up to 11m
- horizontal pumping distance Up to 100m
- inlet diameter 100/110mm for toilets 40/50mm for waste waters
- recommended waste pipe diameter

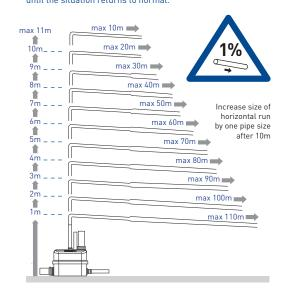
40mm PVC or 50mm CU

- normal operating temp 35°C and max 70°C
- electrical power supply 220-240V/50Hz
- motor power rating 2 x 1500w
- measurements (w x h x d) 557 x 408 x 491mm
- accessories non return valve (supplied) control panel on unit remote wireless alarm panel (supplied)

#### HEIGHT (m)



Example: Pump P1 is operating normally. It discharges 160 L/min at a pumping height of 5m. If pump P1 shows any signs of weakness or if the waste water inflow is too great, pump P2 starts up. The output is then increased to about 275 L/min, until the situation returns to normal.



## SMARTER. EASIER. FASTER.

# **RENOVATIONS**

## SANIF



- ENSUITE SHOWER ROOMS
- UNDER STAIRS POWDER ROOMS
- LOFT OR ATTIC CONVERSIONS
- GRANNY FLATS

- GARAGE CONVERSIONS
- TEMPORARY BUILDINGS
- BARS/CLUBS AND PUBS
- REST HOMES

- LAUNDRIES
- OFFICE KITCHENETTES
- MULTIPLE WASTE OUTLETS
- RESTAURANTS/CAFE'S

## THE SANIFLO GREYWATER RANGE


Grey waste water is produced from general domestic and office processes such as dish or glass washing, bathing and laundry duties.

Our grey waste water pump range is ideal for renovating either your home or office, as each pump allows you to install facilities such as kitchens or kitchenettes, laundries, and even shower and wash facilities almost anywhere you choose, even if it's remote from or below the existing sewer line.

With the ability to pump grey waste water without the need to rely on traditional gravity fed plumbing methods, you won't need to core cut concrete, or interrupt your neighbours in an office or apartment situation, as waste lines can be concealed in wall cavities and ceiling voids.

## SANISHOWER®

Low profile design enables the SANISHOWER to be integrated under a shower tray or even discreetly into furniture.

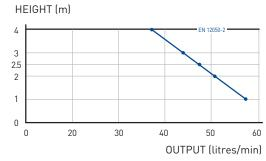


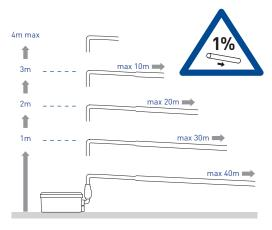


- **possible connections** shower, vanity basin, bidet
- pumping height
  Up to 4m
- horizontal pumping distance
  Up to 40m
- recommended waste pipe diameter

20mm PVC or 20-25mm CU

- normal operating temp 35°C and max 45°C
- electrical power supply 220-240V/50Hz
- motor power rating 250W
- measurements (w x h x d) 315 x 145 x 165mm
- accessories factory pre mounted non return valve (supplied)





Increase size of horizontal run by one pipe size after 10m

dishwasher, washing machine, sink, shower, vanity basin, bath, bidet

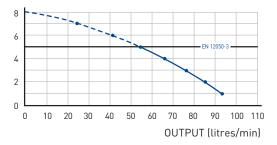
- pumping height Up to 5m
- horizontal pumping distance
  Up to 50m
- recommended waste pipe diameter

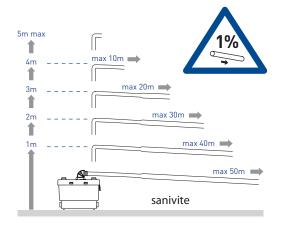
25mm PVC or 32mm CU

- **normal operating temp** 55°C and max 70°C for 2 mins
- electrical power supply 220-240V/50Hz
- motor power rating
  360W
- measurements (w x h x d) 373 x 350 x 185mm
- accessories factory pre mounted non return valve (supplied)

can be equipped with SaniAlarm

#### HEIGHT (m)

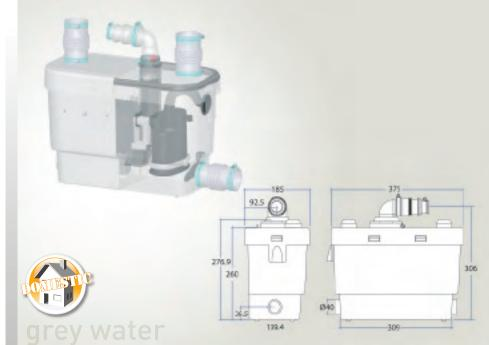




Increase size of horizontal run by one pipe size after 10m



SANIVITE is the perfect solution for installing a complete kitchen or laundry at ground level or below in a basement.

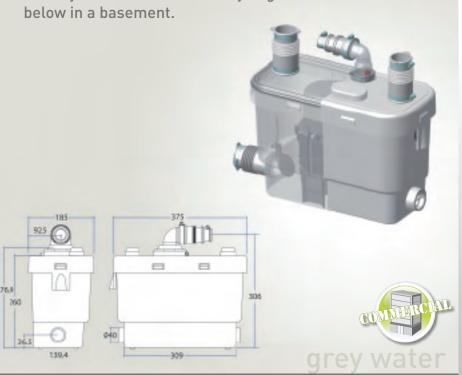




**SA 101** 

## SANISPEED®

SANISPEED is the perfect solution for installing a heavy-use kitchen or laundry at ground level or below in a basement





#### possible connections

dishwasher, glasswasher, washing machine, sink, shower, vanity basin, bath, bidet, coffee station

## **pumping height**Up to 7m

- horizontal pumping distance
  Up to 70m
- recommended waste pipe diameter

25mm PVC or 32mm CU

## **normal operating temp** 65°C and max 90°C for 2 mins

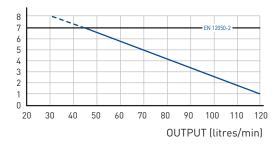
- electrical power supply 220-240V/50Hz
- motor power rating 350W
- measurements (w x h x d) 373 x 350 x 185mm

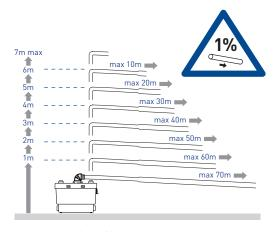
#### accessories

factory pre mounted non return valve (supplied)

can be equipped with SaniAlarm

#### HEIGHT (m)





Increase size of horizontal run by one pipe size after 10m

possible connections

multiple sinks, coffee stations, commercial kitchens, dishwashers, glasswashers, washing machines

pumping height

Up to 8m

- horizontal pumping distance
  Up to 80m
- recommended waste pipe diameter

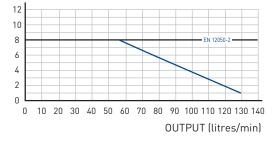
25-32mm PVC or 32-40mm CU

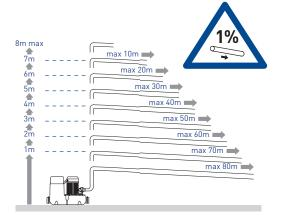
- normal operating temp 65°C and max 90°C for 2 mins
- electrical power supply 220-240V/50Hz
- motor power rating
- measurements (w x h x d) 490 x 330 x 230mm
- accessories

factory pre mounted non return valve (supplied)

possiblilty of fitting an external alarm


#### HEIGHT (m)





Increase size of horizontal run by one pipe size after 10m





8 60

## SANICONDENS®

SANICONDENS PLUS flushes away condensates from condensing boilers and air conditioners, while the SANICONDENS BEST evacuates and neutralises acidic concentrates from oil and gas boilers.





possible connections

Condensing Boiler, Air Conditioners, Refridgerators

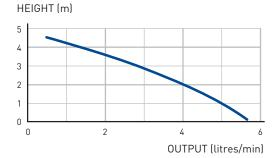
- pumping height Up to 4m
- horizontal pumping distance Up to 45m
- recommended waste pipe diameter

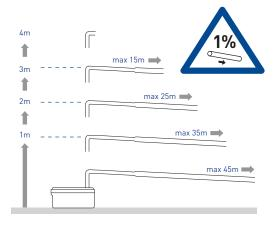
10mm supplied

- normal operating temp 35°C and max 80°C for 2 mins
- electrical power supply 220-240V/50Hz
- motor power rating
- measurements (w x h x d) Condens Plus: 277 x 146 x 160mm

Condens Best: 279 x 254 x 160mm

accessories non return valve, wall fixing kit, 2 inlet adaptors, connection for an alarm, 2m of electric cable, 6m of drainage pipe





Increase size of horizontal run by one pipe size after 10m



## SARIALARM

The Sanialarm is the fruit of several months of research by the Saniflo engineering department which reflects our policy of continual product improvement across the range.

Occasional power failures, or a build up of limescale deposits in older units (that are not regularly descaled) will cause a surcharge of water in the unit.

To deal with such unforeseen problems, the Saniflo solution is to provide an immediate warning to stop using the unit and rectify the problem.

Sanialarm has a level pressure switch that triggers an alarm fixed to the top of the Saniflo unit if the volume of water exceeds the maximum allowed level. The alarm then emits a continuous sound at 80dB (close to the unit), until it is switched off and the problem rectified.

Sanialarm is battery operated and can be fitted on all models in the adaptable Saniflo macerator range, including Sanispeed and Sanivite.

Sanialarm is easy to install.

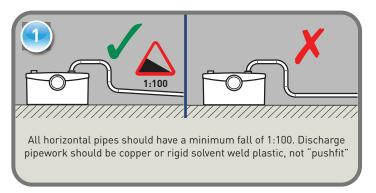


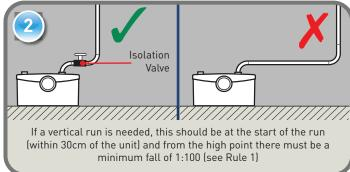
Sanialarm is available as an option on all models shown as indicated within this catalogue.

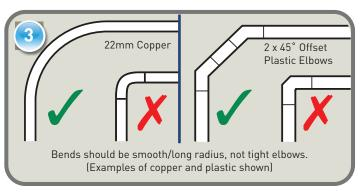


## 10 GOLDEN RULES FOR CORRECT INSTALLATION

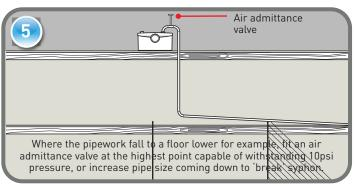
Detailed installation instructions accompany every product

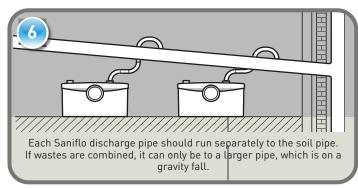


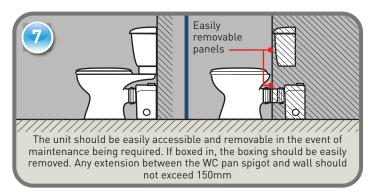


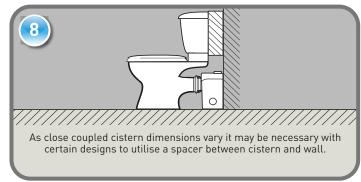




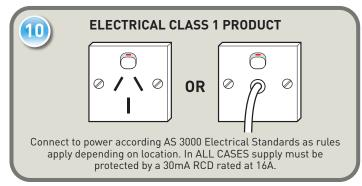












## SANIFLO



### **Australia**

Postal: PO Box 5112, Pinewood VIC 3149

Sales Office: Unit 7, 15 Howleys Rd, Notting Hill VIC 3168

Ph: (03) 9543 3891 Fax: (03) 9543 6851

email: info@saniflo.com.au www.saniflo.com.au

#### **New Zealand**

**Lectro Marketing Ltd** 

**Postal:** PO Box 1520, Auckland NZ **Ph:** (09) 6243 977 **Fax:** (09) 6243 976

email: info@saniflo.co.nz www.saniflo.co.nz







