Bradford<sup>™</sup> spacerX<sup>™</sup>

## Fastest Roof Spacer for Concealed Fixed Roofs

FASTEN CLIP AND SPACER DIRECTLY TO THE PURLIN WITH ONLY 3 SCREWS

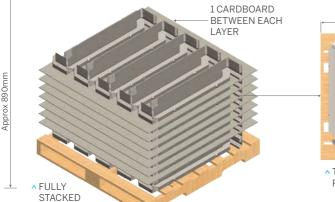
> Patented Technology

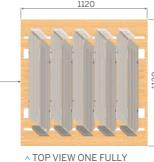


# Why is SpacerX the Fastest Roof Spacer for Concealed Fixed Roofs?

#### Less Crane Lifts onto the Roof and Easier to Carry off the Pallet

SpacerX is compact for storage and delivers more lineal metres LINEAL METRES PER PALLET of spacer per pallet than any other system on the market. Lightweight and compact, without any cardboard packaging, SpacerX can be effortlessly carried for laying onto the roof.





Sizes

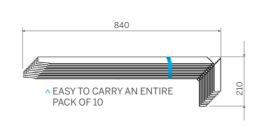
≤80mm

≥110mm

630

630

PACKED LAYER



336

336

Aldeck

280

280

J-Clip

425

338

#### **Only 3 Screws to Fasten Clip and Spacer Directly to the Purlin**

### 250

SpacerX can be fastened to the purlin along with the concealed clip with 1 set of screws altogether, requiring around half the number of fasteners compared to other concealed roof systems on the market. SpacerX is also versatile and can accommodate 8 concealed fixed roofing profiles:

- Apex Apdeck 700
- Fielders KingKlip<sup>®</sup>
- Lysaght Klip Lok 700 hi-strength®
- Metroll Metlok<sup>®</sup> 700
- Revolution Roofing<sup>®</sup> Revklip 700
- Steeline LokDek
- Stramit Speed Deck Ultra<sup>®</sup>
- Stratco TopDek<sup>®</sup> 700

START BLOCKS CAN ALSO BE ADDED MID-BAR TO INCREASE LOAD CAPACITY



200

150

100

50

0

WIDTH OF SPACER WILL SUIT PURLINS C150 OR Z150 AND WIDER



#### **Quickly Connects and Self-Aligns**

SpacerX Ashgrid Roof Razor™ Roof Rack®

216

216

403

345


No clipping or locking required to securely and quickly connect spacer bars. SpacerX can be inserted easily into the previous bar to connect, and will always self-align to previous bar.

▲ EASY TO CONNECT AND SELF-ALIGNS

#### Vertical, Centre Fix on **Top Face for Fasteners**

PALLET

Pre-punched holes and slots are centred on the top profile, which means direct access for the drill, and the fastener can be fixed directly to the purlin at no angles and reduce risk to miss the purlin.

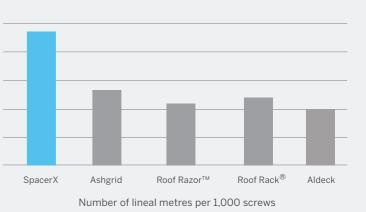


AND CLIP KEEP THE FASTENER IN PLACE



NO NEED TO SHORTEN THE SPACER TO FINISH THE ROOF


#### **FASTENER COMPARISON**



	SpacerX	Ashgrid	Roof Razor™	Roof Rack®	Aldeck
Fasteners per lineal metre*	4.3	7.6	9.3	8.6	10

\* Based on manufacturer's instructions for installation of non-cyclonic systems

DIRECT ACCESS FOR THE DRILL - VERTICAL CENTRE FIX FOR FASTENERS



STARTING POINT TAB TO ALIGN AND HOLD THE CONCEALED ROOF CLIP IN PLACE PRIOR TO FASTENING

> AVAILABLE IN 4 HEIGHTS TO ACHIEVE THE REOUIRED BCA TOTAL ROOF SYSTEM R-VALUE

#### **Fast Start and Fast Finish**

Starting a run of SpacerX is easy with custom designed Start Blocks that can be quickly lined up and aligned to the roof sheet line, even non-parallel fascia roofs. Finishing is also easy as SpacerX can just be over-lapped without the need to shorten spacers with a grinder to finish the roof.

Please note that all the comparisons detailed in this document have been prepared by CSR Bradford only and are based on CSR Bradford's dge of roofing insulation and roof spacer system products, as well as product information available from product brochures/website (Correct as at 01/03/2018)

## **Product Selector**

#### SPACERX PRODUCT DETAILS - PACK

SpacerX Height (mm)	Application	To suit Anticon	Length per bar (mm)	Qty per Pack	Lineal meters per Pack	Weight per Pack (kg)	Product code
40	Non-Cyclonic & Cyclonic*	Anticon 60	700	10	7	9.3	176897
60	Non-Cyclonic & Cyclonic*	Anticon 80	700	10	7	9.6	176898
80	Non-Cyclonic & Cyclonic*	Anticon 100 / 100HP / 110	700	10	7	9.8	176899
120	Non-Cyclonic & Cyclonic*	Anticon 130 / 140 / 145	700	10	7	10.2	176900

\* Please contact Bradford for load tables.

#### SPACERX PRODUCT DETAILS - PALLET

SpacerX Height (mm)	Number of packs per full pallet	Total pallet weight^ (kg)	Total lineal metres per pallet
40	100	960	700
60	100	985	700
80	90	912	630
120	90	948	630

^ Total weight - includes pallet weight & packaging – approximately 30kg

#### SPACERX START BLOCKS

SpacerX Start Blocks are required to start the first SpacerX bar. One start block is required per purlin run. Each start block requires 2 tek screws to be secured, i.e. (12-14 x 30mm tek screws).

Start Block Height (mm)	Application	To suit SpacerX Height (mm)	Qty per Ctn	Weight per Carton (kg)	Product code
40	Non-Cyclonic & Cyclonic*	40	10	0.6	177185
60	Non-Cyclonic & Cyclonic*	60	10	1.0	177186
80	Non-Cyclonic & Cyclonic*	80	10	1.4	177187
120	Non-Cyclonic & Cyclonic*	120	10	2.3	177188

\* Please contact Bradford for load tables.

#### FASTENERS RECOMMENDATION

Fastener coating system should meet AS 3566 Class 3 or AS 3566 Class 4, please refer to roof cladding manufacturers' requirements for more information.

SpacerX Height (mm)	Minimum fastener length <sup>†</sup> (mm)	No. of Fasteners per spacer & clip combined	Fastener Gauge
40	68	3	#12 to #14
60	90	3	#12 to #14
80	110	3	#12 to #14
120	150	3	#12 to #14

+ Measured from under the head to the tip of the drill point

#### WANT TO KNOW MORE?

A comparative study was conducted by CSR Bradford to compare the installation time required to install the SpacerX system against four other roof spacer systems in the market; Ashgrid, Roof Razor<sup>™</sup>, Roof Rack<sup>®</sup> and Aldeck. All systems were installed as per the manufacturer's recommendations for a metal roof with concealed fixed roof cladding in a controlled environment on a total roof area of 96m<sup>2</sup> with pre-installed safety mesh and insulation.



Watch the SpacerX comparison time lapse story on YouTube by searching:

Fastest Roof Spacer for Concealed Fixed Roofs with Bradford SpacerX



Find us on Facebook by searching: CSR Bradford



Search YouTube: "Fastest Roof Spacer for Concealed Fixed Roofs with Bradford SpacerX"

#### For more information call 1300 850 305 or visit spacerX.com.au



CSR Bradford Locked Bag 1345 North Ryde BC NSW 1670 bradfordinsulation.com.au

CSR Bradford is a business division of CSR Building Products Limited ABN 55 008 631 356 The contents of this brochure are copyright protected and may not be reproduced in any form without prior written consent of CSR Bradford. Recommendations and advice regarding the use of the products described in this brochure are to be taken as a guide only, and are given without liability on the part of the company or its employees. We reserve the right to change product specifications without prior notification, please refer to the CSR Bradford website for the latest revision of this document prior to use. The purchaser should independently determine the suitability of the product for the intended use and application.

