


OPTICA

operable wall systems

GLYDE-Beautiful in form. Reliable in function.



GLAZED ACOUSTIC OPERABLE WALL SYSTEMS

GLYDE® Architectural Acoustic Systems presents Optica™, a range of acoustic wall systems that feature an unmatched level of design, performance, and operation at a friendly price. Our team of experts will support you in achieving your project requirements with a beautiful and compliant operable glazed acoustic wall.

Sleek and easy to use, Optica transfers light while controlling sound. Optica's smart design features include acoustic performance, autodrop bottom seals, narrow sight lines, low profile retractable seal carriers, a narrow expander panel or expanding jamb options, and DDA compliant doors. Standard Optica panels are also available in board construction.

Trusted experts

A brand of Aluminium Industries of Australia (Ai), GLYDE products benefit from Ai's more than 20 years' experience in the development and manufacture of architectural door and window systems in Australia.





SHARE LIGHT, CONTROL SOUND

Choose Optica acoustic wall systems to create flexible working or learning spaces that maximise visual connectivity while controlling sound.

Optica allows more natural light into interior spaces. Research indicates natural light in corporate and learning environments can improve productivity, and mental and physical wellbeing, while supporting engagement and collaboration.

Optica systems incorporate several features that deliver performance not previously attainable for projects with a mid-level budget:

- narrow sight-lines of stiles allow for greater glass size and visibility
- industry leading low profile retractable seal carriers of 120mm
- a narrow expander design allows for all the panels in the wall to be glazed

Panel construction

- Glass: For maximum visual connection and transfer of light.

 Recommended glass type depends on acoustic requirements.
- Board: Panels accommodate pin board, whiteboard, and laminate finishes, increasing flexibility of use and integration into the space.

Acoustic performance

- Experts in acoustics, glass, and aluminium, GLYDE designers have engineered Optica for increased performance and functionality.
- The Optica systems are fully certified with independent testing being completed by CSIRO, in-line with AS/NZ 150 717.1-2004.
- Optica systems come in a range of acoustic (Rw) solutions to suit your requirements.

Acoustic Rw rating

G	В
44	46
45	47
47	49
48	50
49	

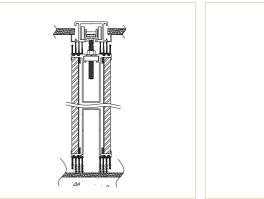


auto-drop bottom seals

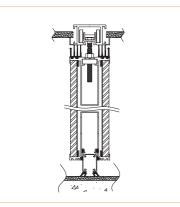
SMARTER OPERATION

Optica revolutionises glazed acoustic operable walls with our auto-drop bottom seals. These seals allow Optica panels to glide smoothly, while eliminating manual operation required by traditional retractable seals. Optica seals will automatically drop when locating panels into position.

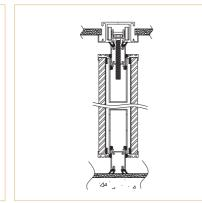
Seal options & configurations



fixed top & bottom seals



retractable bottom seals, incorporating fixed top seals



retractable top & bottom seals (pending)



easy to open & close

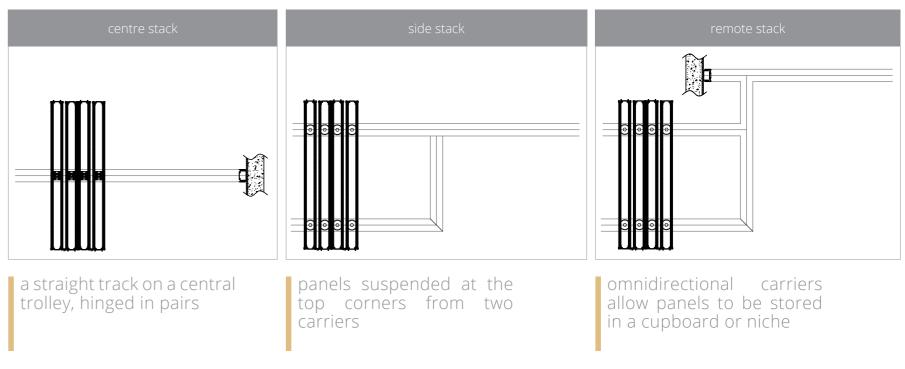




Australian designed & built

Track layout

Optica accommodates three choices for stacking of panels to the side when opening:



^{*}Please note: for alternative stack arrangements, please contact a GLYDE representative. We will be happy to assist you.

Closures

- Door: full height door, jamb hung, panel hung
- Expanding portal: expanding mechanism fitted to last panel located at stacking end
- Expanding jamb: expanding mechanism fitted to jamb (used for glass walls if door closure not required)

Compliance

Be confident with Optica.

Navigating regulatory
guidelines can challenge the
most experienced architect.
GLYDE's specification team
works with you to ensure
Optica systems comply
with project requirements,
including DDA accessibility
and acoustic performance.

Customer support



of technical design and specification support to ensure Optica systems meet the needs of the end user, look great, and perform even better. GLYDE team members are experienced, knowledgeable, and available to help.

Reliability



Using locally sourced components ensures we can deliver Optica in full, on time, every time. GLYDE is Australian designed, Australian owned, and Australian manufactured. Our on-site capabilities include extrusion, powder coating, and fabrication.

Integrate glazed acoustic walls & sliding doors



GLYDE provides a resolved product range by combining Optica acoustic walls with GLYDE acoustic sliding doors. Specifying both performance systems in a single project creates flexibility and multifunctional spaces.

OPTICA SPECIFICATION MATRIX

GLY DE-

Select one option from each section

Code Options		Options	Description	Example			
Panel Con- struction	G	Glass	Glass type based on acoustic requirements	G	47	С	Ę
struction	В	Board	Will accommodate pin board, whiteboard, and laminate finishes				
	44	Glass Rw44	NOTE:		RS1 sp		
	45	Glass Rw45		1. Glass operable v			
Acoustic Rw Rating	47	Glass Rw47	Glazed Acoustic walls provide a visual connection between rooms which reduces some dependency on high acoustic specifications. Solid walls require higher acoustic specifications when compared to the glazed systems.		2. Rw47 3. Centre stack 4. Expanding jamb 5. Retractable bottom		
	48	Glass Rw48					
	49	Glass Rw49					
	46	Board Rw46		5. Retra	actable	botton	i Se
	47	Board Rw47	 As a guideline, we recommend: Rw44 - 47 for GLAs in schools and standard Meeting Rooms Rw47 - 50 for Boardroom applications and Music rooms 				
	49	Board Rw49			y ·		
	50	Board Rw50	All GLYDE panels are 100mm thick.	As Bb Gt Dd	, " 		ı
	С	Centre stack			Le FF Gg Hh LJ KK LI Min Nn Oo Po Go		
Track	S	Side stack	Contact GLYDE for alternative stack designs outside of the standard configurations.	te St Te Ua WV			Ш
Layout	R	Remote stack		We Xx Yy Zz			ı
Closures	D	Door	Full height door - hinged off jamb or adjacent panel (some limits may apply for this configuration)				ı
	EP	Expanding portal	Expanding mechanism fitted to the last panel				ш
	EJ	Expanding jamb	Expanding mechanism fitted to the jamb (recommended for glass panels if door dosure not required)			IE	111
Seals	FS	Fixed seals	Top and bottom		C		3
	RS1	Retractable bottom seals	Incorporating fixed top seals				
	RS2	Retractable top & bottom seals	Option pending - please contact GLYDE for timeline of availability				

OPTICA operable wall systems GLYDE-Beautiful in form Refiable in function glydearchitectural.com.au | glydesales@alumind.com.au GLYDE Architectural Acoustic Systems is a brand of Aluminium Industries of Australia | aluminiumindustries.com