

DECORMETL

DECORATIVE PANELS


CONTENTS	
DecorMetl in Use	02
Profile Options	06
Finishes	08
Substrates	08
Recommended Fixing Method	09
Compliance	11
Build Your Specification	12


DecorMetl is a sophisticated and contemporary ceiling solution with high-end visual appeal and excellent acoustic performance.


Available in a variety of powder-coat or woodgrain finishes, including industrialstyle metallics and natural looking woodgrains, DecorMetl is a suitable ceiling solution to pair with other products such as natural timber walling.

The DecorMetl ceiling range can conceal the grid in all directions for a seamless finish. It is robust, has a Group 1 fire rating and suitable for a huge range of applications.





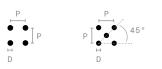





ST FRANCIS CATHOLIC COLLEGE JDH ARCHITECTS

DECORMETL OPTIONS

A = 600 X 600MM & 600 X 1200MM - LAY-ON AND SNAP-ON B = 600 X 1800MM & 600 X 2400MM - KING-SIZE PANELS

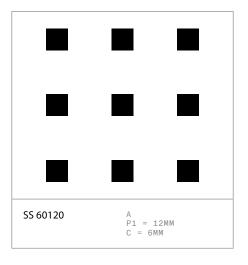


01— PROFILE




			\bullet
		${ \bullet }$	
			\bullet
RS 60100		B = 10MM = 6MM	

SS 4080		A P = 8 C = 4		



© DECOR SYSTEMS 2023

RES 60170	A P = 17MM W = 7MM L = 60MM




02— FINISHES

We have a large range of finishes available for DecorMetl and we are constantly optimising the range by adding and removing options. Please visit the finishes section on our website for the most up to date collection.

View Finishes Online

03— SUBSTRATES



01 Aluminium

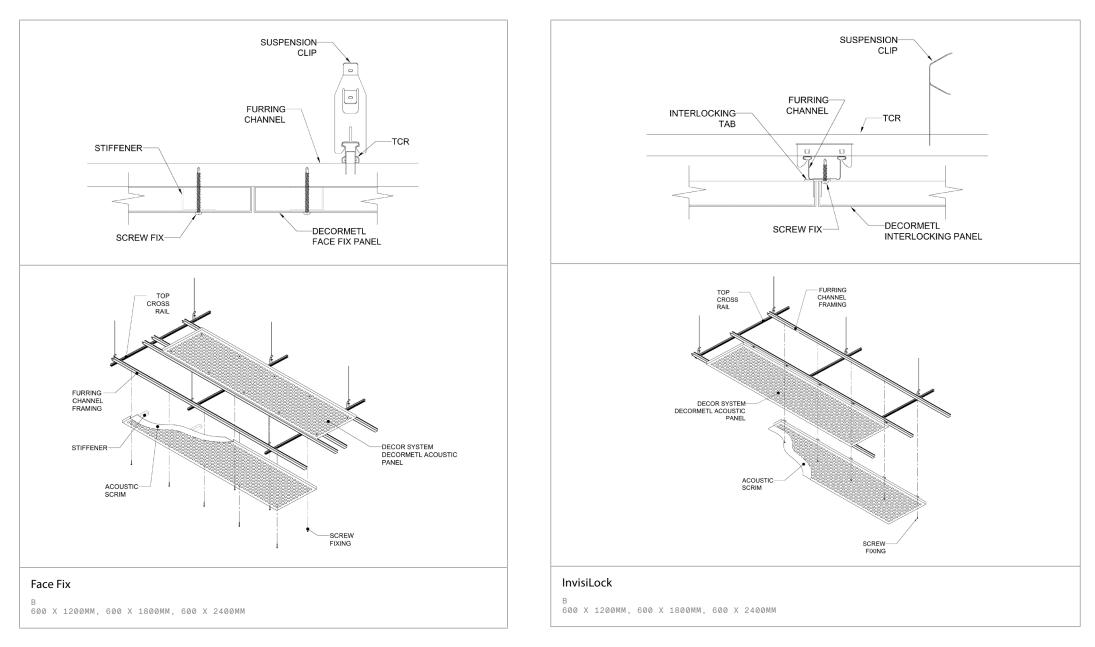


02 Steel



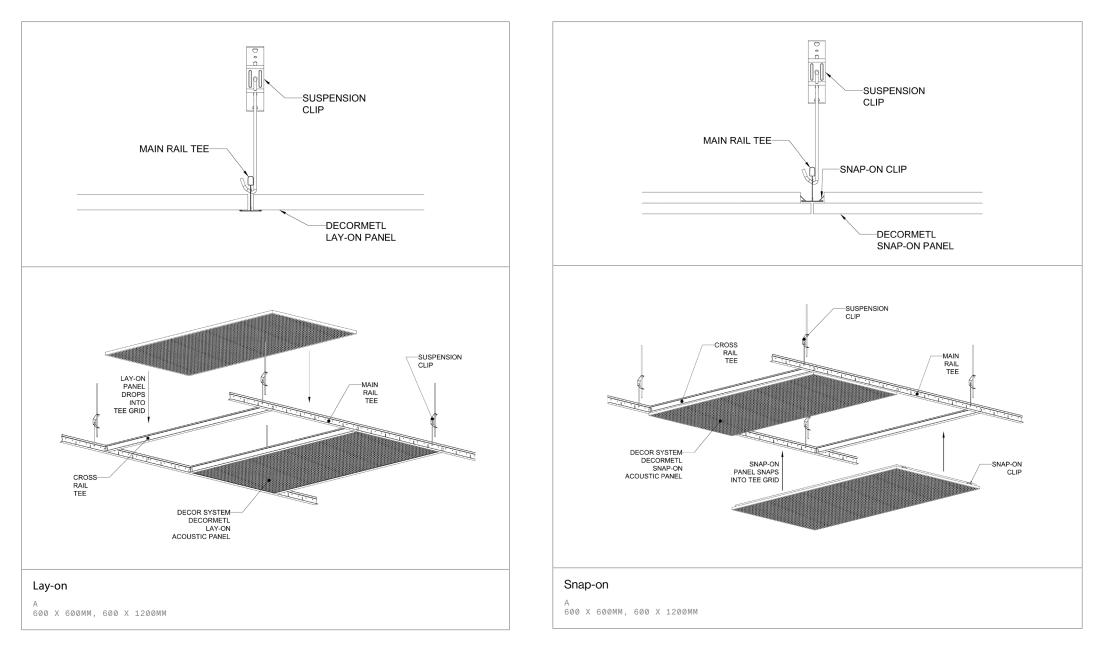
03 Stainless Steel

04— RECOMMENDED FIXING METHOD FOR FURRING CHANNEL



View the installation guidelines for each fixing system on online: decorsystems.com.au

04— RECOMMENDED FIXING METHOD FOR T-GRID



View the installation guidelines for each fixing system on online: decorsystems.com.au

05— COMPLIANCE



View Certificates Online

DECORMETL -BUILD YOUR SPECIFICATION

Complete the table and use the details in your project specification.

DECORMETL	SUPPLIER	DECOR SYSTEMS - PH: 1800 835 035	
(CHOOSE A PROFILE FROM THE LIST ABOVE)			
(CHOOSE A FINISH FROM THE LIST ABOVE)			
(E.G. AMERICAN OAK)			
(CHOOSE A FIXING METHOD FROM THE LIST ABOVE)			
YES	NO		
DECORMETL COMES WITH A GROUP 1 FIRE RATING.			
(ANY EXTRA INFORMATION YOU	WOULD LIKE TO ADD?)		
-	(CHOOSE A PROFILE FROM THE (CHOOSE A FINISH FROM THE (E.G. AMERICAN OAK) (CHOOSE A FIXING METHOD FR YES DECORMETL COMES WITH A GR	(CHOOSE A PROFILE FROM THE LIST ABOVE) (CHOOSE A FINISH FROM THE LIST ABOVE) (E.G. AMERICAN OAK) (CHOOSE A FIXING METHOD FROM THE LIST ABOVE) YES	

Panels should be allowed to acclimatise on site for at least five days before installation. Decor Systems certificate # (Contact your Decor Systems project consultant for your individual project number) to be supplied upon completion. Panel installation to be as per manufacturer's instructions and AS/NZS 2785. - Installation to be done by an approved ceiling and partition contractor. Product guarantee to be 99 years as per Decor Systems guarantee. Please contact Decor Systems for your project specific completion number.



DECORSYSTEMS.COM.AU

GET IN TOUCH

CONTACT 1800 835 035 letstalk@decorsystems.com.au