

INSPIRED BY EVERYDAY LIFE

C1 - Cabin Lift



-



C1 is our latest lift concept that comes with an even greater range of choices and design options – all to ensure your lift can be customized to fully meet your needs and blend in with your building.

FOR RESIDENTIAL, COMMERCIAL & PUBLIC BUILDINGS

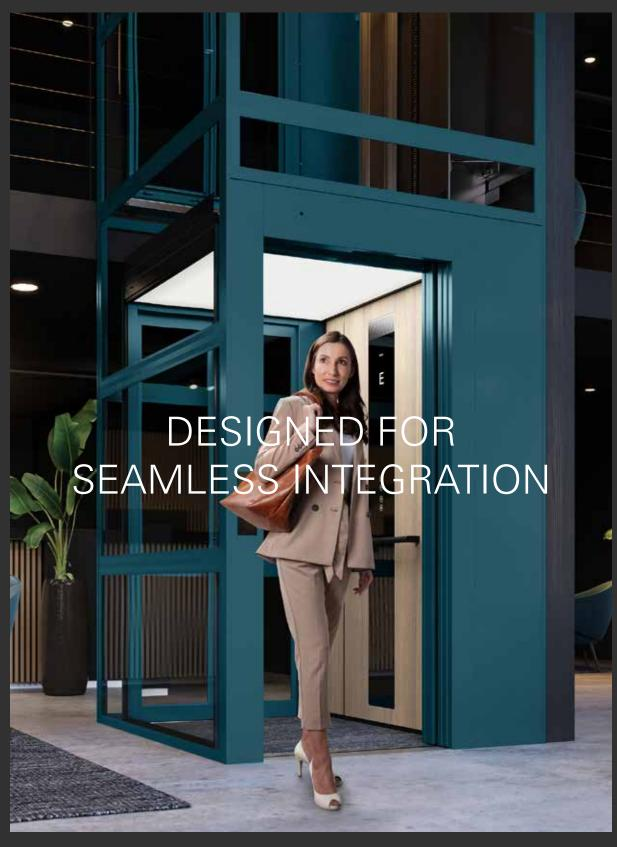
00.00

0

The C1 adapts to the requirements of your building, not the other way around. The great choice of colours, materials and features enable C1 to adjust to your needs and interior design.







The C1 is our latest lift concept that comes with an even greater range of design options. Your lift can be easily customised with various fittings, finishings and colour options to match any environment.

The C1 is a great lift solution for existing buildings. The space-saving, modular concept brings construction work down to a minimum and makes The C1 exceptionally easy to install.

2

E



The timeless design of C1 adapts to your building. The wide choice of colors, materials and cabin designs, enable C1 to blend in perfectly with the interior design of any public building, commercial property or private residence.





FLOOR


Standard carpet - Altro Walkway - Classified A+ in the Green Guide with slip resistance R10. Black 100% phtalate free vinyl.



FLOOR Cibes offers a variation of floor options with selected patterns like Forbo Surestep Material Black Seagrass 18572.



FLOOR All floors contain recycled material. The durable and anti-slip treated surface is suitable for public environments.



CABIN WALLS

Oak material keeps on being a trend and it has been for a while. Nevada Oak is available as an option for the cabin walls.



CABIN WALLS Blonde wood makes your room look light, and sophisticated in a very Scandinavian fashion.



CALL BUTTON

Elegant and user-friendly touchscreen controls are available for the landings and inside the cabin.




Glass adds a touch of ethereal elegance and brings natural light into the room. The shaft, doors and cabin of The C1 are available in glass.



ADDS VALUE TO YOUR HOME

The C1 offers you the perfect residential lift solution, which integrates seamlessly with your home, adding beauty, comfort and real estate value. The clean lines and modern look of the lift blend in with the interior design of any home.





The C1 offers you the freedom to create a bespoke lift design perfectly in tune with your building. Mix different colours and materials to create a truly unique expression, or focus on just one colour to achieve a unified look.





FLOOR The floor is a key element of the overall lift design. The C1 can be fitted with the floor tiles or laminate of your



FLOOR

Forbo Surestep Wood Rustic Oak 18972 creates as nice contrast to our different cabin colours or can be combined with walls in a matching oak wood pattern.



FLOOR

Add your own personal touch. We deliver the cabin without floor covering, you choose whatever floor you like.




CABIN WALLS

Brushed Argent is a metal laminate with a stainless steel look. This is a great choice for a timeless lift design.



CABIN WALLS

The Black Wood laminate is a bold and elegant choice, that will add a sense of mystery and drama to any room.



CABIN WALLS

Oyster Grey one of our plain coloured laminates. A light and sophisticated hue which blends in with most interiors.





Our wide choice of colors, materials and cabin features makes it easy to create a truly unique lift design. Discover our full range of design options at www.directlifts.com.



3



C1 offers you the freedom to design the lift of your dreams. Looking for inspiration to get you started? Then visit our website and download our guide "Colour Me Happy".







FAS Installin weeks a adaptati few day impact a All our in to instal

FAST AND EASY INSTALLATION

Installing a conventional lift takes several weeks and requires extensive building adaptations. Installing the C1 takes just a few days and has minimal structural impact on your building.

All our installers around the world are certified to install our lifts and provide dedicated aftercare services according to your needs.

THE IDEAL PUBLIC ACCESSIBILITY SOLUTION



The C1 complies with European Safety Standards and is a very user-friendly lift, suitable for public establishments such as schools, museums and healthcare centres. Customizations for public buildings include push buttons with Braille.







BEAUTIFUL DESIGN FROM THE INSIDE OUT

It is the smart modular concept, the intelligent control system and unique drive system that make the C1 so easy to integrate with your building and your everyday life.

For more information, please visit www.directlifts.com.au







CLASSIC CONTROL PANEL - The classic control panel is equipped with tactile and illuminated push buttons in compliance with European Accessibility Standard EN 81-70. The control panel can be delivered in up to 300 colours or in brushed stainless steel.

DOORS - The telescopic sliding doors are available in steel or glass. Both door models are available in up to 300 colours. In addition, the steel doors can be delivered with EI60 fire rating or in a stainless steel finish.

CLASSIC CALL BUTTON - The classic push button is tactile and equipped with back-light, in compliance with European Accessibility Standard EN 81-70. The button is available with white, grey or black face plate.

CEILING WITH LED LIGHTS - The ceiling with programmable, energy-saving LED lights is available in up to 300 different colours.









TOUCHSCREEN CONTROL PANEL* - The contemporary design of this elegant control panel includes user-friendly and highly responsive touchscreen buttons and an integrated level indicator.

LED LIGHT DIFFUSER CEILING - The white, frosted LED light diffuser ceiling is illuminated by programmable, energy-saving LED lights.

TOUCHSCREEN CALL BUTTON - User-friendly and highly responsive touchscreen call button with integrated level indicator.

MIRROR - A full-height mirror is available for the cabin wall opposite the door.

*The touchscreen control panel is only recommended for settings with a low risk for reckless use or vandalism.





Walls: White standard laminate. Black profiles. Control panel: Black. Ceiling with LED light RAL 9016.



Walls: Laminate: Oyster grey, mirror and laminate with matching coated profiles: RAL1015. Black touch control. Light screen ceiling.



Walls: Glass and laminate: Magnolia. Black profiles. Touch control. Light screen ceiling.



Walls: White laminate, open through with white door with matching profiles. Black touch control. Light screen ceiling.



Walls: Brushed Argent laminate, mirror. Coated control in RAL9006. Coated ceiling in RAL 9006 with LED-light.



Walls: Glass, mirror and laminate: Otter. Black profiles. Black touch control. Light screen ceiling.



Walls: Glass, mirror and laminate: Polar Aland Pine. Black profiles. Touch control. Light screen ceiling



Walls: Glass, open through with glass door. Fontana laminate, black profiles. Black touch control. Light screen ceiling.



Walls: Folkstone laminate, matching profiles RAL830. Open through with white door. Control panel stainless steel. Ceiling: RAL830 with LED-light.



Walls: Glass, glass and laminate: Terril. Black profiles. Black touch control. Light screen ceiling.



Walls: Glass, mirror and laminate: Nevada Oak. Black profiles. Touch control. Light screen ceiling. Floor: Rustic Oak.



Walls: Glass, open through with glass door. Brushed Argent laminate, Black profiles. Control panel: Stainless steel. Light screen ceiling.



Walls: Folkstone laminate, black coated profiles. Black coated control. White coated ceiling with LED-light.



Walls: Glass, mirror and laminate: Just Rose. Matching coated profiles and control panel RAL 490. Light screen ceiling.



Walls: Glass, mirror and laminate: Black Wood. Black profiles. Touch control. Light screen ceiling.



Walls: Brushed Argent laminate, Black profiles. Black touch control. Light screen ceiling.

All lift models carry the CE mark and go through extensive testing and quality checks before leaving our factory. Our lifts are certified products that comply with European Safety Standard Machinery Directive 2006/42/EC and applicable parts of European Standards EN 81-41 and EN 81-70.

CUSTOMISE YOUR LIFT

Discover our wide range of colours, materials and floors.







Polar White



Light Fume Grey



Clear glass

Light Fume Brown

vn Ligh

Dark Fume Brown

27

CIBES LIFT GROUP

Founded in 1947, Cibes Lift Group is a world-leading manufacturer of space-saving, modular lifts. High-quality Swedish engineering and great Scandinavian design are the secrets behind our success. All lifts are manufactured in our factory in Sweden and distributed to more than 50 countries via a network of 200 certified dealers.





Ciběs

directlifts

www.directlifts.com.au info@directlifts.com.au PH: 1300 240 298