

'INOX' STAINLESS STEEL SELF CLOSING TAP



Special Features

- Clean Hygienic Design
- Water Saving
- Vandal Resistant
- · Easy to Operate Low Maintenance
- · Easy to Install

Description

Self-closing angled tap is designed for multiple applications [offices, schools, shopping centres, stadiums, airports, public washrooms, etc]. Cast from heavy duty Stainless Steel, then polished to a Bright or Satin finish. Single connection, valve will deliver cold or pre mixed water, single temperature only.

Hydraulic Requirements at Each Tap

Inlet: Flow Time: Maximum Temp.: Flow Rate:

1/2" BSP (G1/2") Operating pressure: 200 - 500 kPa 7 seconds nominal 40°C 1.7/5L/8L per minute

Construction

Solid stainless steel construction with polished or satin finish.

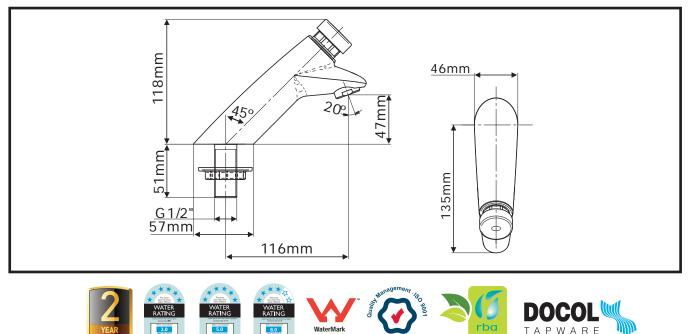
Operation

Tap is activated by pushing the button, flow will cease when preset time is achieved.

Available Models

RBA1083-400	4 Star [8.0Lpm] Stainless Steel Self Closing Push Tap - Polished
RBA1083-407	4 Star [8.0Lpm] Stainless Steel Self Closing Push Tap - Satin
RBA1083-600	6 Star [5.0Lpm] Stainless Steel Self Closing Push Tap - Polished
RBA1083-607	6 Star [5.0Lpm] Stainless Steel Self Closing Push Tap - Satin
RBA1083-650	6 Star [1.7Lpm] Stainless Steel Self Closing Push Tap - Polished
RBA1083-657	6 Star [1.7Lpm] Stainless Steel Self Closing Push Tap - Satin

Important: Installation instructions and current rough-in details should be furnished with each fixture. Do not rough in without certified dimensions. Dimensions are subject to manufacturer's tolerance of + /-10mm.



As improvements in the design and performance of RBA products are continuous, specifications may be subject to change without notice. The illustrations and descriptions herein are applicable to production as of the date of this Technical Data Sheet. Revised 01/12 Printed in Australia © 2011 by RBA Group TD/Model RBA1083/0112

W22108

SYDNEY • MELBOURNE • BRISBANE • PERTH • AUCKLAND Australia 1300 788 778 · sales@rba.com.au · www.rba.com.au New Zealand 0800 722 111 • sales@rbagroup.co.nz • www.rbagroup.co.nz

rbq

'BENEFIT' SELF CLOSING TAP

Special Features

Water Saving
Easy to Operate
Low Maintenance
Easy to Install **Description**

temperature only.

accidental fall.

Self Cleaning Mechanism

Self-closing upright pillar tap is designed for multiple Accessible applications [offices, etc]. Cast from DZR brass, then chrome plated to a polished finish single connection, valve will deliver cold or pre mixed water, single

Unique looped handle is designed to avoid the need for grasping to activate. Also eliminates

porential for eye injury in the case of an



Designers Note:

1. Requires only 5N to operate at 400kPa.

2. Not suitable for vandal-prone areas. For vandal resistance, use RBA1015 Series.

3. RBA product is disabled compliant if it is installed on an appropriate basin (eg. Basin RBA8889 Series) and meets the requirements stipulated in the AS1428.1-2009.

Hydraulic Requirements at Each Tap

Inlet: ½" BSP (G½") Operating pressure: 200 – 500 kPa Flow Time: 7 seconds nominal Maximum Temp.: 55° C Flow Rate: 5.5L/8L per minute Warranty: 2 Years from purchase

Construction

DZR brass construction with polished chrome finish.

Operation

Tap is activated by depressing the lever, flow will cease when preset time is achieved.

Available Models

RBA1010-6006 Star Self Closing Push Tap -Polished4 Star Self Closing Push Tap -Polished

HILLING HILLING HILLING GI/2"

Important: Installation instructions and current rough-in details should be furnished with each fixture. Do not rough in without certified dimensions. Dimensions are subject to manufacturer's tolerance of +/-10mm.



As improvements in the design and performance of RBA products are continuous, specifications may be subject to change without notice. The illustrations and descriptions herein are applicable to production as of the date of this Technical Data Sheet. Revised 09/11 Printed in Australia © 2011 by RBA Group TD/Model RBA1010/0911



'ALPHA' SELF CLOSING TAP



Hydraulic Requirements at Each Tap

Inlet: ¹/₂" BSP (G¹/₂") Operating pressure: 200 – 500 kPa Flow Time: 7 seconds nominal Maximum Temp.: 55° C Flow Rate: 5.5L/8L per minute Warranty: 2 Years from purchase

Construction

Heavy Duty DZR brass construction with polished chrome finish.

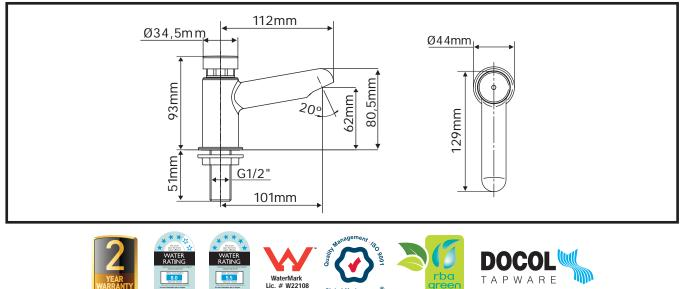
Operation

Tap is activated by pushing the button, flow will cease when preset time is achieved.

Available Models

RBA1043-600 6 Star Self Closing Push Tap - Polished **RBA1043-400** 4 Star Self Closing Push Tap - Polished

Important: Installation instructions and current rough-in details should be furnished with each fixture. Do not rough in without certified dimensions. Dimensions are subject to manufacturer's tolerance of + /-10mm.



As improvements in the design and performance of RBA products are continuous, specifications may be subject to change without notice. The illustrations and descriptions herein are applicable to production as of the date of this Technical Data Sheet. Revised 01/12 Printed in Australia © 2011 by RBA Group TD/Model RBA1043/0112

© 2011 by RBA Group TD/Model RBA1043/0112 SYDNEY • MELBOURNE • BRISBANE • PERTH • AUCKLAND Australia 1300 788 778 • sales@rba.com.au • www.rba.com.au

New Zealand 0800 722 111 • sales@rbagroup.co.nz • www.rbagroup.co.nz

Special Features

- Self Cleaning Mechanism
- Water Saving
- Vandal Resistant
- · Easy to Operate
- Low Maintenance
- Easy to Install

Description

Self-closing upright tap is designed for multiple applications [offices, schools, shopping centres, stadiums, airports, public washrooms, etc]. Cast from heavy duty DZR brass, then chrome plated to a polished finish single connection, valve will deliver cold or pre mixed water, single temperature only.

TAPWARE

Model RBA1044 Series



'RIO' SELF CLOSING TAP



Hydraulic Requirements at Each Tap

Inlet: 1⁄2" BSP (G1⁄2") Operating pressure: 200 – 500 kPa Flow Time: 7 seconds nominal Maximum Temp.: 55° C Flow Rate: 4.5L/8L per minute Warranty: 2 Years from purchase

Construction

Heavy Duty DZR brass construction with polished chrome finish.

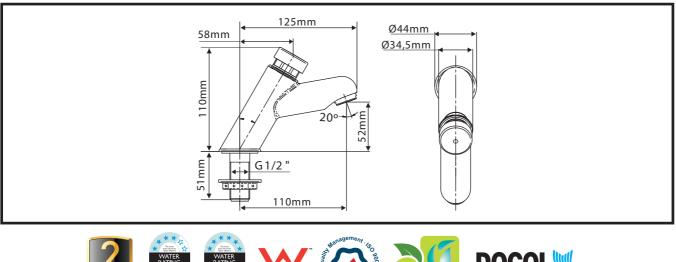
Operation

Tap is activated by pushing the button, flow will cease when preset time is achieved.

Available Models

RBA1044-600 6 Star Self Closing Push Tap - Polished **RBA1044-400** 4 Star Self Closing Push Tap - Polished

Important: Installation instructions and current rough-in details should be furnished with each fixture. Do not rough in without certified dimensions. Dimensions are subject to manufacturer's tolerance of +/-10mm.





© 2011 by RBA Group TD/Model RBA1044/0911
SYDNEY • MELBOURNE • BRISBANE • PERTH • AUCKLAND

Phone: 1300 788 778 • Fax: 1300 788 878 • info@rba.com.au • www.rba.com.au

Special Features

- Self Cleaning Mechanism
- Water Saving
- Vandal Resistant
- Easy to Operate
- Low Maintenance
- Easy to Install

Description

Self-closing angled pillar tap is designed for multiple applications [offices, schools, shopping centres, stadiums, airports, public washrooms, etc]. Cast from heavy duty DZR brass, then chrome plated to a polished finish. Single connection, valve will deliver cold or pre mixed water, single temperature only.





'GOOSENECK' HYBRID TAP

Special Features

- Self Cleaning Mechanism
- Water Saving
- Easy to Operate
- Low Maintenance
- Easy to Install

Description

Self-closing upright 'Gooseneck' pillar tap is designed for multiple applications [foodservice, offices, schools, shopping centres, stadiums, airports, public washrooms, etc]. Cast from DZR brass, then chrome plated to a polished finish. Single connection, valve will deliver cold or pre mixed water, single temperature only.

Hydraulic Requirements at Each Tap

Inlet: ½" BSP (G½") Operating pressure: 200 – 500 kPa Flow Time: 15 seconds nominal Maximum Temp.: 55° C Flow Rate: 5L/8L per minute Warranty: 2 Years from purchase

Construction

Heavy Duty DZR brass construction with polished chrome finish.

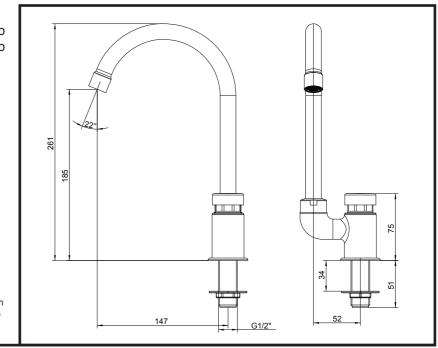
Operation

Tap is activated by pushing the button, flow will cease when preset time is achieved.

Available Models

RBA1047-600 6 Star [5Lpm] Hybrid Tap

 RBA1047-400 4 Star [8Lpm] Hybrid Tap



Important: Installation instructions and current rough-in details should be furnished with each fixture. Do not rough in without certified dimensions. Dimensions are subject to manufacturer's tolerance of +/-10mm.



As improvements in the design and performance of RBA products are continuous, specifications may be subject to change without notice. The illustrations and descriptions herein are applicable to production as of the date of this Technical Data Sheet. Revised 09/11 Printed in Australia © 2011 by RBA Group TD/Model RBA1047/0911



Self-closing upright 'Hybrid' pillar tap is designed for multiple applications [offices, schools, shopping centres, stadiums, airports, public washrooms, etc]. Cast from heavy duty DZR brass, then chrome plated to a polished finish. Single connection, valve will deliver cold or pre mixed water, single

Designers Note: Press the top for timed-flow, or Turn for



'OASIS' SINGLE TEMP HYBRID TAP

Water Saving
Vandal Resistant
Easy to Operate
Low Maintenance
Easy to Install **Description**

temperature only.

manual override.

Special Features

Self Cleaning Mechanism



Hydraulic Requirements at Each Tap

Inlet: ½" BSP (G½") Operating pressure: 200 – 500 kPa Flow Time: 7 seconds nominal, or on demand Maximum Temp.: 55° C Flow Rate: 5L/8L per minute Warranty: 2 Years from purchase

Construction

Heavy Duty DZR brass construction with polished chrome finish.

Operation

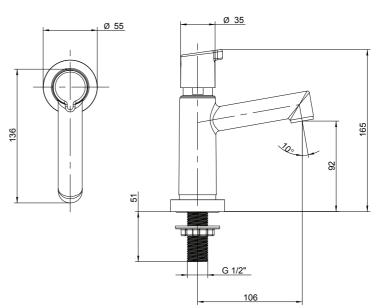
Tap is activated by pushing the button, flow will cease when preset time is achieved. Or Turn the handle for manual override. Tap requires re-closing if this option is selected.

Available Models

RBA1049-6006 Star [5Lpm] Hybrid Tap -Polished**RBA1049-400**4 Star [8Lpm] Hybrid Tap -Polished

Important: Installation instructions and current rough-in details

should be furnished with each fixture. Do not rough in without certified dimensions. Dimensions are subject to manufacturer's



tolerance of +/-10mm.



As improvements in the design and performance of RBA products are continuous, specifications may be subject to change without notice. The illustrations and descriptions herein are applicable to production as of the date of this Technical Data Sheet. Revised 09/11 Printed in Australia © 2011 by RBA Group TD/Model RBA1049/0911



'RIO' WALL MOUNTED SELF CLOSING TAP



Hydraulic Requirements at Each Tap

Inlet: Male 1/2" BSP (G 1/2" B) Operating pressure: 200 – 500 kPa Flow Time: 7 seconds nominal Maximum Temp.: 55° C Flow Rate: 5.5L/8L per minute Warranty: 2 Years from purchase

Construction

Heavy Duty DZR brass construction with polished chrome finish.

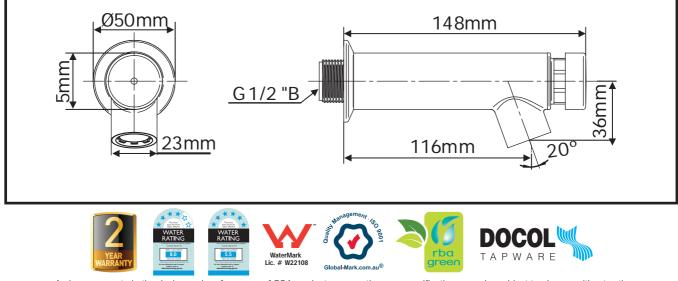
Operation

Tap is activated by pushing the button, flow will cease when preset time is achieved.

Available Models

RBA1053-600	6 Star Self Closing Push Tap - Polished
RBA1053-400	4 Star Self Closing Push Tap - Polished

Important: Installation instructions and current rough-in details should be furnished with each fixture. Do not rough in without certified dimensions. Dimensions are subject to manufacturer's tolerance of + /-10mm.



As improvements in the design and performance of RBA products are continuous, specifications may be subject to change without notice. The illustrations and descriptions herein are applicable to production as of the date of this Technical Data Sheet. Revised 01/12 Printed in Australia © 2011 by RBA Group TD/Model RBA1053/0112

Special Features

- Clean Hygienic Design
- Water Saving
- Vandal Resistant
- Easy to Operate
- Low Maintenance
- Easy to Install

Description

Self-closing wall mounted bib tap is designed for multiple applications [offices, schools, shopping centres, public washrooms, etc]. Cast from heavy duty DZR brass, then chrome plated to a polished finish. Single connection, valve will deliver cold or pre mixed water, single temperature only.

New Zealand 0800 722 111 • sales@rbagroup.co.nz • www.rbagroup.co.nz



SELF CLOSING TAP VALVE



Hydraulic Requirements at Each Tap

Inlet: ¾" BSP (G¾") Operating pressure: 200 – 500 kPa Flow Time: Select nominal 10 or 30 seconds below (see Available Models) Maximum Temp.: 55° C Warranty: 2 Years from purchase

Construction

DZR brass construction with polished chrome finish.

Operation

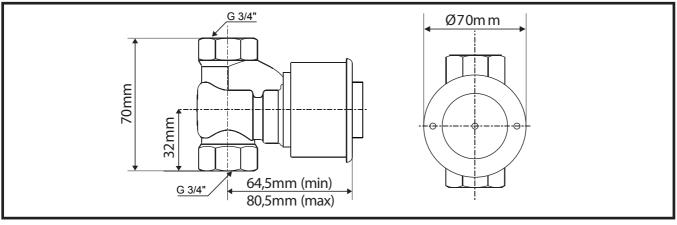
Tap is activated by pushing the button, flow will cease when preset time is achieved.

Available Models

RBA1055-510 10 second run-time RBA1055-530 30 second run-time

To specify a suitable shower head, use RBA8519-102

Important: Installation instructions and current rough-in details should be furnished with each fixture. Do not rough in without certified dimensions. Dimensions are subject to manufacturer's tolerance of +/-10mm.





As improvements in the design and performance of RBA products are continuous, specifications may be subject to change without notice. The illustrations and descriptions herein are applicable to production as of the date of this Technical Data Sheet. Revised 09/11 Printed in Australia © 2011 by RBA Group TD/Model RBA1055/0911

SYDNEY • MELBOURNE • BRISBANE • PERTH • AUCKLAND Phone: 1300 788 778 • Fax: 1300 788 878 • info@rba.com.au • www.rba.com.au

Special Features

- Self Cleaning Mechanism
- Water Saving
- Vandal Resistant
- Easy to Operate
- Low Maintenance
- Easy to Install

Description

Recessed tap is designed for multiple applications [offices, schools, shopping centres, stadiums, airports, public washrooms, etc]. Cast from DZR brass, then chrome plated to a polished finish single connection, valve will deliver cold or pre mixed water, single temperature only.



'RIO' MIXER



Hydraulic Requirements at Each Tap

Inlet: 1/2" BSP braided hose Operating pressure: 200 – 500 kPa Flow Time: 7 seconds nominal Maximum Temp.: 55° C Flow Rate: 5.5L/8L per minute Warranty: 2 Years from purchase

Construction

Heavy Duty DZR brass construction with polished chrome finish.

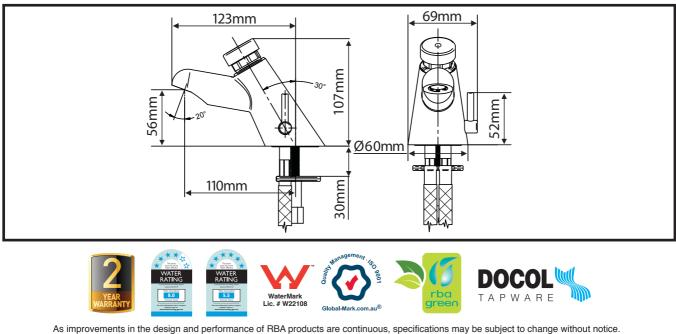
Operation

Tap is activated by pushing the button, flow will cease when preset time is achieved.

Available Models

RBA1074-6006 Star Self Closing Push Mixer - Polished**RBA1074-400**4 Star Self Closing Push Mixer - Polished

Important: Installation instructions and current rough-in details should be furnished with each fixture. Do not rough in without certified dimensions. Dimensions are subject to manufacturer's tolerance of +/-10mm.



The illustrations and descriptions herein are applicable to production as of the date of this Technical Data Sheet. Revised 09/11 Printed in Australia © 2011 by RBA Group TD/Model RBA1074/0911

Special Features

- Self Cleaning Mechanism
- Water Saving
- Vandal Resistant
- Easy to Operate
- Low Maintenance
- Easy to Install

Description

Self-closing angled tap is designed for multiple applications [offices, schools, shopping centres, stadiums, airports, public washrooms, etc]. Cast from heavy duty DZR brass, then chrome plated to a polished finish. The lever on the side of the tap can be rotated away from the user for cooler water and toward the user for warmer.







Hydraulic Requirements at Each Tap

Inlet: ½" BSP braided hose Operating pressure: 200 – 500 kPa Flow Time: 7 seconds nominal, or on demand Maximum Temp.: 55° C Flow Rate: 5L/8L per minute Warranty: 2 Years from purchase

Construction

Heavy Duty DZR brass construction with polished chrome finish.

Operation

Tap is activated by depressing the lever, flow will cease when preset time is achieved. Or Turn the handle for manual override. Tap requires re-closing if this option is selected.

Available Models

tolerance of +/-10mm.

RBA1079-6006 Star [5Lpm] Hybrid Tap -Polished**RBA1079-400**4 Star [8Lpm] Hybrid Tap -Polished

Important: Installation instructions and current rough-in details should be furnished with each fixture. Do not rough in without certified dimensions. Dimensions are subject to manufacturer's

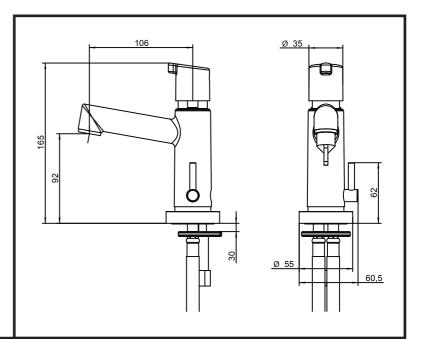


 Image: Construction of the construc

As improvements in the design and performance of RBA products are continuous, specifications may be subject to change without notice. The illustrations and descriptions herein are applicable to production as of the date of this Technical Data Sheet. Revised 09/11 Printed in Australia © 2011 by RBA Group TD/Model RBA1079/0911

'OASIS' MIXER HYBRID TAP

Special Features

- Self Cleaning Mechanism
- Water Saving
- Vandal Resistant
- Easy to Operate
- Low Maintenance
- Easy to Install

Description

Self-closing upright 'Hybrid' pillar tap is designed for multiple applications [offices, schools, shopping centres, stadiums, airports, public washrooms, etc]. Cast from heavy duty DZR brass, then chrome plated to a polished finish. The lever on the side of the tap can be rotated away from the user for cooler water and toward the user for warmer.

Designers Note: Press the top for timed-flow, or Turn for manual override.

SYDNEY • MELBOURNE • BRISBANE • PERTH • AUCKLAND Phone: 1300 788 778 • Fax: 1300 788 878 • info@rba.com.au • www.rba.com.au