



# Product Catalogue





# worldwide ceiling systems wall mounting architecture acoustics design sustainable timeless nature acoustic solutions









# Sustainable acoustic solutions for feel-good rooms



The demand for a positive environment that is worth living in is bigger than ever before. This forms the blueprint for architects, planners and building owners all over the world. It is our job to provide them with products that enable them to fulfil this challenge.

With the high-quality HERADESIGN® acoustic solutions, made of ecologically sound materials and with a focus on functionality and in an almost unlimited variety of design options, we are making a conscious contribution to creating contemporary living spaces.

HERADESIGN®. That's what sustainable acoustics look like.

Efficiency

Competence

Innovation

**Europe-Wide Production** 

Sustainability

Top Service

Highest Quality

Worldwide Presence





Introduction	
Acoustics	09
Timeline	10
Sustainability	12
Product properties	14
References	16-23
Product Range	24
Colours	26
Products	
HERADESIGN® macro	29
HERADESIGN® fine	30
HERADESIGN® superfine	31
HERADESIGN® micro	32
HERADESIGN® plano	33
Product Range A2	34
Product Range plus	36
Systems	
Baffles	40
Ceiling rafts	42
Grid installation system	43
Canatavatiana	
Constructions	
Screw mounting onto wood laths	46
Screw mounting onto CD sections	47
Suspended ceiling with visible T-sections	48
Suspended ceiling with concealed T-sections	49
Wall mounting with HERADESIGN® holding profiles	50
Glue mounting	51
Installation information	50
Installation information	52
Customer quotes	
Customer quotes	55
System edges	EC
Cystorii cagos	56



# silence room atmosphere acoustics relaxation Well-being entertainment

HERADESIGN® acoustic solutions reduce all disturbing background noise. Well, almost all. Because there can be sources of noise that even we are powerless to control. Not all nuisances are obvious nor do they all result from noise. For a pleasant, positive room ambience it is not only important what we hear, but in particular what we feel.

HERADESIGN® has been dealing with the complexities of acoustics for decades. Besides the study of noise and acoustics, for us this means the development of sustainable, acoustically optimised solutions. Acoustics is one of the most important factors on the well-being, mood and temper of people – even if they are not aware of it.

HERADESIGN® produces, develops and distributes high-class acoustic systems based on wood wool for ceiling and wall installations. These excel through a unique, timeless design character and a multitude of creative options. The high quality and 'warm' character of the wood wool structure makes our products unmistakable. Deep knowledge, decades of experience and the company's traditional origins combine to provide outstanding acoustic solutions that improve well-being as well as performance. Relaxation and concentration lead to success!

The main fields of application of the HERADESIGN® acoustic systems are education, sports, office, infrastructure, entertainment and recreational facilities.

In this Product Catalogue you can learn more about the variety of our products, their outstanding sound absorption values and the design options of HERADESIGN® acoustic solutions.

1935

1945 1950 1955 1960

1965

1970

1975

1980



Club hall of the football club Ajax Amsterdam, 1935



Airport terminal, Aruba Airport, 1976

# Timelessly modern and in demand worldwide

Success stories like the story of the magnesite bonded wood wool panel are always a combination of a clear vision, innovation and consistency. Introduced as a revolutionary building product in 1908, the wood wool panel has undergone a dramatic development. With the first steps towards function and design, the path to becoming a cult object began in 1935. From Japan to America, from Finland to South Africa, it was and still is the eye-catcher in many well-known buildings, and not only on the ceiling. Highly functional and timelessly attractive, it has stood the tests of changing architectural styles and functional requirements.

HERADESIGN®, headquartered in Ferndorf, Austria, has been a brand of Knauf AMF Deckensysteme GmbH since 2013.

# 2005 2012

1985 1990

Rhein-Waal University

1995 2000 2010 2011 2013 2014 2015 2016



Erasmus University, Rotterdam

























# "In the green zone"

By using high-quality raw materials and innovative production technologies, HERADESIGN® wood wool acoustic panels offer a multitude of design possibilities and applications.

Thanks to their outstanding sound absorption, as well as the use of sustainable materials and technologies, the HERADESIGN® acoustic solutions make a major contribution to the improvement of the ambience of a room. They increase well-being and, as a result, improve concentration, efficiency and performance.

HERADESIGN® acoustic solutions are ecologically sound and completely harmless as regards building biology. Acoustics and design with a clear, "green conscience"!





# Sustainable. Functional.

Wood, water and magnesite are the principal components of HERADESIGN® acoustic panels – so they have a completely neutral biological footprint. HERADESIGN®'s magnesite bonded wood wool panel is a natural product and so ideal for modern lifestyles.

HERADESIGN® acoustic panels can last more than 80 years in buildings. Should it one day be necessary: magnesite bonded wood wool panels can be disposed of easily or recycled.



Open and smooth surface texture

Only with the technologies and quality standards developed by HERADESIGN® is it possible to create open, smooth and lightweight surface textures with a simultaneously low quantity of binding agents. This unique structure gives the panels an exquisite and exclusive character and means they can be used in high-quality interior applications.



Dimensional accuracy and tolerances The sheet forming technology exclusive to HERADESIGN® means a standard thickness deviation of only +/- 1 mm.



### A variety of edge designs

The production technology and binding agent make exact and high-quality edge designs compatible with almost all ceiling systems and profiles on the market.



# Sound absorption

As decorative applications in wall and ceiling constructions, HERADESIGN® acoustic panels can reach sound absorption values of up to  $\alpha_{\rm m}=1.0$ .



Fire resistance - non-combustibility (A2)

HERADESIGN® acoustic panels have a standard B – s1, d0 fire resistance class. In addition, HERADESIGN® superfine A2 and HERADESIGN® fine A2 are available in fire resistance class A2 – s1, d0!



### High mechanical strength

Crash test with 90 km/h – HERADESIGN® acoustic panels pass the ball-impact test to DIN 18032 and EN 13964 with flying colours! This is also a result of using magnesite as a binding agent, which guarantees both durable fibre elasticity and solidity.



# Long lifespan

Suitable for indoor conditions with relative air humidity of up to 90 %. Magnesite protects the wood cells against ageing and fungal attack.



### Humidity and climate regulation

Magnesite is recognised as a hygroscopic and biologically sound binding agent. This means that in addition to their acoustic and decorative properties, HERADESIGN® acoustic panels also regulate room humidity and climate.



### Low shrinkage

HERADESIGN® acoustic panels are delivered with optimally balanced moisture content and will therefore shrink only 1 mm after installation. As a result, ceiling joints remain practically invisible.



### Nature meets modern living

In addition to having received the "building biology harmlessness" certificate (Institute for Building Biology in Rosenheim), HERADESIGN® has a sustainability and conservation policy regarding product technology and raw material use (EPD – AUB Environmental Product Declaration acc. to EN ISO 14025).



High-quality and sustainable raw materials


In magnesite, HERADESIGN® has found the ideal binding agent for wood fibres. Magnesite protects the fibres and maintains their flexibility. Furthermore, only wood from sustainable Austrian forestry is used for the manufacturing process (PEFC and FSC TM certified).

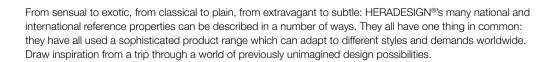


### Product portfolio

HERADESIGN® is the only manufacturer of visible wood wool applications that also offers decorative sealed pored surfaces in addition to the classic fibre surfaces.


# References





- ① Erasmus University, Rotterdam, the Netherlands, HERADESIGN® superfine
- ② Bartle Bogle Hegarty, London HQ, England, HERADESIGN® superfine
- ③ Klimahaus Bremerhaven, Germany, HERADESIGN® fine
- 4 McDonald's, Paris, France, HERADESIGN® superfine
- (5) University of Lucerne, Switzerland, HERADESIGN® superfine










# References




① Primary school, Bentwisch, Germany, HERADESIGN® superfine
② VillAma, Turku, Finland, HERADESIGN® superfine
③ Leiden University, the Netherlands, HERADESIGN® fine
















- $\textcircled{1} \ \textit{Fitness centre, Olympic Swimming Pool, Munich, Germany, HERADESIGN$^{@}$ \textit{superfine}$}$
- ② Muffat Hall, Munich, Germany, HERADESIGN® superfine
- ③ Sports Hall, Bieruń, Poland, HERADESIGN® superfine
- ⑤ AachenMünchener, Germany, HERADESIGN® fine



- ① Sophia Revalidation Centre, Den Haag, the Netherlands, HERADESIGN® fine
- ② Grundschule am Arnulfpark, Munich, Germany, HERADESIGN® superfine
- 3 Schießstand HSG, Munich, Germany, HERADESIGN® superfine





More references in the new HERADESIGN®-Tablet-App





Download Apple iPad-App






Download Android Tablet-App


# HERADESIGN® acoustic solutions

Have you seen the ribbon in the HERADESIGN® logo? It stands for the infinite variety of acoustic solutions HERADESIGN® offers. Whether they are used for ceilings or walls, with a characteristic wood wool appearance, or whether you prefer a neutral, colourful or rather a natural look, for acoustics all over the room or focussed on a specific area ... the options are endless!

Product Range							
			macro	fine	superfine	micro	plano
		600 x 600 mm	•	•	•	•	•
Nominal size mm (further sizes on request)		625 x 625 mm	_	•	•	•	_
		1200 x 600 mm	•	•	•	•	•
		1250 x 625 mm	_	•	•	•	_
		15 mm	_	•	•	_	_
	1-layer	25 mm	•	•	•	•	•
		35 mm	_	•	•	•	_
Panel thicknesses		40 mm (15/25)	_	_	_	_	_
	2 lovoro	50 mm (25/25)	_	_	_	_	_
	2-layers	55 mm (15/40)	_	_	_	_	_
		65 mm (25/40)	_	_	_	_	_
Reaction to fire according to EN 13501-1: B-s1, d0		•	•	•	•	•	
Reaction to fire according to EN 13501-1: A2-s1, d0		_	_	_	_	_	
Sound absorption	ı value						
Weighted sound a	absorption coeffi	cient α <sub>w</sub>	up to 0.70	up to 0.90	up to 1.00	up to 0.55	up to 0.35
Noise reduction coefficient NRC		up to 0.75	up to 0.95	up to 1.00	up to 0.60	up to 0.35	
Product declaration							
WW-EN 13168-L3-W2-T2-S3-P2-CS(10)200-Cl3		•	•	•		•	
WW-EN 13168-L3-W2-T2-S3-P2-CS(10)20-TR5-Cl3		_	_	_	_	_	
EC Conformity Certificate Reg. No.:		K1-0751-CP	K1-0751-CPD-209.0-01-01/2011				
Standard colours		White, similar	White, similar to RAL 9010 / beige – natural tone 13				
Areas of application		Suitable for r	Suitable for rooms with constant relative humidity of up to 90 %.				



Product	Range A2	Product Range plus				
fine A2	superfine A2	macro plus	fine plus	superfine plus	micro plus	plano plus
•	•	_	_	_	_	_
_	_	_	_	_	_	_
•	•	•	•	•	•	•
_	_	_	_	_	_	_
•	•	_	_	_		_
•	•	_	_	_	_	_
_	_	_	_	_	_	_
_	_	•	•	•	_	_
_	_	•	•	•	•	•
_	_	•	•	•	_	_
_	_	•	•	•	•	•
_	_	•	•	•	•	•
•	•	_	•	•	_	_
up to 0.75	up to 0.95	up to 0.75	up to 0.85	up to 0.95	up to 0.35	up to 0.40
up to 0.75	up to 1.00	up to 0.85	up to 0.85	up to 0.95	up to 0.35	up to 0.45
•	•	_	_	_	_	_
_	_	_	_	•	•	•
				K1-0751-CPD-2	209.0.02-01/200	)9
(further shades available from	(further shades available from colour systems such as RAL, NCS, BS or StoColor)					
Application in rooms with relati	Application in rooms with relative humidity higher than 80 % should be discussed with a structural engineer.					



# Colours

It is not just the quality of acoustics which is important to us – we also offer great solutions for the eye. The typical, stable surface texture of the wood wool panels is perfect for creative design and colouring. An almost unlimited range of colours is available – you can choose almost any colour from popular colour systems such as RAL, NCS or StoColor.

Silicate paints based on potassium silicate and an organic binding agent are used to colour the HERADESIGN® acoustic panels in white, pastel shades or solid colours. What's more, great effects can be achieved with the twelve trendy metallic colours.

We also offer a special colour quality standard for application in indoor swimming pools, semi-outdoor, etc.

- ② Klangwelten, Austria, HERADESIGN® fine
- ② Therme Wien, Austria, photo credits: © Cathrine Stukhard, HERADESIGN® superfine





# HERADESIGN® macro

- 1-layer magnesite bonded wood wool acoustic panel (fibre width approx. 3 mm)
- characteristic surface texture
- building biology recommended

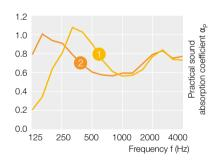


Product data sheet HERADESIGN® macro

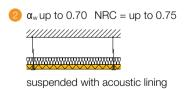
## Product range for HERADESIGN® macro

Nominal size mm (further sizes on request)		600 x 600 mm	
		1200 x 600 mm	
Thickness 1-layer		25 mm	
Weight kg/m²		12.4	
ABZ General Building Approval: Z-23.15-1562			
Reaction to fire according to EN 13501-1: B-s1, d0			
Special formats on requ	ength of max. 2400 mm		

# Sound absorption values



 $10^{\circ}$   $\alpha_{\rm w}$  up to 0.70 NRC = up to 0.75 with acoustic lining



# HERADESIGN® fine

- 1-layer magnesite bonded wood wool acoustic panel (fibre width 2 mm)
- characteristic surface texture
- building biology recommended

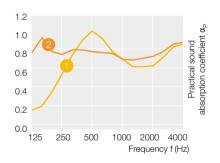


Product data sheet HERADESIGN® fine

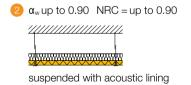
# Product range for HERADESIGN® fine

	600 x 600 mm			
Nominal size mm (further sizes on request)		625 x 625 mm		
		1200 x 600 mm		
		1250 x 625 mm		
		15 mm		
Thickness	1-layer	25 mm		
		35 mm		
Weight kg/m²		8.2 (15 mm)		
		12.4 (25 mm)		
		16.3 (35 mm)		
ABZ General Building Approval: Z-23.15-1562				
Reaction to fire according to EN 13501-1: B-s1, d0				
Special formats on request Length of max. 2500 mm				

# Sound absorption values



1  $\alpha_w$  up to 0.80 NRC = up to 0.85 with acoustic lining



# HERADESIGN® superfine

- 1-layer magnesite bonded wood wool acoustic panel (fibre width approx. 1 mm)
- fine surface texture
- building biology recommended



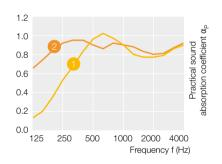
Product data sheet HERADESIGN® superfine



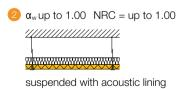
# Product range for HERADESIGN® superfine

	600 x 600 mm			
Nominal size mm (further sizes on request)		625 x 625 mm		
		1200 x 600 mm		
		1250 x 625 mm		
		15 mm		
		10 11111		
Thickness	1-layer	25 mm		
		35 mm		
Weight kg/m²		7.8 (15 mm)		
		11.3 (25 mm)		
		15.0 (35 mm)		
ABZ General Building Approval: Z-23.15-1562				
Reaction to fire according to EN 13501-1: B-s1, d0				
Special formats on request Length of max. 2500 mm				

# Sound absorption values



 $10^{\circ}$   $\alpha_{\rm w}$  up to 0.85 NRC = up to 0.85 with acoustic lining



# HERADESIGN® micro

- 1-layer magnesite bonded wood wool acoustic panel
- fine pored surface texture
- building biology recommended



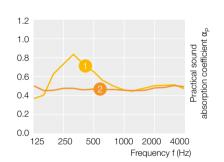
Product data sheet HERADESIGN® micro



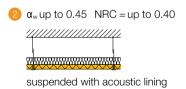
# Product range for HERADESIGN® micro

	600 x 600 mm			
Nominal size mm	625 x 625 mm			
(further sizes on request)		1200 x 600 mm		
		1250 x 625 mm		
	1-layer	25 mm		
Thickness		35 mm		
		45.0 (05)		
Weight kg/m²		15.0 (25 mm)		
		19.0 (35 mm)		
ABZ General Building Approval: Z-23.15-1562				
Reaction to fire according to EN 13501-1: B-s1, d0				
Special formats on request Length of max. 2500 mm				

# Sound absorption values



1)  $\alpha_w$  up to 0.35 NRC = up to 0.35 with acoustic lining



# HERADESIGN® plano

- 1-layer magnesite bonded wood wool acoustic panel
- sealed surface texture
- building biology recommended



Product data sheet HERADESIGN® plano



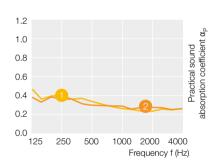
## Product range for HERADESIGN® plano

Nominal size mm (further sizes on request)		600 x 600 mm	
		1200 x 600 mm	
Thickness 1-layer		25 mm	
Weight kg/m²	15.0		
ABZ General Building Approval: Z-23.15-1562			

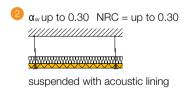
Special formats on request Length of max. 2400 mm

Reaction to fire according to EN 13501-1: B-s1, d0

## Sound absorption values



 $10^{\circ}$   $\alpha_{\rm w}$  up to 0.30 NRC = up to 0.30 with acoustic lining



# Product Range A2



Acoustic panel for increased fire resistance.

- non-combustible wood wool: acoustic panel with reaction to fire according to DIN-EN 13501-1: A2-s1, d0
- excellent acoustic properties
- building biology recommended







## HERADESIGN® fine A2



HERADESIGN® superfine A2



Product range for HERADESIGN® fine A2, superfine A2

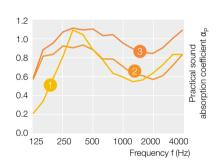
Nominal size mm (further sizes on request)		600 x 600 mm		
		1200 x 600 mm		
		15 mm		
Thickness	1-lagig	25 mm		
Weight kg/m²	fine A2 superfine A2	13.0 (15 mm)		
		19.0 (25 mm)		
		12.0 (15 mm)		
		18.0 (25 mm)		
ABZ General Building Approval: Z-23.15-1562				

Length of max. 2400 mm

Reaction to fire according to EN 13501-1: A2-s1, d0

Special formats on request

Sound absorption values

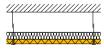


HERADESIGN® fine A2, 25 mm  $\alpha_w$  up to 0.65 NRC = up to 0.70

HERADESIGN® fine A2, 15 mm  $2 \alpha_w$  up to 0.70 NRC = up to 0.75

HERADESIGN® superfine, 25 mm

(3)  $\alpha_w$  up to 0.95 NRC = up to 1.00



suspended with acoustic lining




# Product Range plus

Composite product consisting of a magnesite bonded wood wool acoustic panel and a mineral wool absorber

- excellent sound absorption values
- with trickle protection
- easier and faster installation



# Wood wool acoustic panel. Available in the following surface textures:



Product data sheets HERA
HERADESIGN® plus macri



HERADESIGN® HERADE macro plus fine plus



HERADESIGN® HERADES



HERADESIGN® superfine plus



HERADESIGN® micro plus



HERADESIGN® plano plus

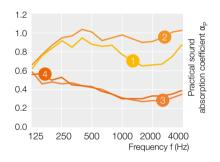
# Product Range plus

Thickness 2-layers 2-layers 40 mm (15/25 mm) 50 mm (25/25 mm) 55 mm (15/40 mm) 65 mm (25/40 mm)  Edge design AK-01 plus (15/25 mm) AK-01 plus (25/25 mm) SK-04 plus (15/40 mm) SK-04 plus (25/40 mm) SK-04 plus (25/40 mm) 16.0 (25/40 mm) 16.0 (25/40 mm) 11.8 (15/40 mm) 11.8 (15/40 mm) 11.8 (15/40 mm) 16.0 (25/40 mm) 10.1 (15/25 mm) 10.1 (15/40 mm) 10.	Nominal size mm		1200 x 600 mm		
Thickness 2-layers 55 mm (15/40 mm) 65 mm (25/40 mm)  AK-01 plus (15/25 mm) AK-01 plus (25/25 mm) SK-04 plus (15/40 mm)  SK-04 plus (25/40 mm)  14.7 (25/25 mm) 16.0 (25/40 mm)  10.5 (15/25 mm) 11.8 (15/40 mm) 11.8 (15/40 mm) 11.8 (15/40 mm) 11.9 (25/40 mm)  11.4 (15/40 mm) 11.4 (15/40 mm) 11.5 (25/25 mm) 11.6 (25/25 mm) 11.7 (25/25 mm) 11.8 (15/40 mm) 11.8 (15/40 mm) 11.9 (25/40 mm) 11.9 (25/40 mm) 11.9 (25/40 mm) 11.9 (25/40 mm)			40 mm (15/25 mm)		
S5 mm (15/40 mm)   65 mm (25/40 mm)   65 mm (25/40 mm)   65 mm (25/40 mm)	Thickness	O lovoro	50 mm (25/25 mm)		
## AK-01 plus (15/25 mm)  ## AK-01 plus (25/25 mm)  ## SK-04 plus (15/40 mm)  ## SK-04 plus (25/40 mm)  ## 14.7 (25/25 mm)  ## 16.0 (25/40 mm)  ## 10.5 (15/25 mm)  ## 11.8 (15/40 mm)  ## 10.1 (15/25 mm)  ## 10.1 (15/40 mm)  ## 11.4 (15/40 mm)  ## 14.9 (25/40 mm)  ## 14.9 (25/40 mm)  ## 17.3 (25/25 mm)	THICKNESS	z-layers	55 mm (15/40 mm)		
Edge design  AK-01 plus (25/25 mm) SK-04 plus (15/40 mm) SK-04 plus (25/40 mm)  14.7 (25/25 mm) 16.0 (25/40 mm)  10.5 (15/25 mm) 11.8 (15/40 mm) 11.8 (15/40 mm) 16.0 (25/40 mm) 11.8 (15/40 mm) 16.0 (25/40 mm) 16.0 (25/40 mm) 16.0 (25/40 mm) 16.0 (25/40 mm) 17.3 (25/25 mm) 17.3 (25/25 mm) 17.3 (25/25 mm)			65 mm (25/40 mm)		
SK-04 plus (15/40 mm)   SK-04 plus (25/40 mm)   SK-04 plus (25/40 mm)			AK-01 plus (15/25 mm)		
SK-04 plus (15/40 mm)   SK-04 plus (25/40 mm)   SK-04 plus (25/40 mm)	Edge decign		AK-01 plus (25/25 mm)		
macro plus   14.7 (25/25 mm)   16.0 (25/40 mm)   10.5 (15/25 mm)   14.7 (25/25 mm)   14.7 (25/25 mm)   14.8 (15/40 mm)   16.0 (25/40 mm)   16.0 (25/40 mm)   10.1 (15/25 mm)   13.6 (25/25 mm)   13.6 (25/25 mm)   14.9 (25/40 mm)   14.9 (25/40 mm)   micro plus   17.3 (25/25 mm)	Eage design		SK-04 plus (15/40 mm)		
macro plus   16.0 (25/40 mm)   10.5 (15/25 mm)   14.7 (25/25 mm)   11.8 (15/40 mm)   16.0 (25/40 mm)   16.0 (25/40 mm)   10.1 (15/25 mm)   13.6 (25/25 mm)   13.6 (25/25 mm)   14.9 (25/40 mm)   14.9 (25/40 mm)   14.9 (25/40 mm)   17.3 (25/25 mm)			SK-04 plus (25/40 mm)		
16.0 (25/40 mm)   10.5 (15/25 mm)   14.7 (25/25 mm)   11.8 (15/40 mm)   16.0 (25/40 mm)   16.0 (25/40 mm)   16.1 (15/25 mm)   16.1 (15/25 mm)   16.2 (25/25 mm)   16.3 (25/25 mm)   16.4 (15/40 mm)   16.5 (25/40 mm)   16.5 (25/40 mm)   16.5 (25/40 mm)   16.5 (25/25 mm)   16.5 (25/2		macro plus	14.7 (25/25 mm)		
14.7 (25/25 mm)   11.8 (15/40 mm)   11.8 (15/40 mm)   16.0 (25/40 mm)   10.1 (15/25 mm)   13.6 (25/25 mm)   11.4 (15/40 mm)   14.9 (25/40 mm)   14.9 (25/40 mm)   17.3 (25/25 mm)   17.3 (25/2			16.0 (25/40 mm)		
Meight kg/m²   11.8 (15/40 mm)   16.0 (25/40 mm)   10.1 (15/25 mm)   13.6 (25/25 mm)   11.4 (15/40 mm)   14.9 (25/40 mm)   14.9 (25/40 mm)   17.3 (25/25 mm)		fine plus	10.5 (15/25 mm)		
11.8 (15/40 mm)   16.0 (25/40 mm)   10.1 (15/25 mm)   13.6 (25/25 mm)   14.9 (25/40 mm)   14.9 (25/40 mm)   17.3 (25/25 mm)   17.3 (25/2			14.7 (25/25 mm)		
superfine   10.1 (15/25 mm)   13.6 (25/25 mm)   11.4 (15/40 mm)   14.9 (25/40 mm)   17.3 (25/25 mm)			11.8 (15/40 mm)		
superfine     13.6 (25/25 mm)       plus     11.4 (15/40 mm)       14.9 (25/40 mm)       micro plus     17.3 (25/25 mm)	Weight kg/m <sup>2</sup>		16.0 (25/40 mm)		
plus 11.4 (15/40 mm) 14.9 (25/40 mm)  micro plus 17.3 (25/25 mm)			10.1 (15/25 mm)		
14.9 (25/40 mm)  micro plus 17.3 (25/25 mm)		superfine	13.6 (25/25 mm)		
micro plus 17.3 (25/25 mm)		plus	11.4 (15/40 mm)		
1116.6 p.36			14.9 (25/40 mm)		
plane plus 10.0 (07.40)		micro plus	17.3 (25/25 mm)		
<i>piario pius</i> 18.6 (25/40 mm)		plano plus	18.6 (25/40 mm)		

Reaction to fire according to EN13501-1: B-s1, d0 superfine plus and fine plus also available in A2 quality

ABZ General Building Approval: Z-23.15-1562

## Sound absorption values



HERADESIGN® fine plus

1  $\alpha_{\rm w}$  up to 0.85 NRC = up to 0.85

HERADESIGN® superfine plus

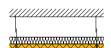
 $2 \alpha_{\rm w}$  up to 0.95 NRC = up to 0.95

HERADESIGN® micro plus


(3)  $\alpha_{\rm w}$  up to 0.35 NRC = up to 0.35

HERADESIGN® plano plus

4  $\alpha_{\rm w}$  up to 0.35 NRC = up to 0.40



suspended with acoustic lining





# We'll find the right acoustic solution for your well-being

Take advantage of the many applications of HERADESIGN® products and their outstanding mounting systems. Whether it's the HERADESIGN® ceiling or wall designs, or the standard or special installation systems with elaborate system accessories.





### Baffles - when ceilings are to remain visible

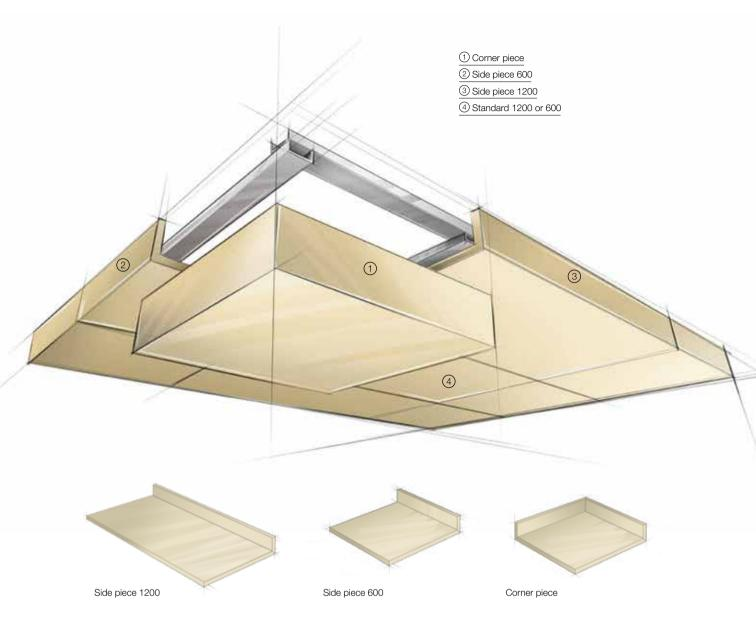
There are rooms that require acoustic solutions, but where the entire ceiling cannot be lined. This may be due to ceilings with concrete cores or because of technical installations running along the ceiling, or simply for architectural reasons. HERADESIGN® baffles are ideal for all these cases! Baffles are single 2 (HERADESIGN® Baffle basic) or 3-layer (HERADESIGN® Baffle aluDesign) acoustic units with wood wool acoustic cover layers on both sides. In contrast to the 2-layer model, the 3-layer baffle has an additional mineral wool core. The combination of wood wool and mineral wool yields outstanding absorption values in a wide frequency range. Thanks to their special shape, baffles create unique design options, which is why they are also very popular as design elements in schools or public buildings.

- specific acoustic solutions for areas where ceilings are to remain visible
- high sound absorption properties
- different sizes, surfaces and frame designs





### Systems

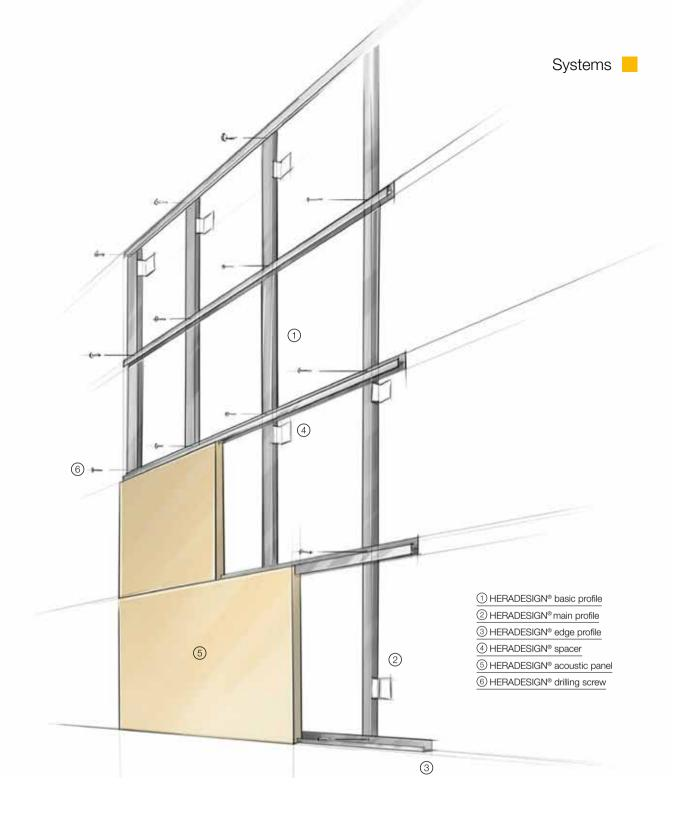


### Ceiling rafts

HERADESIGN® ceiling rafts have been designed especially for large rooms with individual communication islands. They provide individual optimisation of acoustics, which considerably improves speech intelligibility and concentration. However, ceiling rafts are more than simply acoustic solutions: the unique wood wool appearance of the surface texture also makes visually appealing and unusual design options possible.

HERADESIGN® ceiling rafts are also highly recommended as an additional sound absorption measure. Thanks to their fast installation, the acoustics and ambience in the room can be improved without the need to re-install or exchange the whole ceiling. Furthermore, ceiling rafts enable segmentation of areas in the same room without having to erect dividing walls or partitions. This saves cost and space.

- individual optimisation of acoustics
- design possibilities
- flexible application
- also available in kit form



## Holding profiles

It is not only the ceiling that makes a room perfect; you can give a room a special effect by mounting an acoustic wall solution. Take advantage of the many applications of  $HERADESIGN^{\oplus}$  products and their relative mounting systems.

- easy and quick installation thanks to coordinated system components
- for mounting on walls and ceilings
- high stability due to continuous main and edge profiles
- aluminium holding profiles for high-grade concealed systems



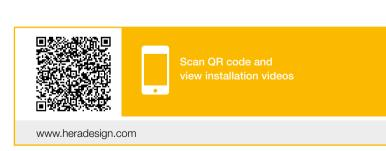
### Installation

The impressive appearance of a HERADESIGN® acoustic solution always depends on two factors: the acoustic panel itself and good workmanship. Knowing exactly what to do results in a quick, easy and clean installation of the panels to the building owner's satisfaction.



## Installation types

- Screw mounting onto wood laths
- Screw mounting onto CD sections
- Suspended ceiling with visible T-sections
- Suspended ceiling with concealed T-sections
- Wall mounting with HERADESIGN® holding profiles
- Glue mounting

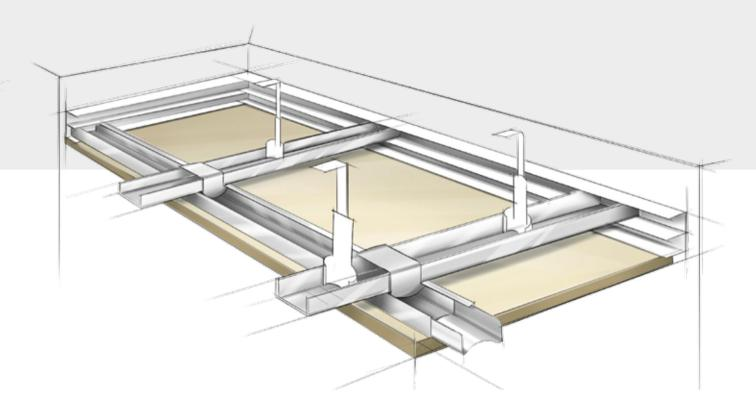






### Screw mounting onto CD sections

Design that is impact resistant with 25 and 35 mm thick panels



Technical notes (for both assembly types):

Impact resistant design for ceilings and walls according to DIN 18023/Part 3 or EN 13964, Annex D

- at least 3 screws per panel width and support
- max. distance of screws: <315 mm

Centre distance: cross joists/main profiles 600/625 mm

main joists/basic profiles 900 mm (vernier hanger)

Size of cross and main joists: >60 x 30 mm

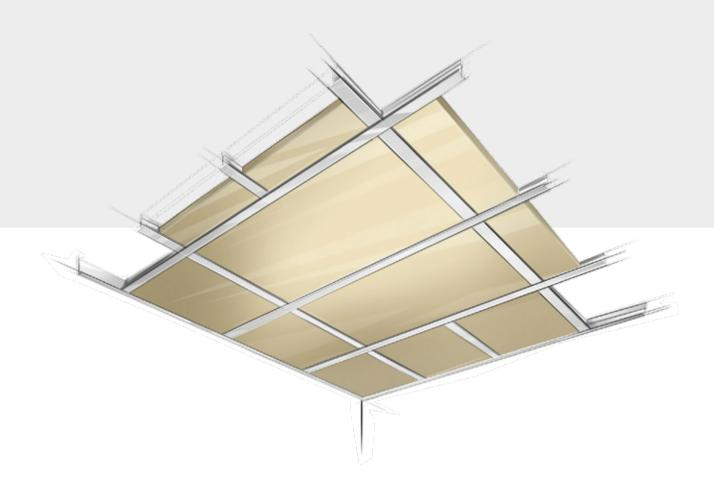
Size of profiles: 60/27/0.6 mm

Recommended panel thickness: 25 mm for ceilings, 35 mm for walls (except: Product Range A2)

HERADESIGN® plus products are available with AK-01 edge design.

Knauf AMF is not a system holder according to DIN-EN 13964.

## Suspended ceiling with visible T-sections



#### Technical notes:

15 mm thick products are only available as standard in the sizes 600/600 or 625/625 mm.

The panel dimensions are smaller than the grid dimensions.

The SK-04 edge design, thicknesses of 25 and 35 mm, is undercut on the back.

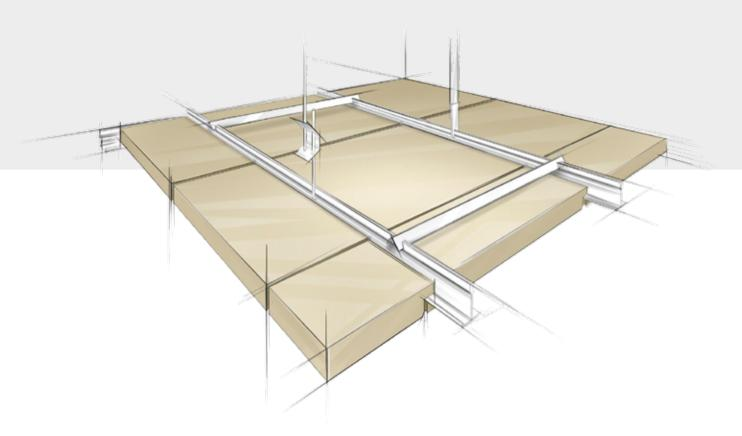
Different El 30 or F 30 constructions are possible and have been tested.

Take into consideration the minimum hanging heights (see HERADESIGN® Installation Guide).

HERADESIGN® plus-products are available with SK-04 edge design.

Knauf AMF is not a system holder according to DIN-EN 13964.

# Suspended ceiling with concealed T-sections



### Technical notes:

Spacers must be used for cross bracing of the system – max. distance 1200 mm.

Panel dimensions are only available for grid dimensions 600.

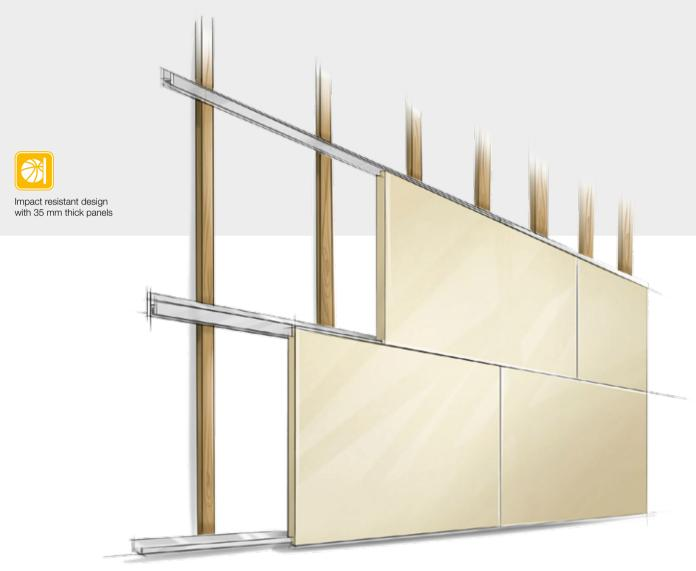
The VK-09 edge design is available in the thicknesses of 25 and 35 mm.

Special formats only on request - max. length 1800 mm.

The VK-10 and VK-10/5 edge designs are only available in the thickness of 35 mm.

## Wall mounting with HERADESIGN® holding profiles

High-grade grid mounting system with concealed sections



#### Technical notes:

Main and edge profiles are available in the lengths 3000 and 1500 mm.

Mounting on wood laths or as a high-grade grid mounting system with concealed aluminium sections possible.

Panel dimensions only available in the sizes 1200/600 and 600/600 mm.

The SY-02 edge design is available in the thicknesses of 25 and 35 mm.

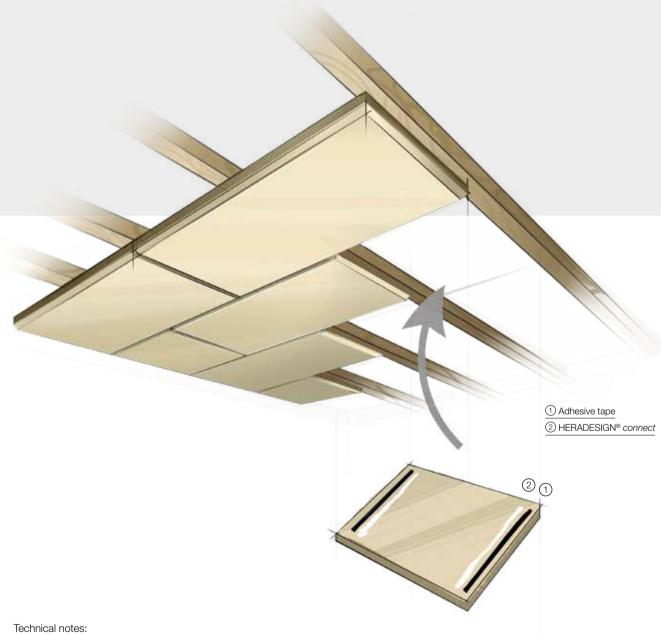
Not suitable for indoor swimming pools.

Follow the installation instructions!

Concealed mounting with HERADESIGN® holding profiles is also an alternative for ceiling applications.

# Glue mounting with HERADESIGN® connect

HERADESIGN® connect is a permanently flexible hybrid polymer glue suitable for fixing HERADESIGN® wood wool acoustic panels to flat concrete surfaces, wooden slats or CD sections.



HERADESIGN® connect is suitable for fixing HERADESIGN® acoustic panels to flat concrete surfaces, CD sections or wooden laths. Uneven areas of up to 2 mm depth per metre of length can be tolerated. The surface on which the glue is to be applied must be clean, dry, as well as free from grease and dust. The glue does not stick to waxed surfaces or surfaces that contain silicone.

### Processing information and installation instructions

HERADESIGN® acoustic panels are delivered to the building site carefully packed and quality tested. However, a high-quality ceiling or ceiling design also depends on exact processing and suitable working environment. Only careful work and high product quality standards ensure an excellent result.



#### Material and humidity

Due to the organic nature of wood as a component in HERADESIGN® panels, minor deviations in size cannot be ruled out. Particularly in strongly fluctuating humidity, the panels may shrink or swell to a small degree.

#### Production tolerances:

- For nominal sizes (length/width/thickness): ± 1 mm,
- For lengths over 1250 mm: length ± 2 mm; width/thickness ± 1 mm

Final shrinkage in a standard climate of 23 °C and 50 % rel. humidity:

Change of length: max. ±1 %Change of width: max. ±3 %

### Colour and texture

Due to the organic nature of the raw materials magnesite and wood, differences in colour and texture may occur. The direction of installation (ideal grain direction), marked by an arrow on the back of the panel, must be observed for square panels. Compared to standard products, A2 products have a more random surface texture. Acoustic panels with the fibre textures macro, superfine, fine, fine A2 and superfine A2 can also be painted many times without losing their outstanding sound absorption properties.



Extensive detailed information on system structures, certificates and assembly can be found at www.heradesign.com and in the HERADESIGN® Installation Guide.

#### Colour quality

Interior emulsion paint is used for colouring HERADESIGN® acoustic panels in standard white, while silicate paints based on potassium silicate with an organic binding agent additive are used for colouring HERADESIGN® acoustic panels in natural tones, pastel colours or solid colours. For applications with constant relative humidity between 80 % and 90 % the paint should be used with a BFA additive.

For sheltered outdoor applications, exterior paint must be used.

#### Storage and installation conditions

The installation of HERADESIGN® acoustic panels is part of dry work and interior decorating and may only be carried out under controlled humidity and temperature conditions. All dust-producing construction measures must be completed before starting installation. It must no longer be possible for moisture or rain water to penetrate. Furthermore, before starting installation work, a closed building envelope has to be ensured and all screed work and internal plastering must have been completed at least 14 days previously. Only install panels in rooms where the following conditions are assured:

- For heated or air-conditioned rooms: maximum relative humidity 75 %, temperature at least + 7°C.
- For unheated rooms: maximum relative humidity 85 %, temperature at least + 5 °C.
- Conditioning and acclimatisation: The panels need to be stored with the packaging removed for at least three days in the room where they are to be installed, and under the same climatic conditions as when the room will be in use (including where heating and air conditioning are used).

The maximum installation moisture of the HERADESIGN® acoustic panels must not exceed 15 % by weight.

#### Application limits

HERADESIGN® acoustic panels are suitable for applications up to a constant relative humidity of 90 %.







"We are designing with HERADESIGN® acoustic solutions, because good room acoustics have to be seen!"

Anton Mang / Wollmann & Mang, Munich, Germany

"I use HERADESIGN® acoustic panels in my projects all the time.

They have a special surface effect Combine ecology, sound absorption and design in a unique way."

Eberhard Lämmle, independent architect, Vaihingen, Germany

SOMAA. likes planning with HERADESIGN® products, because they can be used in a variety of innovative ways. "Our craftsmen like working with HERADESIGN® products, because the material is USEr-friendly and simple. Our building owners appreciate HERADESIGN®, because the product is both ecological and economical at the same time."

Hadi A. Tandawardaja, architect, SOMAA. - Society for Architecture and Design





# System edges

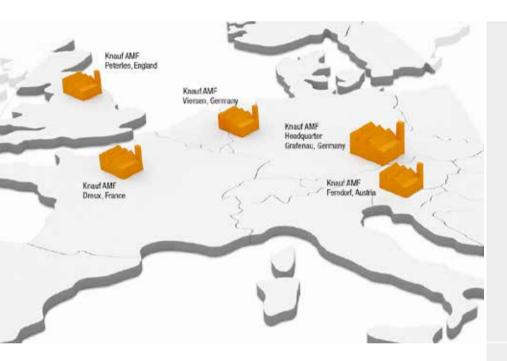
The HERADESIGN® acoustic panels can be supplied with different edge designs to correspond to the architectural concept and the planned installation type. This way, HERADESIGN® acoustic panels can be used for almost all common hanging systems and installation methods.

								(D)					, A2 ™	width 8)			
Abbreviation	Design	Description of the edge	G HERADESIGN® macro ™	-	HERADESIGN® fine	35	_	HERADESIGN® superfine	_	95 HERADESIGN® micro	G HERADESIGN® plano 71 91	HERADESIGN® fine A27	HERADESIGN® superfine A2	Recommended section width 8)	Comments	Grid dimensions <sup>20</sup>	E / W mm
Syste	m edges:	: screw mounting												'			
GK		straight edge on all sides												60	1)	600/600 1200/600	600/600 1200/600
AK-00		bevelled on long sides, 5 mm bevel, straight edge on the face side												60	3)	600/600 625/625 1200/600 1250/625	600/600 625/625 1200/600 1250/625
AK-01		edge bevelled on all sides, 5 mm bevel												60	3)	600/600 625/625 1200/600 1250/625	600/600 625/625 1200/600 1250/625
AK-02 /5		straight edge with shiplap on all sides, 5 mm joint width												60	3)	600/600 625/625 1200/600 1250/625	600/600 625/625 1200/600 1250/625
AK-02 /10	<u> </u>	straight edge with shiplap on all sides, 10 mm joint width												60	3)	600/600 625/625 1200/600 1250/625	600/600 625/625 1200/600 1250/625
AK-02 /20		straight edge with shiplap on all sides, 20 mm joint width												60	3)	600/600 625/625 1200/600 1250/625	600/600 625/625 1200/600 1250/625
AK-03	<u></u>	shiplap on all sides with bevelled edge, 5 mm bevel, 20 mm joint width												60	3)	600/600 625/625 1200/600 1250/625	600/600 625/625 1200/600 1250/625
VK-12		shiplap all round on alternating sides with bevelled edge, 5 mm bevel												60	3)	1190/590 1240/615	1200/600 1250/625
Syste	m edges:	: HERADESIGN® Exposed Grid System 2		38, i	nser	rtio											
								stalle	alioi	_							
SK-04		straight edge on all sides						Stalla	ation					24	2) 4) 6)	600/600 625/625 1200/600 1250/625	594/594 619/619 1194/594 1244/619
SK-04 SK-05		straight edge on all sides straight edge with shiplap on all sides						Stalle	ation					24	4)		
															4) 6) 2)	1200/600 1250/625 600/600 625/625	1194/594 1244/619 594/594 619/619
SK-05	m edges:	straight edge with shiplap on all sides shiplap on all sides with bevelled edge,	1 35											24	4) 6) 2) 4)	1200/600 1250/625 600/600 625/625 1200/600 1250/625 600/600 625/625	1194/594 1244/619 594/594 619/619 1194/594 1244/619 594/594 619/619
SK-05	m edges:	straight edge with shiplap on all sides shiplap on all sides with bevelled edge, 5 mm bevel												24	4) 6) 2) 4)	1200/600 1250/625 600/600 625/625 1200/600 1250/625 600/600 625/625	1194/594 1244/619 594/594 619/619 1194/594 1244/619 594/594 619/619
SK-05 SK-06 Syste	m edges:	straight edge with shiplap on all sides shiplap on all sides with bevelled edge, 5 mm bevel HERADESIGN® Concealed Grid System grooved and bevelled on all sides, 5 mm bevel	!											24	4) 6) 2) 4) 2) 4)	1200/600 1250/625 600/600 625/625 1200/600 1250/625 600/600 625/625 1200/600 1250/625	1194/594 1244/619 594/594 619/619 1194/594 1244/619 594/594 619/619 1194/594 1244/619 600/600
SK-05 SK-06 Syste	m edges:	straight edge with shiplap on all sides shiplap on all sides with bevelled edge, 5 mm bevel  HERADESIGN® Concealed Grid System grooved and bevelled on all sides, 5 mm bevel Note: The system can be disassembled grooved on long sides and bevelled on all sides, 5 mm bevel	!!											24 24 35	(4) (6) (2) (4) (2) (4) (3) (5) (2) (3) (3)	1200/600 1250/625 600/600 625/625 1200/600 1250/625 600/600 625/625 1200/600 1250/625 1200/600 1200/600 600/600	1194/594 1244/619 594/594 619/619 1194/594 1244/619 594/594 619/619 1194/594 1244/619 600/600 1200/600
SK-05 SK-06 Syste VK-09 VK-10 VK-10 /5		straight edge with shiplap on all sides shiplap on all sides with bevelled edge, 5 mm bevel  HERADESIGN® Concealed Grid System grooved and bevelled on all sides, 5 mm bevel Note: The system can be disassembled! grooved on long sides and bevelled on all sides, 5 mm bevel Note: The system can be disassembled! grooved on long sides and straight edge on all sides with 5 mm bevel all round	!!											24 24 35 35	3) 5) 2) 4) 2) 4) 2) 3) 5) 2) 3) 5)	600/600 1250/625 600/600 625/625 1200/600 1250/625 600/600 625/625 1200/600 1250/625 600/600 1200/600 1200/600 1200/600 600/600 600/600	1194/594 1244/619 594/594 619/619 1194/594 1244/619 594/594 619/619 1194/594 1244/619 600/600 1200/600 600/615 1200/615
SK-05 SK-06 Syste VK-09 VK-10 VK-10 /5		straight edge with shiplap on all sides shiplap on all sides with bevelled edge, 5 mm bevel  HERADESIGN® Concealed Grid System grooved and bevelled on all sides, 5 mm bevel Note: The system can be disassembled! grooved on long sides and bevelled on all sides, 5 mm bevel Note: The system can be disassembled! grooved on long sides and straight edge on all sides with 5 mm bevel all round Note: The system can be disassembled!	!!											24 24 35 35	3) 5) 2) 4) 2) 4) 2) 3) 5) 2) 3) 5)	600/600 1250/625 600/600 625/625 1200/600 1250/625 600/600 625/625 1200/600 1250/625 600/600 1200/600 1200/600 1200/600 600/600 600/600	1194/594 1244/619 594/594 619/619 1194/594 1244/619 594/594 619/619 1194/594 1244/619 600/600 1200/600 600/615 1200/615
SK-05 SK-06 Syste VK-09 VK-10 VK-10 /5 Syste		straight edge with shiplap on all sides shiplap on all sides with bevelled edge, 5 mm bevel HERADESIGN® Concealed Grid System grooved and bevelled on all sides, 5 mm bevel Note: The system can be disassembled! grooved on long sides and bevelled on all sides, 5 mm bevel Note: The system can be disassembled! grooved on long sides and straight edge on all sides with 5 mm bevel all round Note: The system can be disassembled! special installation (special sections) for HERADESIGN® holding profiles, grooved on long sides and bevelled	!!											24 24 35 35	(4) (6) (2) (4) (2) (4) (3) (5) (5) (2) (3) (5) (5)	1200/600 1250/625 600/600 625/625 1200/600 1250/625 600/600 625/625 1200/600 1250/625 1200/600 1200/600 1200/600 1200/600 1200/600 1200/600	1194/594 1244/619 594/594 619/619 1194/594 1244/619 594/594 619/619 1194/594 1244/619 600/600 1200/600 600/615 1200/615 1200/615 600/615 600/600 625/625

<sup>1)</sup> The straight edge is not an exposed edge: only produced at the request of the customer (max. panel width 600 mm).
2) The billing dimensions or the ordering dimensions are always the grid dimensions.
3) Installation pattern in cross joints requires careful installation, because four panel edges have to meet at one point.
4) The panel dimensions are smaller than the grid dimensions.
5) Special formats only on request. For lengths of over 1800 mm, please contact customer services.
6) Products of 15 mm thickness are only available in the sizes 600/600 or 625/625.
7) Panel width max. 600 mm.

<sup>7)</sup> Fairer wouth max. 600 min. 8) For screw mounting, the section width also applies to the wooden substructure. 9) For HERADESIGN® plano, the bevel at the AK-01, SK-06, VK-09, SY-02 edges is only 3 mm.

# PERFORMANCE CEILINGS More scope for innovation



### AMF THERMATEX' AMF VENTATEG' Heradesign.

With its strong brands, THERMATEX®, HERADESIGN® and VENTATEC®, the ceiling specialist Knauf AMF offers a sophisticated product range, as well as an excellent worldwide distribution and consultancy service for architects, trade specialists, building owners and builders' merchants. With us you're always one ceiling solution ahead!

No responsibility is taken for the correctness of the information provided. Subject to change.

05/2014

#### HERADESIGN® – a brand of Knauf AMF Deckensysteme GmbH 9702 Ferndorf 29

Austria

Tel.: +43 4245 2001-0 Fax: +43 4245 2001-3499

office@heradesign.com www.heradesign.com

### Knauf AMF GmbH & Co. KG

Elsenthal 15, 94481 Grafenau Germany

Tel.: +49 8552 422-0 Fax: +49 8552 422-30

info@knaufamf.de www.amf-grafenau.de

### Knauf AMF GmbH & Co. KG

Metallstraße 1, 41751 Viersen Germany

Tel.: +49 2162 957-0 info-de@knaufamf.eu

#### Knauf AMF Plafonds et Systémes

9, rue des Livraindières, 28100 Dreux

France

Tel.: +33 2373850 6573 info@knaufamf.fr

#### Knauf AMF Ceilings Ltd

1 Swan Road, Peterlee, Co. Durham

England

Tel.: +44 191 5188600 sales@amfceilings.co.uk