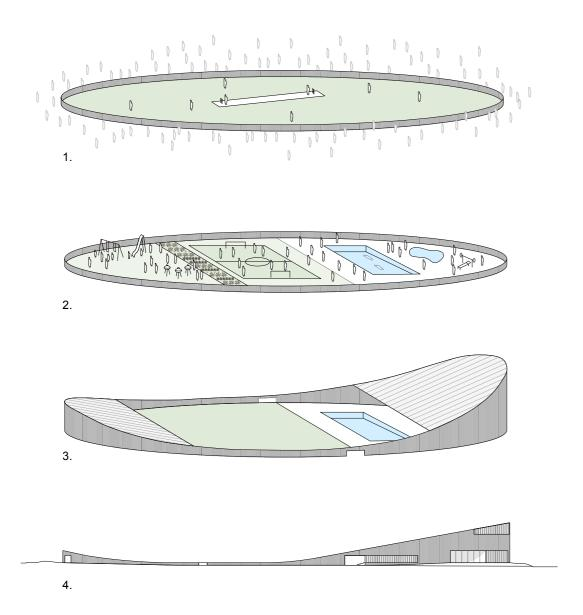
109a

A joyful rounded form contrasts to the grid of the Green Square context, signalling a place of play, recreation and activity.



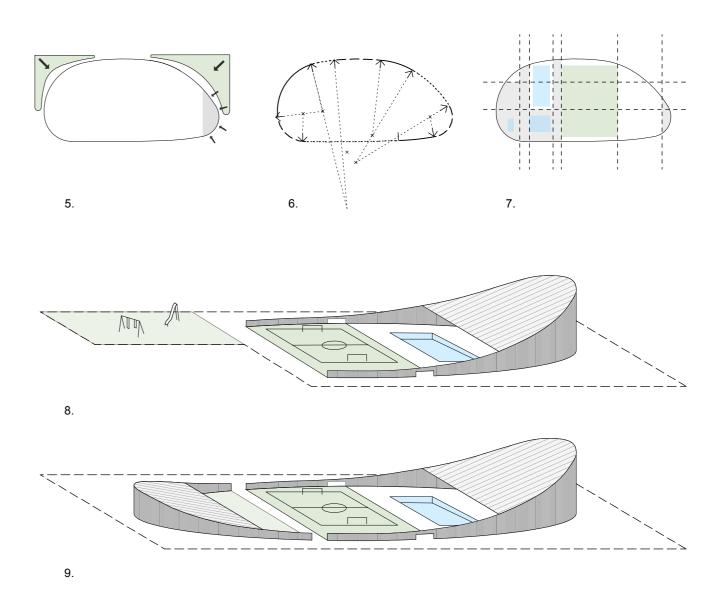
Concept

The rounded form is defined by a fence that is inclusive of all members of the community. Fences around sports fields often separate spectator from participant; spectator on the outside, participant on the inside (1). In this proposal, everyone is inside the fence and all are participants; spectator, swimmer, community gardener, child, professional athlete (2).

The fence forms a smooth rounded shape, nestled among garden mounds with indigenous meadow planting and a light tree canopy to the perimeter. In contrast, the landscape elements within the fence; lawn, field, vegetable garden and community orchard; are highly structured. The fence rises at each end (3), to create the aquatic centre volume to the west and a covered play area to the east. This creates a long, shallow dipping form, rising from 1m high to 16m; intimate in some parts, expansive in others (4).

Parts of the fence are opened as screens to allow filtered views to and from the pools. All spaces of the aquatic centre enjoy views across the playing fields, surrounded by the sweeping form of the fence.

The scheme has a presence that is both local and ambitious; a humble picket fence is transformed into a dynamic building form. This is a strategy of economy; the fence is a low cost element and necessary to contain the sports field, pool and children's play area. This element is extended, becoming the defining, inclusive gesture of the proposal.




Realisation

The curved geometry is not a uniform oval shape, but manipulated in response to site conditions. Large curves to the north-east and north-west corners create generous gardens. A tighter curve in the south-east corner creates intimacy in the playground area (5).

The curved geometry of the plan is composed of a series of regular arcs (6) which therefore yield consistent construction details. The forms within this curved boundary are all rectilinear, further simplifying construction (7). The roof is a single pitch skillion form in section.

The proposal can be staged, with the aquatic centre and field being constructed as a large arcing form initially (8), and the remaining western part of the scheme being realized in future to complete the form (9). The scheme has a quality of completeness at all stages.

The field is located partially over the easement, providing close proximity between the spectator seating and the field. This also provides enlarged green space at the eastern end of the site that can serve as a landscape buffer to the adjacent site prior to stage 2 works. The field can be shifted eastward if required. The fences that extend across the easement can be constructed with simple bolted connections to enable ease of relocation if necessary.



Aerial view from north-east

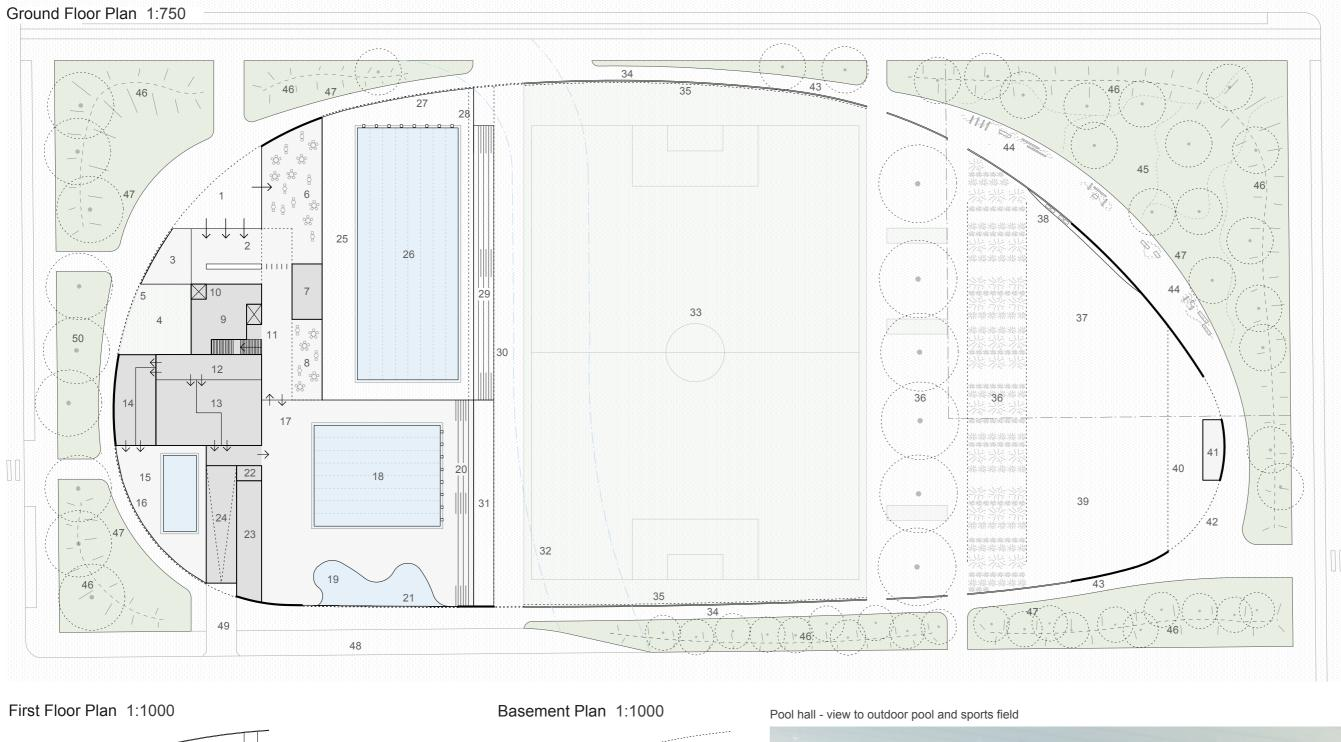
View of aquatic centre from Joynton Avenue - a rounded form contrasting with the surrounds



- Entry point / cross site link
 Pergola roof over play area
 Covered play area / amenities
 Playground
- 5. Public lawn
- 6. BBQ wall
- 7. Community garden / orchard
 8. Landscape mounds to corners of site
 9. Picnic grove
 10. Outdoor fitness

- 11. Running / walking circuit to perimeter
- 12. Sports field
- 13. Mesh screen to ends of sports field
- 14. Field amenities
- 15. View from pool hall to sports field16. Shaded spectator seating with view to field17. Outdoor pool
- 18. View from cafe to pool, field and street
- 19. Filtered view from street to outdoor pool 20. View from upper level gym across pool
- 21. Roof rises to 16m high at western end

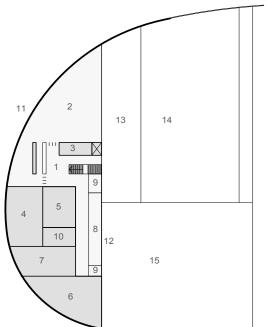
109c



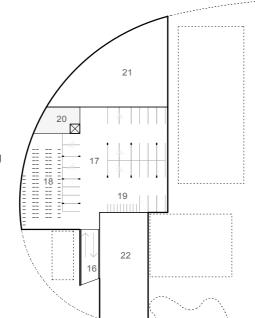
1. Covered forecourt

2. Entry


- 3. Creche / shared space
- 4. Outdoor play area
- 5. Screen wall
- 6. Cafe dry lounge
- 7. Cafe kitchen / service
- 8. Cafe wet Lounge 9. Back of house
- 10. Basement lift
- 11. First floor stairs and lift
- 12. Lockers
- 13. Wet change rooms
- 14. Hydrotherapy support rooms
- 15. Hydrotherapy pool area
- 16. Glazing with screen
- 17. Pool hall
- 18. Indoor pool
- 19. Play pool
- 20. Spectator seating
- 21. Glazing with screen
- 22. Operations office
- 23. Pool store
- 24. Basement ramp
- 25. Outdoor terrace / seating
- 26. Outdoor pool
- 27. Screen wall
- 28. Glass fence pool enclosure
- 29. Field spectator seating
- 30. Awning over
- 31. Park amenities under
- 32. Drainage easement
- 33. Multi purpose playing field
- 34. Park fence
- 35. Field end netting
- 36. Community garden / orchard
- 37. Public lawn
- 38. BBQ wall
- 39. Playground
- 40. Playground shade structure
- 41. Playground amenities
- 42. Playground entrys
- 43. Circuit path
- 44. Outdoor fitness
- 45. Picnic grove
- 46. Landscape mounds
- 47. Drainage swales to path
- 48. Public drop off
- 49. Basement driveway 50. Fig tree promenade



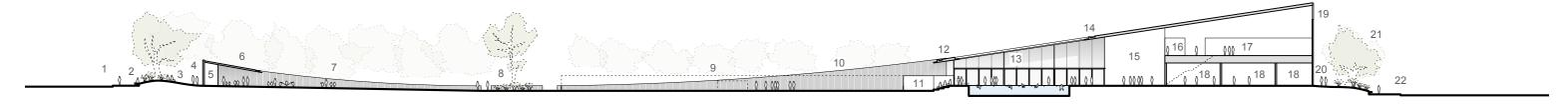
- 1. Fitness centre foyer
- 2. Gym
- 3. Consultation rooms / offices
- 4. Dry change rooms5. Spin room
- 6. Group fitness studio 1
- 7. Group fitness studio 2 8. Administration offices
- 9. Meeting rooms
- 10. Administration amenities
- 11. High windows with screening
- 12. Glazing to view pools
- 13. Open to cafe below
- 14. Outdoor pool below
- 15. Open to pool hall below
- 16. Driveway ramp
- 17. Parking area
- 18. Bicycle parking
- 19. Motorcycle parking
- 20. Basement foyer
- 21. General / tri-gen plant
- 22. Pool plant







View from north - looking through to outdoor pool



Section 1:750

- George Julius Avenue
 Seat to pathway
 Landscape mounds to edge of park
 Circuit path
 Playground amenities
 Playground shade structure
 Playground
 Community garden / orchard
 Multipurpose playing field
 Fence rises to contain field
 Opening to linking streets

- 12. Covered spectator seating
 13. Outdoor pool
 14. Fine eave and box gutter
 15. Cafe and pool hall
 16. Administration offices overlooking pools
 17. Health and fitness centre foyer
 18. Change rooms
 19. High glazing with screen
 20. Circuit path
 21. Fig tree promenade
 22. Joynton Avenue