



DECORLUX®

ACOUSTIC PANELS

SOUND PROFILE NRC 0.6 -0.75

| CONTENTS | |
|---------------------------|----|
| DecorLux in Use | 02 |
| Profile Options | 06 |
| Finishes | 08 |
| Substrates | 08 |
| Recommended Fixing Method | 09 |
| Compliance | 10 |
| Build Your Specification | 11 |

DecorLux® acoustic ceiling systems synchronise sound and space using human centred design. Their robust perforated fibre cement construction delivers exceptional acoustic performance with a sleek, modern aesthetic.


Using DecorLux® with Decor's integrated acoustic backing system will further magnify your acoustic rating. Available in a range of joining options, this ingenious acoustic design integrates effortlessly with even the most ambitious architectural plan.



FITZPATRICK & PARTNERS OFFICE FITZPATRICK & PARTNERS




AURECON OFFICE HAMES SHARLEY NT



© DECOR SYSTEMS 2023

CHRISTCHURCH GRAMMAR SCHOOL WITH ARCHITECTURE STUDIO



ANZAC PARK PUBLIC SCHOOL WILLIAM PHELPS GOVERNMENT ARCHITECTS OFFICE

PG.5

DECORLUX® OPTIONS

01-PROFILE





























02 - FINISHES


DecorLux® is available Raw, Undercoated or with our SmartLook range. Please visit the finishes section on our website for the most up to date collection.

View Finishes Online

03 - SUBSTRATES



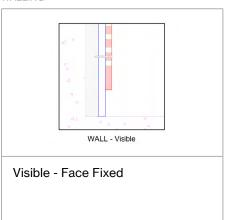
6mm Fibre Cement




9mm Fibre Cement

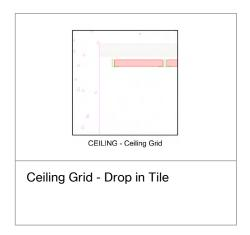
04 - RECOMMENDED FIXING METHOD

WALLING



CEILING






View the installation guidelines for each fixing system on online: decorsystems.com.au

05 - COMPLIANCE











View Certificates Online

*Environmental accreditations may vary depending on the exact specification.

DECORLUX® BUILD YOUR SPECIFICATION

Complete the table and use the details in your project specification.

| PRODUCT | DECORLUX | SUPPLIER | DECOR SYSTEMS - PH: 1800 835 035 | |
|--------------------|---|------------------|----------------------------------|--|
| PROFILE | (CHOOSE A PROFILE FROM THE LIST ABOVE) | | | |
| FINISH | (CHOOSE A FINISH FROM THE LIST ABOVE) | | | |
| FINISH VARIATION | (E.G. SMARTLOOK COLOUR) | | | |
| SUBSTRATE | 6MM FIBRE CEMENT | 9MM FIBRE CEMENT | | |
| FIXING METHOD | (CHOOSE A FIXING METHOD FROM THE LIST ABOVE) | | | |
| DECORINSUL | YES | NO | | |
| FIRE CERTIFICATION | DECORLUX® COMES WITH A GROUP 1 FIRE RATING AND IS DEEMED NON-COMBUSTIBLE. | | | |
| NOTES | | | | |
| | (ANY EXTRA INFORMATION YOU WOULD LIKE TO ADD?) | | | |

This product requires an air gap and DecorInsul behind the panels for the best acoustic performance. Consult the acoustic test results, and opinion of project acoustic engineer for more details. If not available due to site constraints or budget, a 50mm gap with DecorInsul works in most cases.

Close collaboration between Decor Systems, the project architect and the client has taken place to develop this specification. DecorLux® cannot be substituted unless agreed by Architect and Acoustic Engineer.

Panels should be allowed to acclimatise on site for at least five days before installation. Decor Systems certificate # (Contact your Decor Systems project consultant for your individual project number) to be supplied upon completion.

Panel installation to be as per manufacturer's instructions and AS/NZS 2785. - Installation to be done by an approved ceiling and partition contractor.

Product guarantee to be 99 years as per Decor Systems guarantee. Please contact Decor Systems for your project specific completion number.



DECORSYSTEMS.COM.AU

GET IN TOUCH

