

CEWOOD INSTALLATION GUIDELINES

CONTENTS

PRE INSTALLATION	<u>3</u>
LAY ON	
3D	<u>5</u>
2D	<u> </u>
FACE FIX	
3D	7
2D	<u> </u>
GET IN TOUCH	<u>9</u>

PRE INSTALLATION

ACCLIMATISATION

Panels need to acclimatise to the environment before installation. Please contact your local Decor Systems representative for more information.

NATURAL VARIATION

Cewood is made from natural wood. Wood, being a natural material, can vary in colour and tone.

At Decor Systems, we celebrate this. We think the natural variation is what makes it beautiful.

When Cewood is installed, this variation may be present as displayed below.

VISUAL EFFECT OF HIGHER DENSITY EDGES OF CEWOOD PANELS

All Cewood panels are produced with increased density on the two long side edges. This ensures the safer fastening of the material with screws. When installed, faint lines can appear between panels due to the increased density of the edges. Mostly, this won't be noticeable, but in brightly lit spaces can appear.

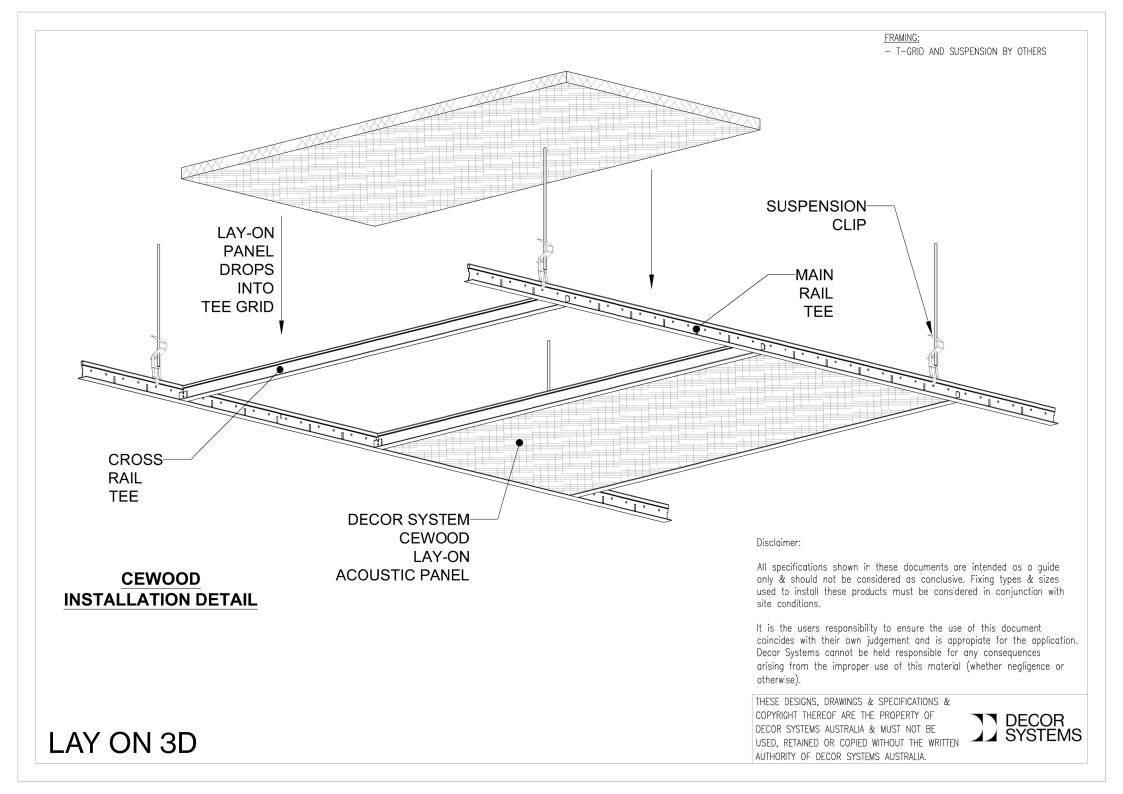
DECOR SYSTEMS CARE & MAINTENANCE

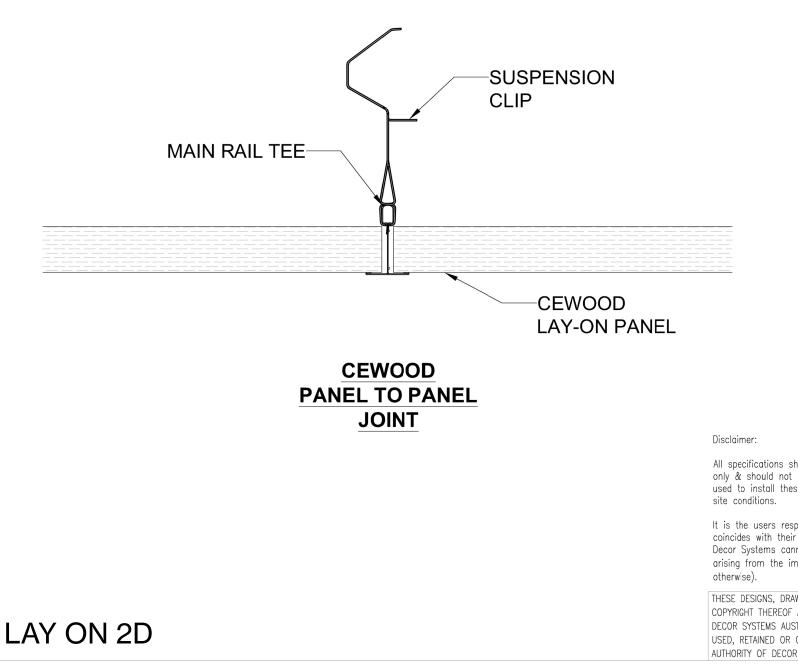
GENERAL REGULAR CLEANING

Cewood panels should be surface cleaned annually with a vacuum cleaner with a brash nozzle. If additional cleaning is needed, use a damp cloth.

MECHANICAL DAMAGE

Should the panels be physically scored, chipped or scraped in any way please consult Decor Systems for the best method of repair/replacement.



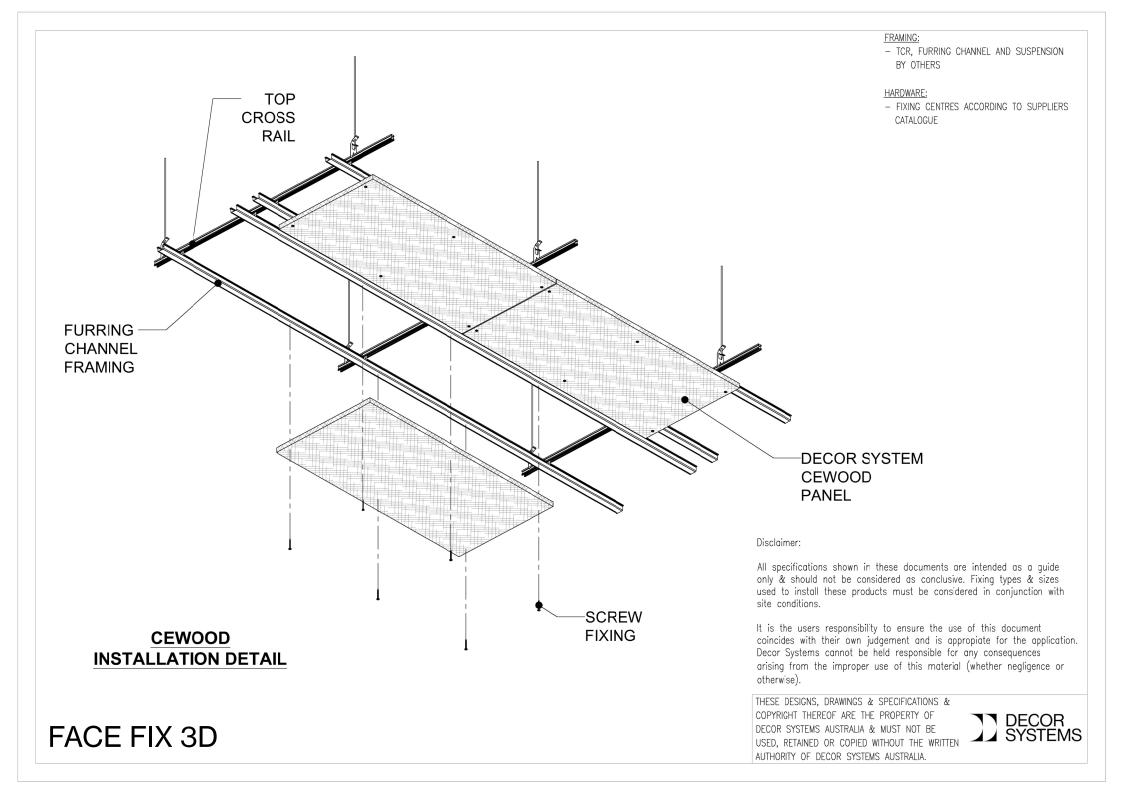


All specifications shown in these documents are intended as a guide only & should not be considered as conclusive. Fixing types & sizes used to install these products must be considered in conjunction with site conditions.

It is the users responsibility to ensure the use of this document coincides with their own judgement and is appropiate for the application. Decor Systems cannot be held responsible for any consequences arising from the improper use of this material (whether negligence or otherwise).

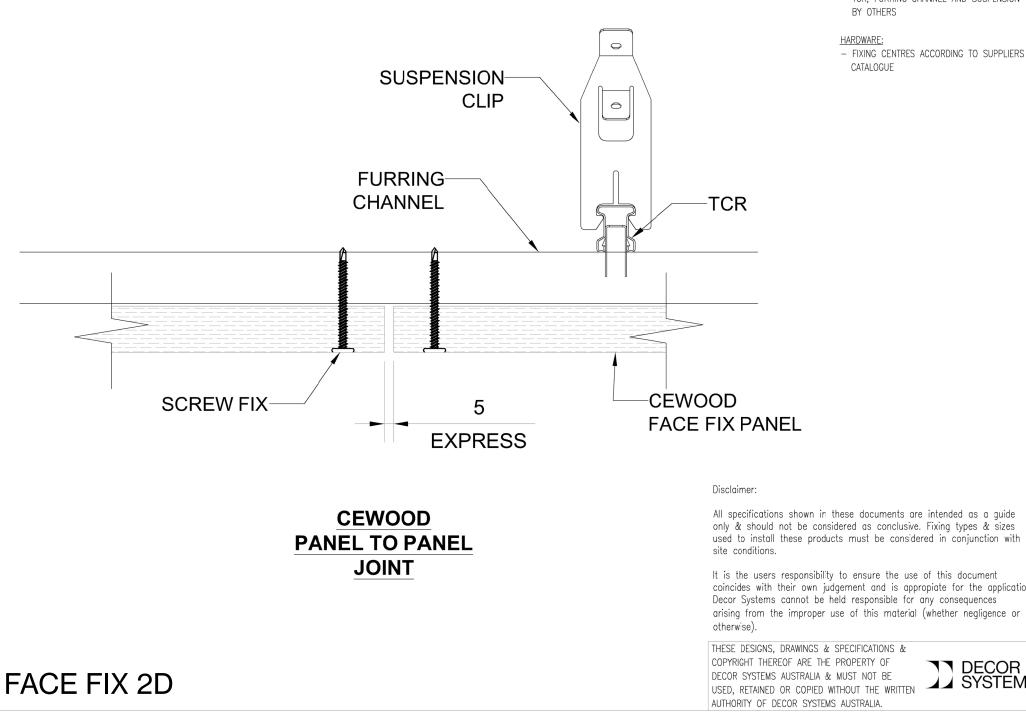
THESE DESIGNS, DRAWINGS & SPECIFICATIONS & COPYRIGHT THEREOF ARE THE PROPERTY OF DECOR SYSTEMS AUSTRALIA & MUST NOT BE USED, RETAINED OR COPIED WITHOUT THE WRITTEN AUTHORITY OF DECOR SYSTEMS AUSTRALIA.





FRAMING:

- TCR, FURRING CHANNEL AND SUSPENSION BY OTHERS



All specifications shown in these documents are intended as a guide only & should not be considered as conclusive. Fixing types & sizes used to install these products must be considered in conjunction with

It is the users responsibility to ensure the use of this document coincides with their own judgement and is appropriate for the application. Decor Systems cannot be held responsible for any consequences arising from the improper use of this material (whether negligence or

THESE DESIGNS, DRAWINGS & SPECIFICATIONS & COPYRIGHT THEREOF ARE THE PROPERTY OF DECOR SYSTEMS AUSTRALIA & MUST NOT BE USED, RETAINED OR COPIED WITHOUT THE WRITTEN



GET IN TOUCH

CONTACT 1800 835 035 letstalk@decorsystems.com.au

DECORSYSTEMS.COM.AU

